





Company profile

Safe Bulkers, Inc. is a global shipping company providing worldwide seaborne transportation solutions in the dry bulk sector. We are listed on the New York Stock Exchange and trade under the symbol "SB". We or our managers have offices in Greece, Cyprus, Monaco and Switzerland.

Our vessels transport major bulks, which include iron ore, coal and grain and minor bulks, which include bauxite, fertilizers and steel products. We cooperate with key market players, shipyards, charterers, financial institutions and others to advance our business and create value for our shareholders. Being a successor to a business that first invested in shipping in 1958, we hold true to that legacy with uninterrupted presence since then, throughout several shipping cycles.

We operate in highly competitive markets that are based primarily on supply and demand. We believe we differentiate ourselves from our competition by providing modern vessels with advanced designs and technological specifications. The majority of our fleet has been built in Japanese shipyards for our Company's account, which we believe provides us with an advantage in attracting large, well-established customers, including Japanese customers.

We intend to employ our vessels on both period time charters and spot time charters, according to our assessment of market conditions, with some of the world's largest consumers of marine drybulk transportation services. The vessels we deploy on period time charters provide us with relatively stable cash flow and high utilization rates, while the vessels we deploy in the spot market allow us to maintain our flexibility in all charter market conditions.

Our fleet consists of dry bulk vessels of four sizes, namely Capesize vessels with carrying capacity of about 180,000 dwt; Post Panamax vessels with carrying capacities of between 85,000 dwt and 100,000 dwt; Kamsarmax vessels with carrying capacities of between 80,000 dwt and 84,000 dwt; and Panamax vessels with carrying capacities of between 75,000 and 78,000 dwt.

As of March 18, 2022, we had a fleet of 40 vessels, with an average age of 10.4 years and an aggregate capacity of 3.9 million deadweight ton ("dwt") expressed in metric tons, referring to the maximum weight of cargo and supplies that a vessel can carry. In addition, our orderbook consisted of nine EEDI Phase 3, NOX Tier III, Japanese dry-bulk newbuilds, of which six were Kamsarmax class vessels and three were Post-Panamax class vessels, scheduled to be delivered two in 2022, five in 2023 and two in 2024. As part of our fleet renewal plan, during 2021 we sold seven of our older or Chinese built less efficient vessels with total deadweight of 0.55 million tones and of 14.3 years average age and acquired five second-hand vessels with total deadweight of 0.61 million tones and of 8.8 years average age.

Historically, we have invested mainly in newbuild vessels, with advanced technological specifications, aiming to renew and expand our fleet. At present, the Company is pursuing a fleet renewal strategy selling selectively certain vessels including its older vessels acquiring second hand vessels of younger age and ordering newbuild vessels designed to meet more stringent future environmental regulations related to Green House Gas ("GHG") emissions (GHG - EEDI Phase 3) and nitrogen oxides ("NOx") emissions (NOx-Tier III).

By complying with future environmental regulations, by upgrading our existing fleet in relation to energy efficiency, Sulphur Oxides ("SOx") emissions and ballast water treatment systems, by gradually renewing our fleet replacing selectively older vessels and ordering newbuilds at the edge of the technology, we believe that Company's fleet will be maintained in the forefront of environmental efficiency and operating excellence creating sustained operational and financial advantages in the changing landscape of new environmental regulations.

In March 2022, we declared a cash dividend of \$0.05 per share of common stock which was paid on March 28, 2022 to shareholders of record on March 21, 2022. The declaration and payment of dividends, if any, will always be subject to the discretion of the Board of Directors of the Company. There is no guarantee that the Company's Board of Directors will determine to issue cash dividends in the future. The timing and amount of any dividends declared will depend on, among other things: (i) the Company's earnings, fleet employment profile, financial condition and cash requirements and available sources of liquidity; (ii) decisions in relation to the Company's growth, fleet renewal and leverage strategies; (iii) provisions of Marshall Islands and Liberian law governing the payment of dividends; (iv) restrictive covenants in the Company's existing and future debt instruments; and (v) global economic and financial conditions. In addition, cash dividends on our Common Stock are subject to the priority of dividends on our Preferred Shares.

Chairman's letter

Polys Hajioannou is our Chief Executive Officer and has been Chairman of our board of directors since 2008.

)2



Fellow Shareholders,

During 2021, the post-Covid global recovery has supported a strong charter market for dry-bulk commodities. Safe Bulkers has had a good year. Our revenues reached \$329 million, achieving an EPS of \$1.44.

In this context we had specified certain strategic targets, including deleveraging and fleet renewal while maintaining a strong liquidity position.

We were able to deleverage our balance sheet reducing our debt during 2021, by \$256 million, from \$611.7 million to \$355.7 million.

We focussed on fleet renewal with the most advanced existing designs. We placed orders for 9 Japanese IMO GHG -EEDI Phase 3, NOx-Tier III, dry-bulk newbuilds, ahead of the competition and at attractive prices compared to present, with deliveries from May 2022 until the first quarter of 2024. Having sold during the last year 7 vessels, we partially replaced them with younger tonnage to support our revenues.

At the same time, we maintained a strong balance sheet with liquidity and capital resources of \$296 million as of year-end 2021.

Our actions permitted us to reinstate our dividend policy rewarding our shareholders.

We started 2022 from substantially better position, continuing to strengthen our liquidity with the issuance of a \in 100 million bond listed in Athens Stock Exchange. The excess liquidity will permit us to further renew our fleet and partially redeem our preferred shares which is the most expensive part of our capital structure.

Our overall objectives remain to maintain a strong balance sheet, with liquidity and capital resources that can be used opportunistically, renewing our fleet and competing at the edge of environmental technologies aiming to create value for our shareholders.

We would like to thank all of you for your continued support and interest in our company and proudly present the 2021 Annual Report, which provides detailed information about our business and financial performance.

Polys V. Hajioannou Chief Executive Officer and Chairman of the Board \mathbf{c}





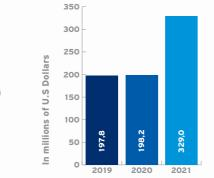


M/V Stelios Y, Japanese Capesize, DWT 181,400, 2012 built M/V Venus Harmony, Japanese Post-Panamax, DWT 95,700, 2013 built

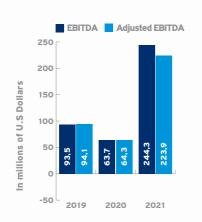


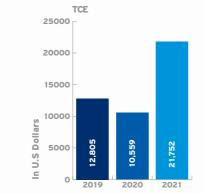
M/V Vassos, DWT 82,000, 2022 built. Japanese Kamsarmax vessel during seatrials. Delivery date in May 2022.

Financial)4 highlights(*)

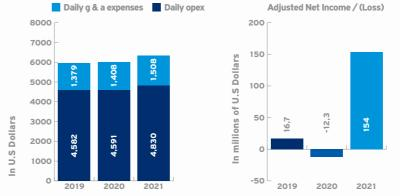


Net Revenues











Safebulkers



21



Time charter equivalent rate, or TCE rate, represents charter revenues less commissions and voyage expenses divided by the number of available days.

EBITDA represents Net income plus net interest expense, tax, depreciation and amortization. Adjusted EBITDA represents EBITDA before gain/(loss) on derivatives, early redelivery cost/(gain), other operating cost, gain on sale of assets and gain/(loss) on foreign

Earnings/(loss) per share ("EPS") and Adjusted Earnings/(loss) per share ("Adjusted EPS") represent Net income/(loss) and Adjusted Net income/(loss) less preferred dividend and mezzanine equity measurement divided by the weighted average number of shares respectively.

EBITDA, Adjusted EBITDA, Adjusted Net Income/ (loss), Adjusted Net income/(loss) available to common shareholders, Earnings/(loss) per share and Adjusted Earnings/(loss) per share are not recognized measurements under US GAAP.

05

20

Fleet profile

Vessel Name	Dwt	Year Built*	Country of Construction
	CURREN	T FLEET	
Panamax			
Katerina	76,000	2004	Japan
Maritsa	76,000	2005	Japan
Paraskevi 2	75,000	2011	Japan
Efrossini	75,000	2012	Japan
Zoe	75,000	2013	Japan
Koulitsa 2	78,100	2013	Japan
Kypros Land	77,100	2014	Japan
Kypros Sea	77,100	2014	Japan
Kypros Bravery	78,000	2015	Japan
Kypros Sky	77,100	2015	Japan
Kypros Loyalty	78,000	2015	Japan
Kypros Spirit	78,000	2016	Japan
Kamsarmax			
Pedhoulas Merchant	82,300	2006	Japan
Pedhoulas Trader	82,300	2006	Japan
Pedhoulas Leader	82,300	2007	Japan
Pedhoulas Commander	83,700	2008	Japan
Pedhoulas Cherry	82,000	2015	China
Pedhoulas Rose	82,000	2017	China
Pedhoulas Cedrus	81,800	2018	Japan
Post-Panamax			
Marina	87,000	2006	Japan
Xenia	87,000	2006	Japan
Sophia	87,000	2007	Japan
Eleni	87,000	2008	Japan
Martine	87,000	2009	Japan
Andreas K	92,000	2009	South Korea
Panayiota K	92,000	2010	South Korea
Agios Spyridonas	92,000	2010	South Korea
Venus Heritage	95,800	2010	Japan

Vessel Name	Dwt	Year Built*	Country of Construction
Venus History	95,800	2011	Japan
Venus Horizon	95,800	2012	Japan
Venus Harmony	95,700	2013	Japan
Troodos Sun	85,000	2016	Japan
Troodos Air	85,000	2016	Japan
Troodos Oak	85,000	2020	Japan
Capesize			
Mount Troodos	181,400	2009	Japan
Kanaris	178,100	2010	China
Pelopidas	176,000	2011	China
Stelios Y	181,400	2012	Japan
Maria	181,300	2014	Japan
Lake Despina	181,400	2014	Japan
	NE	W BUILDS	
Kamsarmax			
Vassos*	82,000	Q2 2022	Japan
TBN Hull 11064*	82,000	Q4 2023	Japan
TBN Hull 11081*	82,000	Q4 2023	Japan
TBN Hull 1392*	82,000	Q4 2023	Japan
TBN Hull 11065*	82,000	Q1 2024	Japan
TBN Hull 11067*	82,000	Q1 2024	Japan
Post-Panamax			
TBN Hull 11013*	87,000	Q3 2022	Japan
TBN Hull 11042*	87,000	Q1 2023	Japan
TBN Hull 11043*	87,000	Q2 2023	Japan
Subtotal	753,000		
TOTAL	4,678,500		

* For existing vessels, the year represents the year built. For newbuilds, the dates shown reflect the expected delivery dates. ** To be Named.

06

07

21

United states Securities and exchange commission Washington, D.C. 20549



Not Applicable (Translation of Registrant's name into English)

Republic of the Marshall Islands

(Jurisdiction of incorporation or organization)

Safe Bulkers, Inc. Apt. D11 . Les Acanthes 6. Avenue des Citronniers MC98000 Monaco Dr. Loukas Barmparis President Telephone: +357 25 887 200 Facsimile: +30 2 111 878 500

(Address of principal executive office) Telephone: +30 2 111 888 400

(Name, Address, Telephone Number and Facsimile Number of Company contact person)

Securities registered or to be registered pursuant to Section 12(b) of the Act:

Title of Each Class	Trading Symbol(s)	Name of Each Exchange on Which Registered
Common Stock, \$0.001 par value per share	SB	New York Stock Exchange
Preferred stock purchase rights	N/A	New York Stock Exchange
8.00% Series C Cumulative Redeemable Perpetual Preferred Shares, par value \$0.01 per share, liquidation preference \$25.00 per share	SB.PR.C	New York Stock Exchange
8.00% Series D Cumulative Redeemable Perpetual Preferred Shares, par value \$0.01 per share, liquidation preference \$25.00 per share	SB.PR.D	New York Stock Exchange

Securities registered pursuant to Section 12(g) of the Act: None Securities for which there is a reporting obligation pursuant to Section 15(d) of the Act: None

Indicate the number of outstanding shares of each of the issuer's classes of capital or common stock as of the close of the period covered by the annual report. As of December 31, 2021, there were 121,640,839 shares of the registrant's common stock, 2,297,504 shares of 8.00% Series C Cumulative Redeemable Perpetual Preferred Shares, \$0.01 par value per share, liquidation preference \$25.00 per share, and 3,195,050 shares of 8.00% Series D Cumulative Redeemable Perpetual Preferred Shares, \$0.01 par value per share, liquidation preference \$25.00 per share, outstanding.

If this report is an annual or transition report, indicate by check mark if the registrant is not required to file reports pursuant to Section 13 or 15(d) of the Securities Exchange Act of 1934. Yes 🗌 No 🗵

Indicate by check mark whether the registrant (1) has filed all reports required to be filed by Section 13 or 15(d) of the Securities Exchange Act of 1934 during the preceding 12 months (or for such shorter period that the registrant was required to file such reports), and (2) has been subject to such filing requirements for the past 90 days. Yes 🛛 No 🗌

Indicate by check mark whether the registrant has submitted electronically every Interactive Data File required to be submitted and posted pursuant to Rule 405 of Regulation S-T (§232.405 of this chapter) during the preceding 12 months (or for such shorter period that the registrant was required to submit and post such files). Yes 🛛 No 🗌

Indicate by check mark whether the registrant is a large accelerated filer, an accelerated filer, a non-accelerated filer, or an "emerging growth company" in Rule 12b-2 of the Exchange Act. (Check one): Large accelerated filer 🗌 Accelerated filer 🗌 Non-accelerated filer 🗵 Emerging growth company 🗌

If an emerging growth company that prepares its financial statements in accordance with U.S. GAAP, indicate by check mark if the registrant has elected not to use the extended transition period for complying with any new or revised financial accounting standards + provided pursuant to Section 13(a) of the Exchange Act. + The term "new or revised financial accounting standard" refers to any update issued by the Financial Accounting Standards Board to its Accounting Standards

Codification after April 5, 2012.

Indicate by check mark whether the registrant has filed a report on and attestation to its management's assessment of the effectiveness of its internal control over financial reporting under Section 404(b) of the Sarbanes-Oxley Act (15 U.S.C. 7262(b)) by the registered public accounting firm that prepared or issued its audit report. 🖂

Indicate by check mark which basis of accounting the registrant has used to prepare the financial statements included in this filing. U.S. GAAP 🛛 International Financial Reporting Standards as issued by the International Accounting Standards Board 🗌 Other 🗌

If "Other" has been checked in response to the previous question, indicate by check mark which financial statement item the registrant has elected to follow. Item 17 🗌 Item 18 🗌

If this is an annual report, indicate by check mark whether the registrant is a shell company (as defined in Rule 12b-2 of the Exchange Act). Yes 🗌 No 🗵

Form 20-F

(Mark One)

	Registration statement pursuant to Section 12(b) or (g) of the Securities Exchange Act of 1934
\boxtimes	Annual Report pursuant to Section 13 or 15(d) of the Securities Exchange Act of 1934 for the fiscal year ended December 31, 2021
	Transition Report pursuant to Section 13 or 15(d) of the Securities Exchange Act of 1934
	Shell Company Report pursuant to Section 13 or 15(d) of the Securities Exchange Act of 1934

Commission File Number 001-34077

21

Indicate by check mark if the registrant is a well-known seasoned issuer, as defined in Rule 405 of the Securities Act. Yes 🗌 No 🗵

Table of contents

ITEM 1.	IDENTITY OF DIRECTORS, SENIOR MANAGEMENT AND ADVISERS	13
ITEM 2.	OFFER STATISTICS AND EXPECTED TIMETABLE	13
ITEM 3.	KEY INFORMATION	13
ITEM 4.	INFORMATION ON THE COMPANY	38
ITEM 4A.	UNRESOLVED STAFF COMMENTS	54
ITEM 5.	OPERATING AND FINANCIAL REVIEW AND PROSPECTS	54
ITEM 6.	DIRECTORS, SENIOR MANAGEMENT AND EMPLOYEES	68
ITEM 7.	MAJOR SHAREHOLDERS AND RELATED PARTY TRANSACTIONS	71
ITEM 8.	FINANCIAL INFORMATION	76
ITEM 9.	THE OFFER AND LISTING	76
ITEM 10.	ADDITIONAL INFORMATION	77
ITEM 11.	QUANTITATIVE AND QUALITATIVE DISCLOSURES ABOUT MARKET RISK	87
ITEM 12.	DESCRIPTION OF SECURITIES OTHER THAN EQUITY SECURITIES	88
ITEM 13.	DEFAULTS, DIVIDEND ARREARAGES AND DELINQUENCIES	88
ITEM 14.	MATERIAL MODIFICATIONS TO THE RIGHTS OF SECURITY HOLDERS AND USE OF PROCEEDS	88
ITEM 15.	CONTROLS AND PROCEDURES	89
ITEM 16.	[RESERVED]	90
ITEM 16A.	AUDIT COMMITTEE FINANCIAL EXPERT	90
ITEM 16B.	CODE OF ETHICS	90
ITEM 16C.	PRINCIPAL ACCOUNTANT FEES AND SERVICES	91
ITEM 16D.	EXEMPTIONS FROM THE LISTING STANDARDS FOR AUDIT COMMITTEES	91
ITEM 16E.	PURCHASES OF EQUITY SECURITIES BY THE ISSUER AND AFFILIATED PURCHASERS	91
ITEM 16F.	CHANGE IN REGISTRANT'S CERTIFYING ACCOUNTANT	91
ITEM 16G.	CORPORATE GOVERNANCE	91
ITEM 16H.	MINE SAFETY DISCLOSURE	92
ITEM 16I.	DISCLOSURE REGARDING FOREIGN JURISDICTIONS THAT PREVENT INSPECTIONS	92
ITEM 17.	FINANCIAL STATEMENTS	92
ITEM 18.	FINANCIAL STATEMENTS	92
ITEM 19.	EXHIBITS	92

In this annual report, "Safe Bulkers," "the Company," "we," "us" and "our" are sometimes used for convenience where references are made to Safe Bulkers, Inc. and its subsidiaries (as well as the predecessors of the foregoing). These expressions are also used where no useful purpose is served by identifying the particular company or companies. Our affiliated management companies, Safety Management Overseas S.A., a company incorporated under the laws of the Republic of Panama ("Safety Management"), and Safe Bulkers Management Limited, a company organized and existing under the laws of the Republic of Cyprus ("Safe Bulkers Management"), are each sometimes referred to as a "Manager," and together as our "Managers."

FORWARD-LOOKING STATEMENTS

All statements in this annual report that are not statements of historical fact are "forward-looking statements" within the meaning of the United States Private Securities Litigation Reform Act of 1995. The disclosure and analysis set forth in this annual report includes assumptions, expectations, projections, intentions and beliefs about future events in a number of places, particularly in relation to our operations, cash flows, financial position, plans, strategies, business prospects, changes and trends in our business and the markets in which we operate. These statements are intended as forward-looking statements. In some cases, predictive, future-tense or forward-looking words such as "believe," "intend," "anticipate," "continue," "possible," "hope," "estimate," "project," "forecast," "plan," "target," "seek," "potential," "may," "will," "likely to," "would," "could," "should" and "expect" and other similar expressions are intended to identify forward-looking statements, but are not the exclusive means of identifying such statements. In addition, we and our representatives may from time to time make other oral or written statements which are forward-looking statements, including in our periodic reports that we file with the Securities and Exchange Commission ("SEC"), other information sent to our security holders, and other written materials.

All forward-looking statements involve risks and uncertainties. The occurrence of the events described, and the achievement of the expected results, depend on many events, some or all of which are not predictable or within our control. Actual results may differ materially from expected results.

Forward-looking statements include, but are not limited to, such matters as:

- ~ future operating or financial results and future revenues and expenses;
- ~ future, pending or recent acquisitions, business strategy, and other plans and objectives for growth and future operations, areas of possible expansion and expected capital spending or operating expenses; ~ availability of key employees, crew, length and number of off-hire days, drydocking requirements and fuel and insurance
- costs:
- and demand:
- ~ competition within our industry;
- reputational risks;
- ~ our financial condition and liquidity, including our ability to make required payments under our credit facilities, comply with rate activities and to comply with the restrictive and other covenants in our financing arrangements;
- the strength of world economies and currencies:
- fluctuations in interest rates and foreign exchange rates:
- ~ potential exposure or loss from investment in derivative instruments:
- general domestic and international political conditions;
- measures on our performance and business prospects;
- the Company's results of operations and financial condition;
- ~ potential disruption of shipping routes due to natural disasters, accidents, political events or other developments outside of results of operations and financial condition;
- ~ the overall health and condition of the U.S. and global financial markets, including the value of the U.S. dollar relative to other currencies:
- ~ our expectations about availability of vessels to purchase, the time that it may take to construct and deliver new vessels or the useful lives of our vessels;
- ~ our ability to successfully implement a gradual fleet renewal with modern, energy efficient vessels;
- sels in the spot market;
- ~ vessel breakdowns and instances of off-hire;
- delays, cost overruns and lost revenue);
- ~ our ability to realize the expected benefits from sulfur oxide exhaust gas cleaning systems;

ABOUT THIS REPORT

~ general market conditions and shipping industry trends, including charter rates, vessel values and factors affecting supply

our loan covenants and obtain additional financing in the future to fund capital expenditures, acquisitions and other corpo-

~ the effect of the 2019 Novel Coronavirus (the "2019-nCoV") on our business and operations and any related remediation

~ the extent to which any new wave or new variant of the 2019-nCoV, including the Delta and Omicron variants, will impact

our control, including the conflict in Ukraine and the extent to which such events could have any impact on the Company's

~ our continued ability to enter into period time charters with our customers and secure profitable employment for our ves-

~ our future capital expenditures (including our ability to successfully install ballast water treatment systems in all of our vessels and complete our program for the remaining installation of sulfur oxide exhaust gas cleaning systems ("Scrubbers") and investments in the construction, acquisition and refurbishment of our vessels (including the amount and nature thereof and the timing of completion thereof, the delivery and commencement of operations dates, expected downtime

- ~ availability of financing and refinancing, our level of indebtedness and our need for cash to meet our debt service obligations:
- our expectations relating to dividend payments and ability to make such payments;
- ~ our ability to leverage our Managers' relationships and reputation within the drybulk shipping industry to our advantage;
- ~ our anticipated general and administrative expenses;
- ~ environmental and regulatory conditions, including changes in laws, governmental rules and regulations or actions taken by regulatory authorities;
- ~ our ability to implement and maintain adequate environmental and social responsibility policies and programs;
- ~ risks inherent in vessel operation, including terrorism (including cyber terrorism), piracy corruption, militant activities, political instability, terrorism and ethnic unrest in locations where we may operate and discharge of pollutants;
- potential liability from pending or future litigation; and
- other factors discussed in "Item 3. Key Information-D. Risk Factors" of this annual report.
- See the sections entitled "Risk Factors" of this Annual Report on Form 20-F for the year ended December 31, 2021.

We caution that the forward-looking statements included in this annual report represent our estimates, analyses formed by applying our experience and perception of historical trends, current conditions, expected future developments and other factors we believe are appropriate in the circumstances and assumptions only as of the date of this annual report and are not intended to give any assurance as to future results. All future written and verbal forward-looking statements attributable to us or any person acting on our behalf are expressly gualified in their entirety by the cautionary statements contained or referred to in this section. We undertake no obligation, and specifically decline any obligation, except as required by law, to publicly update or revise any forward-looking statements, whether as a result of new information, future events or otherwise. Assumptions, expectations, projections, intentions and beliefs about future events may, and often do, vary from actual results and these differences can be material. The reasons for this include the risks, uncertainties and factors described under "Item 3. Key Information—D. Risk Factors." which we urge you to read for a more complete discussion of these risks and uncertainties and for other risks and uncertainties. As a result and in light of these risks, uncertainties and assumptions, the forward-looking events discussed in this annual report might not occur and our actual results may differ materially from those anticipated in the forward-looking statements. Accordingly, you should not unduly rely on any forward-looking statements.

We undertake no obligation, and specifically decline any obligation, to publicly update or revise any forward-looking statements contained in this annual report, except as required by law, whether as a result of new information, future events or otherwise, a change in our views or expectations or otherwise. These factors and the other risk factors described in this annual report are not necessarily all of the important factors that could cause actual results or developments to differ materially from those expressed in any of our forward-looking statements. Other unknown or unpredictable factors could also cause such discrepancies. New factors emerge from time to time, and it is not possible for us to predict all of these factors. Further, we cannot assess the impact of each such factor on our business or the extent to which any factor, or combination of factors, may cause actual results to be materially different from those contained in any forward-looking statement. Consequently, there can be no assurance that actual results or developments anticipated by us will be realized or, even if substantially realized, that they will have the expected consequences to, or effects on, us. Given these uncertainties, prospective investors are cautioned not to place undue reliance on such forward-looking statements.

Unless otherwise indicated, all references to "Dollars" and "\$" in this report are to U.S. Dollars and all references to "Euro" and "€" in this report are to Euros. The consolidated financial statements and notes of Safe Bulkers, Inc., have been prepared in accordance with United States (the "U.S.") generally accepted accounting principles ("U.S. GAAP"). The historical results included elsewhere in this document are not necessarily indicative of our future performance.

IDENTITY OF DIRECTORS, SENIOR MANAGEMENT

OFFER STATISTICS AND EXPECTED TIMETABLE

Safe Bulkers, Inc., was formed on December 11, 2007 under the laws of the Republic of the Marshall Islands. Safe Bulkers' common stock trades on the New York Stock Exchange ("NYSE") under the symbol "SB." The Company's series C preferred stock and series D preferred stock are listed on the NYSE, and trade under the symbols "SB.PR.C" and "SB.PR.D", respectively. We are a global shipping company providing worldwide seaborne transportation solutions in the dry bulk sector. Our vessels transport major bulks, which include iron ore, coal and grain and minor bulks, which include bauxite, fertilizers and steel products. We or our managers have offices in Monaco, Greece, Cyprus and Switzerland. Our fleet consists of dry bulk vessels of four sizes, namely Capesize vessels with carrying capacity of about 180,000 dwt; Post Panamax vessels with carrying capacities of between 85,000 dwt and 100,000 dwt; Kamsarmax vessels with carrying capacities of between 80,000 dwt and 84,000 dwt; and Panamax vessels with carrying capacities of between 75,000 and 78,000 dwt. As of March 18, 2022, we have a fleet of 40 vessels, with an aggregate capacity of 3.9 million deadweight ton ("dwt") expressed in metric tons, referring to the maximum weight of cargo and supplies that a vessel can carry. In addition, we have entered into agreements for the acquisition of nine Japanese dry-bulk newbuilds of which six are Kamsarmax class vessels and three are Post-Panamax class vessels. All nine newbuilds on the Company's orderbook are designed to meet the Phase 3 requirements of Energy Efficiency Design Index related to the reduction of green house gas emissions ("GHG -EEDI Phase 3") as adopted by the International Maritime Organization, ("IMO") and also comply with the latest NOx emissions regulation, NOx-Tier III (IMO, MARPOL Annex VI, reg. 13) (''NOx-Tier III''). The two newbuilds on the Company's orderbook scheduled to be delivered in 2022 are a Kamsarmax class, scheduled to be delivered in May 2022, and a Post-Panamax class scheduled to be delivered within the third guarter of 2022, followed by five newbuilds scheduled to be delivered in 2023 and two newbuilds scheduled to be delivered in the first guarter of 2024.

(B) Capitalization and Indebtedness

(C) Reasons for the Offer and Use of Proceeds

SOME OF THE FOLLOWING RISKS RELATE PRINCIPALLY TO THE INDUSTRY IN WHICH WE OPERATE AND OUR BUSINESS IN GEN-ERAL. OTHER RISKS RELATE PRINCIPALLY TO THE SECURITIES MARKET AND OWNERSHIP OF OUR COMMON STOCK. \$0.001 PAR VALUE PER SHARE ("COMMON STOCK"), SERIES C CUMULATIVE REDEEMABLE PERPETUAL PREFERRED SHARES, PAR VALUE \$0.01 PER SHARE, LIQUIDATION PREFERENCE \$25.00 PER SHARE ("SERIES C PREFERRED SHARES") AND SERIES D CUMULATIVE REDEEMABLE PERPETUAL PREFERRED SHARES. PAR VALUE \$0.01 PER SHARE, LIQUIDATION PREFERENCE \$25.00 PER SHARE ("SERIES D PREFERRED SHARES." AND TOGETHER WITH THE SERIES C PREFERRED SHARES. THE "PRE-FERRED SHARES"). INCLUDING THE TAX CONSEQUENCES OF OWNERSHIP OF OUR COMMON STOCK AND PREFERRED SHARES. THE OCCURRENCE OF ANY OF THE RISKS OR EVENTS DESCRIBED IN THIS SECTION COULD SIGNIFICANTLY AND NEGATIVELY AFFECT OUR BUSINESS, FINANCIAL CONDITION OR OPERATING RESULTS OR THE TRADING PRICE OF OUR COMMON STOCK OR PREFERRED SHARES.

Risk Factor Summary

Investing in our securities involves a high degree of risk. Below is a summary of material factors that make an investment in our securities speculative or risky. Importantly, this summary does not address all of the risks that we face. Additional discussion of the risks summarized in this risk factor summary, as well as other risks that we face, can be found after this summary.

21

PART

ITEM 1. **AND ADVISERS**

Not applicable.

ITEM 2.

Not applicable.

ITEM 3. **KEY INFORMATION**

(A) Reserved

Not applicable.

Not applicable

(D) Risk Factors

Risks Inherent in Our Industry and Our Business

- ~ Cyclicality and volatility may lead to reductions in the charter rates we are able to obtain, in vessel values and in our earnings, results of operations and available cash flow.
- ~ A negative change in global economic or regulatory conditions could reduce charter rates.
- ~ An oversupply of drybulk vessel capacity may lead to reductions in charter rates and results of operations.
- ~ The market value of drybulk vessels is highly volatile. A decrease of the market values of our vessels could cause us to incur an impairment loss and have an adverse affect on our results of operations.
- ~ Drybulk industry is competitive, and we may not be able to compete successfully for charters with new entrants or established companies with greater resources.
- ~ We are subject to complex regulations and liability, including anti-bribery, labor, environmental, international safety and anti-corruption laws that may require significant expenditures.
- ~ Our vessels fitted with Scrubbers may face difficulties from the price differential between compliant fuels with 0.5% sulfur content ("Compliant Fuels") and heavy fuel oil with sulfur content of 3.5% ("HFO"), regulatory restrictions and shortage in availability of HFO, while our non-scrubber fitted vessels may face difficulties in competing with Scrubber-fitted vessels and incur additional repairs and maintenance costs, affecting our results of operations.
- ~ Environmental regulations in relation to green house gas ("GHG") emissions may increase operational and financial restrictions, environmental compliance costs and lead to environmental taxation affecting less energy efficient vessels, reduce their trade and competitiveness and make certain vessels in our fleet obsolete, which may result in financial impacts on our results of operations.
- ~ Increasing scrutiny and changing expectations from investors, lenders and other market participants with respect to our Environmental, Social and Governance ("ESG") policies may impose additional costs or expose us to additional risks.
- ~ Increased inspection procedures and tighter import and export controls could increase costs and disrupt our business.
- ~ Our vessels are exposed to operational risks that may not be adequately covered by our insurance.
- ~ World events, including terrorist attacks, international hostilities and potential disruption of shipping routes due to events outside of our control, including the conflict in Ukraine, could negatively affect our results of operations.
- The outbreak of the 2019-nCoV and the resulting disruptions to the Company and the international shipping industry have, and could continue to negatively affect our business.
- ~ Acts of piracy and world events, including terrorist attacks and hostilities, could negatively affect our results of operations and financial condition.
- ~ We rely on information technology, and if we are unable to protect against service interruptions, data corruption, cyber based attacks or network security breaches, our operations could be disrupted and our business negatively affected.
- ~ Certain operational and technical risks of drybulk vessels could lead to an environmental disaster, affecting our business.
- ~ Political uncertainty and an increase in trade protectionism could have a negative impact on our charterers' business.
- ~ Charterers may renegotiate or default on period time charters, which could reduce our revenues.
- ~ The loss of one or more of our customers could have a material adverse effect on our business.
- ~ We may have difficulty properly managing our planned growth through acquisitions of additional vessels.
- ~ Failure to improve our operations and financial systems or recruit suitable employees as we expand our business, may affect our performance.
- ~ Unless we set aside reserves for vessel replacement, at the end of a vessel's useful life, our revenue will decline, which would adversely affect our cash flows and income.
- ~ If we are unable to obtain additional financing on favorable terms, we may be unable to refinance our existing indebtedness and may not be able to finance a fleet replacement and expansion program in the future.
- ~ Uncertainty regarding the London Interbank Offered Rate ("LIBOR") due to changes in the reporting practices, the method in which LIBOR is determined or the use of alternative reference rates, such as the Secured Overnight Financing Rate ("SOFR"), may adversely impact our indebtedness.
- ~ We are and will be exposed to floating interest rates and may selectively enter into interest rate derivative contracts, which can result in higher than market interest rates and charges against our income.
- ~ Because we generate substantially all of our revenues in U.S. dollars but incur a material portion of our expenses in other currencies, exchange rate fluctuations could have a material adverse effect on our results of operations.
- ~ Restrictive covenants in our existing and future financing agreements impose financial and other restrictions on us, and any breach of these covenants could result in the acceleration of our indebtedness and foreclosure on our vessels.
- ~ The declaration and payment of dividends will always be subject to the discretion of our board of directors and our board of directors may not declare dividends in the future.
- ~ We are a holding company and we depend on the ability of our subsidiaries to distribute funds to us in order to make dividend payments.
- ~ We depend on our Managers to operate our business and our business could be harmed if our Managers fail to perform their services satisfactorily.
- Our chief executive officer also controls our Managers, which could create conflicts of interest between us and our Managers.
- ~ Agreements between us and other affiliated entities may be challenged as less favorable than agreements that we could obtain from unaffiliated third parties.
- ~ The provisions in our restrictive covenant arrangements with our chief executive officer and certain entities affiliated with him restricting their ability to compete with us may not be enforceable.
- ~ We are incorporated in the Republic of the Marshall Islands, which does not have a well-developed body of corporate law.

Risks Relating to Our Common Stock and Preferred Shares

- ~ Our chief executive officer Polys Hajioannou is the Company's largest shareholder and his interests may be different from vours.
- ~ Our status as a foreign private issuer within the rules promulgated under the Exchange Act exempts us from certain reguirements of the SEC and NYSE.
- pursuant to our at the market equity offering program (the "ATM Program").

Risks Inherent in Our Industry and Our Business

The international drybulk shipping industry is cyclical and volatile, having reached historical highs in 2008 and historical lows in 2016. Charter rates improved in 2019 and declined significantly in 2020, due in part to the impact of 2019nCoV, which resulted in relatively lower charter rates. Charter rates improved during 2021. Cyclicality and volatility may lead to reductions in the charter rates we are able to obtain, in vessel values and in our earnings, results of operations and available cash flow.

The drybulk shipping industry is cyclical with attendant volatility in charter rates, vessel values and profitability. The industry is cyclical in nature due to seasonal fluctuations and to the market adjustments in supply of and demand for drybulk vessels, and trade disruptions, such as those caused by the 2019-nCoV. We expect this cyclicality and volatility in market rates to continue in the foreseeable future. Accordingly, there can be no assurance that the drybulk charter market will remain at levels recently experienced in the near future, and the market could experience a downturn in case of a new wave of 2019-nCoV, or as a result of the Ukraine conflict, or for other reasons. For example, in 2008, the Baltic Dry Index (the "BDI"), had reached an all-time high of 11,793, while in 2016, BDI had reached an all-time low of 290. During 2019, 2020, 2021 and 2022, the BDI, remained volatile, reaching an annual low of 595 in February 2019 and a high of 2,518 in September 2019 for 2019, an annual low of 393 in May 2020 and an annual high of 2,097 in October 2020 for 2020, an annual low of 1,303 on February 10, 2021 and an annual high of 5,650 on October 7, 2021, and a low of 1,296 on January 26, 2022 and a high of 2,727 in March 14, 2022, thus far in 2022.

We charter some of our vessels in the spot charter market for periods up to three months and in the period charter market for longer periods. The spot market is highly competitive and volatile, while period time charter contracts of longer duration provide income at pre-determined rates over more extended periods of time. We are exposed to changes in spot charter market each time one of our vessels is completing a previously contracted charter, and we may not be able to secure period time charters at profitable levels. Furthermore, we may be unable to keep our vessels fully employed. Charter rates available in the market may be insufficient to enable our vessels to be operated profitably. A significant decrease in charter rates would adversely affect our profitability, cash flows, asset values and ability to pay dividends.

As of March 18, 2022, 27 of our 40 drybulk vessels were deployed or scheduled to be deployed on period time charters of more than three months remaining term. In addition, we have entered into agreements for the acquisition of nine Japanese dry-bulk GHG-EEDI Phase 3 NOx-Tier III newbuilds, scheduled to be delivered two in 2022, five in 2023 and two in 2024. None of the newbuilds on order currently have any contracted charter. As more vessels become available for employment, we may have difficulty entering into multi-year, fixed-rate time charters for our vessels, and as a result, our cash flows may be subject to volatility in the long-term. We may be required to enter into variable rate charters or charters linked to the Baltic Panamax Index, as opposed to contracts based on fixed rates, which could result in a decrease in our cash flows and net income in periods when the market for drybulk shipping is depressed. If low charter rates in the drybulk market prevail during periods when we must replace our existing charters, it will have an adverse effect on our revenues, profitability, cash flows and our ability to comply with the financial covenants in our loan and credit facilities.

The factors affecting the supply and demand for drybulk vessels are outside of our control and are difficult to predict with confidence. As a result, the nature, timing, direction and degree of changes in industry conditions are also unpredictable.

Factors that influence demand for drybulk vessel capacity include:

- ~ demand for and production of drybulk products;
- ~ supply of and demand for energy resources and commodities;
- the 2019-nCoV and related factors;
- nCoV), armed conflicts (including the Ukraine conflict), terrorist activities and strikes;
- environmental and other regulatory developments;
- are to be moved by sea;
- resources, commodities, and transportation demand for drybulk transportation;
- ~ international sanctions, embargoes, import and export restrictions, nationalizations and wars, including the conflict in Ukraine:
- ~ trade disputes or the imposition of tariffs on various commodities or finished goods tariffs on imports and exports that could affect the international trade; and
- ~ currency exchange rates.

~ The market price of our Common Stock may be adversely affected by sales of substantial amounts of our Common Stock

~ global and regional economic and political conditions, including weather, natural or other disasters (including the 2019-

15

~ the location of regional and global exploration, production and manufacturing facilities and the distance drybulk cargoes

 \sim changes in seaborne and other transportation patterns including shifts in the location of consuming regions for energy

Factors that influence the supply of drybulk vessel capacity include:

- ~ the size of the newbuilding orderbook;
- availability of financing for new vessels;
- ~ the number of newbuild deliveries, including slippage in deliveries, which, among other factors, relates to the ability of shipyards to deliver newbuilds by contracted delivery dates and the ability of purchasers to finance such newbuilds;
- ~ the scrapping rate of older vessels, depending, amongst other things, on scrapping rates and international scrapping regulations:
- ~ the 2019-nCoV and related factors, including port lockdowns, higher crew cost and travel restrictions imposed by governments around the world:
- port and canal congestion;
- ~ the speed of vessel operation which may be influenced by several reasons including energy cost and environmental regulations:
- ~ sanctions:
- ~ the number of vessels that are in or out of service, delayed in ports for several reasons, laid-up, dry docked awaiting repairs or otherwise not available for hire, including due to vessel casualties;
- ~ changes in environmental and other regulations that may limit the useful lives of vessels or effectively cause reductions in the carrying capacity of vessels or early obsolescence of tonnage; and
- ~ ability of the Company to maintain ESG practices acceptable to customers, regulators and financing sources.

Factors influencing the supply of and demand for shipping capacity are outside of our control, and we may not be able to correctly assess the nature, timing and degree of changes in industry conditions. We anticipate that the future demand for our drybulk vessels and, in turn, drybulk charter rates, will be dependent, among other things, upon economic growth in the world's economies, seasonal and regional changes in demand, changes in the capacity of the global drybulk vessel fleet and the sources and supply of drybulk cargo to be transported by sea. A decline in demand for commodities transported in drybulk vessels or an increase in supply of drybulk vessels could cause a significant decline in charter rates, which could materially adversely affect our business, financial condition and results of operations. There can be no assurance as to the sustainability of future economic growth, if any, due to unexpected demand shocks.

A negative change in global economic or regulatory conditions, especially in the Asian region, which includes countries like China, Japan and India, could reduce drybulk trade and demand, which could reduce charter rates and have a material adverse effect on our business, financial condition and results of operations.

We expect that a significant number of the port calls made by our vessels will involve the loading or discharging of raw materials in ports in the Asian region, particularly China, Japan and India. As a result, a negative change in economic or regulatory conditions in any Asian country, particularly China, Japan or, to some extent. India, can have a material adverse effect on our business. financial position and results of operations, as well as our future prospects, by reducing demand and, as a result, charter rates and affecting our ability to charter our vessels. If economic growth declines in China, Japan, India and other countries in the Asian region, or if the regulatory environment in these countries changes adversely for our industry, we may face decreases in such drybulk trade and demand. Moreover, a slowdown in the United States economy or the economies of countries within the European Union (the "E.U.") will likely adversely affect economic growth in China, Japan, India and other countries in the Asian region. Such an economic downturn in any of these countries could have a material adverse effect on our business, financial condition and results of operations.

An oversupply of drybulk vessel capacity may lead to reductions in charter rates and results of operations.

The market supply of drybulk vessels has been increasing in terms of dwt, and the number of drybulk vessels on order as of December 31, 2021 was approximately 8.7% for Panamax to Post-Panamax class vessels and 7.1% for Capesize class vessels, as compared to the then-existing global drybulk fleet in terms of dwt, with the majority of new deliveries expected during 2022. As a result, the drybulk fleet continues to grow. In addition, during periods when there are high expectations for charter market recovery, a large number of orders may be placed in shipyards, resulting in a further increase of newbuild orders and accordingly in the size of the global drybulk fleet. An oversupply of drybulk vessel capacity will likely result in a reduction of charter hire rates. We will be exposed to changes in charter rates with respect to our existing fleet and our remaining newbuild, depending on the ultimate growth of the global drybulk fleet. If we cannot enter into period time charters on acceptable terms, we may have to secure charters in the spot market, where charter rates are more volatile and revenues are, therefore, less predictable, or we may not be able to charter our vessels at all. In our current fleet, as of March 18, 2022, 16 vessels will be available for employment in the first half of 2022. A material increase in the net supply of drybulk vessel capacity without corresponding growth in drybulk vessel demand could have a material adverse effect on our fleet utilization and our charter rates generally, and could, accordingly, materially adversely affect our business, financial condition and results of operations.

The market value of drybulk vessels is highly volatile, being related to charter market conditions, aging and environmental regulations. The market values of our vessels may significantly decrease which could cause us to breach covenants in our credit and loan facilities, and could have a material adverse effect on our business, financial condition and results of operations.

Our credit and loan facilities, which are secured by mortgages on our vessels, require us to comply with collateral coverage ratios and satisfy certain financial and other covenants, including those that are affected by the market value of our vessels. The market values of drybulk vessels have generally experienced significant volatility within a short period of time. The market prices for second-hand and newbuild drybulk vessels significantly declined in 2020 due to depressed market conditions as a result of 2019-nCoV, and have recovered since then during 2021 and the first months of 2022. The market prices for second-hand and newbuild drybulk vessels experienced a small increase in 2018 and 2019 following a significant increase in 2017 compared to the very low levels experienced in 2016 when vessel values were reduced in a short period of time due to depressed market conditions. The market value of our vessels fluctuates depending on a number of factors, including:

- ~ general economic and market conditions affecting the shipping industry;
- prevailing level of charter rates;
- supply of and demand for vessels;
- ~ general vessel's condition and vessel's specification;
- ~ vessel's environmental performance (GHG rating, BWTS installation, Scrubbers installation, etc.);
- ~ distressed asset sales, including newbuild contract sales during weak charter market conditions;
- ~ lack of financing and limitations imposed by financial covenants in our credit and loan facilities;
- ~ competition from other shipping companies and other modes of transportation;
- configurations, types, sizes and ages of vessels;
- technological advances.

We were in compliance with our covenants in our credit and loan facilities in effect as of December 31, 2020 and December 31, 2021. If the market value of our vessels, or our newbuilds upon delivery to us, decline, we may breach some of the covenants contained in our credit and loan facilities. If we do breach such covenants and we are unable to remedy or our lenders refuse to waive the relevant breach, our lenders could accelerate our indebtedness and foreclose on the vessels in our fleet securing those loan and credit facilities. As a result of cross-default provisions contained in our loan and credit facility agreements, this could in turn lead to additional defaults under our loan agreements and the consequent acceleration of the indebtedness under those agreements and the commencement of similar foreclosure proceedings by other lenders. If our indebtedness was accelerated in full or in part, it would be difficult for us to refinance our debt or obtain additional financing on favorable terms or at all and we could lose our vessels if our lenders foreclose their liens, which would adversely affect our ability to continue our business.

A significant decrease of the market values of our vessels could cause us to incur an impairment loss and could have a material adverse effect on our business, financial condition and results of operations.

We review for impairment our vessels on a quarterly basis and whenever events or changes in circumstances indicate that the carrying amount of the vessels may not be recoverable. Such indicators include declines in the fair market value of vessels, decreases in market charter rates, vessel sale and purchase considerations, fleet utilization, environmental and other regulatory changes in the drybulk shipping industry or changes in business plans or overall market conditions that may adversely affect cash flows. We may be required to record an impairment charge with respect to our vessels and any such impairment charge resulting from a decline in the market value of our vessels or a decrease in charter rates may have a material adverse effect on our business, financial condition and results of operations. Our financial results may be similarly affected in the future if we record an impairment charge or sell vessels at a loss before we record an impairment adjustment. Conversely, if vessel values are elevated at a time when we wish to acquire additional vessels, the cost of such acquisitions may increase and this could adversely affect our business, results of operations, cash flow and financial condition.

See "Item 5. Operating and Financial Review and Prospects—A. Operating Results—Critical Accounting Estimates—Impairment of Vessels" for more information.

Technological developments could reduce our earnings and the value of our vessels.

Determining factors for the useful life of the vessels in our fleet are efficiency, operational flexibility and technological developments. Efficiency includes speed, fuel economy, which is also related to GHG emissions, and the ability to load and discharge cargo quickly. Flexibility includes the ability to enter harbors, utilize related docking facilities and pass through canals and straits. The duration of a vessel's useful life is related to its original design and construction, its maintenance and the impact of the stress of operations. If new vessels are built that are more efficient or more flexible or have longer useful lives than our vessels, competition from these more technologically advanced vessels could adversely affect the amount of charter hire payments we receive for our vessels, and the resale value of our vessels could significantly decrease. As a result, our earnings and financial condition could be adversely affected.

The international drybulk shipping industry is highly competitive, and we may not be able to compete successfully for charters with new entrants or established companies with greater resources.

We employ our vessels in a highly competitive market that is capital intensive and highly fragmented. Competition arises primarily from other vessel owners, some of whom have substantially greater resources than we do. Competition for the transportation of drybulk cargo by sea is intense and depends on price, customer relationships, operating expertise, professional reputation and size, age, location and condition of the vessel. Due in part to the highly fragmented market, additional competitors with greater resources could enter the drybulk shipping industry and operate larger fleets through consolidations or acquisitions and may be able to offer lower charter rates than we are able to offer, which could have a material adverse effect on our fleet utilization and, accordingly, our results of operations.

Changes in labor laws and regulations, collective bargaining negotiations and labor disputes, and potential challenges for crew availability due to the conflict between Russia and Ukraine, could increase our crew costs and have a material adverse effect on our business, results of operations, cash flows, financial condition and ability to pay dividends.

21

~ changes in governmental, environmental or other regulations that may limit the useful life of vessels; and

Crew costs are a significant expense for us under our charters. There is a limited supply of well-qualified crew. We bear crewing costs under our charters. Increases in crew costs may adversely affect our results of operations. In addition, labor disputes or unrest, including work stoppages, strikes and/or work disruptions or increases imposed by collective bargaining agreements covering the majority of our officers on board our vessels could result in higher personnel costs and significantly affect our financial performance. Furthermore, while we do not have any Ukrainian or Russian crew, the Company's vessels currently do not sail in the Black Sea and the Company otherwise conducts limited operations in Russia and Ukraine, the extent to which this will impact the Company's future results of operations and financial condition will depend on future developments, which are highly uncertain and cannot be predicted. Changes in labor laws and regulations, collective bargaining negotiations and labor disputes, and potential shortage of crew due to the conflict between Russia and Ukraine, could increase our crew costs and have a material adverse effect on our business, results of operations, cash flows, financial condition and ability to pay dividends.

We are subject to regulations and liability under environmental laws that require significant expenditures, which can affect the ability and competitiveness of our vessels to trade, our results of operations and financial condition.

Our business and the operation of our vessels are regulated under international conventions, national, state and local laws and regulations in force in the jurisdictions in which our vessels operate, as well as in the country or countries of their registration, in order to protect against potential environmental impacts. Regulations of vessels, particularly environmental regulations have become more stringent and are expected to be further revised and become stricter in the future, including air emissions (nitrogen and sulfur oxides, particulate matter, etc.), marine pollution, BWTS implementation, GHG emissions, etc., As a result significant capital expenditures may be required on our vessels to keep them in compliance, and we may be required to pay increased prices for newbuild and secondhand vessels that meet these requirements.

See "Item 4. Information on the company. — B. Business Overview — Regulations: Safety and the Environment" for more information.

In addition, the heightened environmental, quality and security concerns of the public, regulators, insurance underwriters, financing sources and charterers may generally lead to additional regulatory requirements, including enhanced risk assessment and security requirements, greater inspection and safety requirements on all vessels in the marine transportation markets and possibly restrictions on the emissions of greenhouse gases from the operation of vessels. These requirements are likely to add incremental costs to our operations and the failure to comply with these requirements may affect the ability of our vessels to obtain and, possibly, collect on insurance or to obtain the required certificates for entry into the different ports where we operate. We could also incur material liabilities, including cleanup obligations and claims for natural resource, personal injury and property damages in the event that there is a release of petroleum or other hazardous materials from our vessels or otherwise in connection with our operations. Violations of, or liabilities under, environmental regulations can result in substantial penalties, fines and other sanctions, including, in certain instances, seizure or detention of our vessels. Any such actual or alleged environmental laws regulations and policies violation, under negligence, willful misconduct or fault, could result in substantial fines, civil and/or criminal penalties or curtailment of operations in certain jurisdictions, and might adversely affect our business, results of operations or financial condition. In addition, actual or alleged violations could damage our reputation and ability to do business. Furthermore, detecting, investigating and resolving actual or alleged violations is expensive and can consume significant time and attention of our senior management. Events of this nature would have a material adverse effect on our business, financial condition and results of operations.

Our Scrubber-fitted vessels may face difficulties from the price differential between Compliant Fuels and HFO, regulatory restrictions and shortage in availability of HFO, while our non-scrubber fitted vessels may face difficulties in competing with Scrubber-fitted vessels and incur additional repairs and maintenance costs, affecting our results of operations.

A global 0.5% sulfur cap on marine fuels came into force on January 1, 2020, as agreed in amendments adopted in 2008 for Annex VI to MARPOL reducing the previous sulfur cap of 3.5%. Vessels may use either Compliant Fuel or HFO if they are equipped with Scrubbers. In response to sulfur oxide emissions regulations, we have currently installed Scrubbers in 17 of our vessels and we expect to install one additional Scrubber in 2022 and one in 2023.

The viability of Scrubber investments mainly depends on the price differential between Compliant Fuels, which usually are more expensive, and HFO. The use of Compliant Fuels during 2020 and 2021 has raised concerns in relation to excess wear of piston liners and fuel pumps. On the other hand a shortage of HFO in certain ports has been experienced as only a small percentage of the global fleet is equipped with Scrubbers and the trading of HFO may not be economical to fuel suppliers.

If the price differential between Compliant Fuels and HFO is narrower than expected due to among other things, a drop in oil prices and/or a reduced demand for oil, then we may not realize any return, or we may realize a lower return on our investment in Scrubbers than that which we expected, which could have a material adverse effect on our results of operations, cash flows and financial position. Conversely, if the price differential between Compliant Fuels and HFO is wider than expected, about half of our vessels that will not be equipped with Scrubbers may face difficulties in competing with vessels equipped with Scrubbers. Furthermore, restrictions of effluents from Scrubbers have been or are being considered to be imposed in various jurisdictions, mainly in ports, which may affect the viability of such investments. All the above could have a material adverse effect on our results of operations, cash flows and financial position.

See "Item 4. Information on the company. — B. Business Overview — IMO and other related regulations — Nitrogen and Sulfur Oxide Emission Regulations" for more information.

Environmental regulations in relation to climate change and GHG emissions may increase operational and financial restrictions, and environmental compliance costs . GHG reduction measures adopted, or further additional measures to be adopted by the IMO, EU and other jurisdictions for achieving 2030 goals may impose operational and financial restrictions, carbon taxes or an emission trading system on less efficient vessels starting from 2023, gradually affecting younger vessels, even newbuilds after 2030, reducing their trade and competitiveness, increasing their environmental compliance costs, imposing additional energy efficiency investments, or even making such vessels obsolete. This or other developments may lead to environmental taxation affecting less energy efficient vessels, reduce their trade and competitiveness and make certain vessels in our fleet obsolete, which may result in financial impacts on our results of operations that we cannot predict with certainty at this time. This could have a material adverse effect on our business, financial condition and results of operations.

See "Item 4. Information on the company. — B. Business Overview — Regulations: Safety and the Environment - Greenhouse Gas Regulation – United Nations Framework Convention on Climate Change" for more information.

In response to the above GHG environmental regulations, we monitor CO2 vessel emissions pursuant to the International Maritime Organizations' fuel oil consumption Data Collection System ("IMO DCS") and to the European Monitoring, Reporting and Verification Regulation ("EU-MRV"), assessing in parallel the applicability of relevant energy efficiency measures. Furthermore, we have pursued a fleet renewal strategy having entered into memoranda of agreement for the acquisition of nine environmentally advanced Japanese dry-bulk GHG-EEDI Phase 3 NOx-Tier III compliant newbuilds, scheduled to be delivered two in 2022, five in 2023 and two in 2024.

Increasing scrutiny and changing expectations from investors, lenders and other market participants with respect to our ESG policies may impose additional costs on us or expose us to additional risks.

Companies across all industries, including the shipping industry, are facing increased scrutiny relating to their ESG policies. Investor advocacy groups, certain institutional investors, investment funds, lenders and other market participants are increasingly focused on ESG practices and in recent years have placed increasing importance on the implications and social cost of their investments. The increased focus and activism related to ESG and similar matters may hinder access to capital, as investors and lenders may decide to reallocate capital or to not commit capital as a result of their assessment of a company's ESG practices. Companies which do not adapt to or comply with investor, lender or other industry shareholder expectations and standards, which are evolving, or which are perceived to have not responded appropriately to the growing concern for ESG issues, regardless of whether there is a legal requirement to do so, may suffer from reputational damage and the business, financial condition, and/or the stock price of such a company could be materially and adversely affected. As a result, we may be required to implement more stringent ESG procedures or standards so that we continue to have access to capital and our existing and future investors and lenders remain invested in us and make further investments in us.

Specifically, we may face increasing pressures from investors, lenders and other market participants, who are increasingly focused on climate change, to prioritize sustainable energy practices, reduce our carbon footprint and promote sustainability. Additionally, certain investors and lenders may exclude drybulk shipping companies, such as us, from their investing portfolios altogether due to environmental, social and governance factors. If we are faced with limitations in the debt and/or equity markets as a result of these concerns, or if we are unable to access alternative means of financing on acceptable terms, or at all, we may be unable to access funds to implement our business strategy or service our indebtedness, which could have a material adverse effect on our financial condition and results of operations.

We are subject to complex laws and regulations, including international safety regulations and requirements imposed by our classification societies and the failure to comply with these regulations and requirements may subject us to increased liability, may adversely affect our insurance coverage and may result in a denial of access to, or detention in, certain ports.

We are subject to complex laws and regulations both in the jurisdictions in which we operate, such as international conventions, regulations and treaties, and in national laws. Compliance with regulations and laws require significant costs which could have a material adverse effect on our business, results of operations, cash flows and financial condition and our available cash. Our industry's regulatory environment is becoming exponentially complex and includes regulations of the European Union, the United Nations, the IMO and the United States, such as the International Convention for the Prevention of Pollution from Ships of 1973 ("ISM Code"), including the designation of Emission Control Areas, the International Ship and Port Facility Security Code, the United States Oil Pollution Act of 1990, the U.S. Comprehensive Environmental Response, Compensation and Liability Act of 1980, the U.S. Clean Air Act, the U.S. Clean Water Act, the U.S. Marine Transportation Security Act of 2002 and others. In the foreseeable future we expect the trend of increasing regulatory compliance complexity to continue. For example, United States agencies and the IMO's Maritime Safety Committee have adopted cyber security regulations which requires ship owners and managers to incorporate cyber risk management and security into their safety management.

The operation of our vessels is affected by the requirements set forth in the IMO ISM Code. Under the ISM Code, we are required to develop and maintain an extensive Safety Management System ("SMS") that includes the adoption of a safety and environmental protection policy. Failure to comply with the ISM Code may subject us to increased liability, invalidate existing insurance or decrease available insurance coverage for the affected vessels and result in a denial of access to, or detention in, certain ports. For example, the U.S. Coast Guard and E.U. authorities have indicated that vessels not in compliance with the ISM Code will be prohibited from trading in U.S. and E.U. ports. Currently, each of the vessels in our current fleet is ISM Code-certified, but we may not be able to maintain such certification at all times. If we fail to maintain ISM Code certification for our vessels, we may also breach covenants in certain of our credit and loan facilities that require that our vessels be ISM Code-certified. If we breach such covenants due to failure to maintain ISM Code certification and are unable to remedy the relevant breach, our lenders could accelerate our indebtedness and foreclose on the vessels in our fleet securing those credit or loan facilities.

The operation of our vessels is also affected by other government regulation in the form of international conventions, national, state and local laws and regulations in force in the jurisdictions in which the vessels operate, as well as in the country or countries of their registration. Because such conventions, laws, and regulations are often revised, we may not be able to predict the ultimate cost of complying with such conventions, laws and regulations or the impact thereof on the resale prices or useful lives of our vessels. Additional conventions, laws and regulations may be adopted which could limit our ability to do business or increase the cost of our doing business and which may materially adversely affect our operations. We are required by various governmental and quasi-governmental agencies to obtain certain permits, licenses, certificates and financial assurances with respect to our operations. In addition, vessel classification societies also impose significant safety and other requirements on our vessels. As a result, we may incur significant capital expenditures on our vessels to keep them in compliance which could negatively impact our cash flow available for dividends.

See Item 4. Information on the Company-Business Overview-Environmental and Other Regulations for more information.

Increased inspection procedures, tighter import and export controls and survey requirements could increase costs and disrupt our business.

International shipping is subject to various security and customs inspections and related procedures in countries of origin and destination. Inspection procedures can result in the seizure of the contents of our vessels, delays in the loading, offloading or delivery and the levying of customs duties, fines and other penalties against us.

It is possible that changes to inspection procedures could impose additional financial and legal obligations on us. Furthermore, changes to inspection procedures could also impose additional costs and obligations on our customers and may, in certain cases, render the shipment of certain types of cargo impractical. Any such changes or developments may have a material adverse effect on our business, financial condition and results of operations.

The hull and machinery of every commercial vessel must be certified as safe and seaworthy in accordance with applicable rules and regulations, and accordingly vessels must undergo regular surveys. If any vessel does not maintain its class and/or fails any annual survey, intermediate survey or special survey, the vessel will be unable to trade between ports and will be unemployable and we would be in violation of certain covenants in our credit and loan facilities. This would also negatively impact our revenues.

Our vessels are exposed to operational risks that may not be adequately covered by our insurance.

The operation of any vessel includes risks such as weather conditions, mechanical failure, collision, fire, contact with floating objects, cargo or property loss or damage and business interruption due to political circumstances in countries, piracy, terrorist and cyber terrorist attacks, armed hostilities and labor strikes. Such occurrences could result in death or injury to persons, loss, damage or destruction of property or environmental damage, delays in the delivery of cargo, loss of revenues from or termination of charter contracts, governmental fines, penalties or restrictions on conducting business, higher insurance rates and damage to our reputation and customer relationships generally.

We may not be adequately insured against all risks, and our insurers may not pay particular claims. With respect to war risks insurance, which we usually obtain for certain of our vessels making port calls in designated war zone areas, such insurance may not be obtained prior to one of our vessels entering into an actual war zone, which could result in that vessel not being insured. Even if our insurance coverage is adequate to cover our losses, we may not be able to timely obtain a replacement vessel in the event of a loss. Under the terms of our credit facilities, we will be subject to restrictions on the use of any proceeds we may receive from claims under our insurance policies. Furthermore, in the future, we may not be able to maintain or obtain adequate insurance coverage at reasonable rates for our fleet. We may also be subject to calls, or premiums, in amounts based not only on our own claim records but also the claim records of all other members of the protection and indemnity associations through which we receive indemnity insurance coverage for tort liability. Our insurance policies also contain deductibles, limitations and exclusions which, although we believe are standard in the shipping industry, may nevertheless increase our costs in the event of a claim or decrease any recovery in the event of a loss. If the damages from a catastrophic oil spill or other marine disaster exceed our insurance coverage, the payment of those damages could have a material adverse effect on our business and could possibly result in our insolvency.

In general, we do not carry loss of hire insurance. Occasionally, we may decide to carry loss of hire insurance when our vessels are trading in areas where a history of piracy has been reported. Loss of hire insurance covers the loss of revenue during extended vessel off-hire periods, such as those that occur during an unscheduled drydocking or unscheduled repairs due to damage to the vessel. Accordingly, any loss of a vessel or any extended period of vessel off-hire, due to an accident or otherwise, could have a material adverse effect on our business, financial condition and results of operations.

World events, including terrorist attacks, international hostilities and potential disruption of shipping routes due to events outside of our control, including the conflict in Ukraine, could negatively affect our results of operations and financial condition.

We conduct most of our operations outside of the U.S. and our business, results of operations, cash flows, financial condition and ability to pay dividends, if any, in the future may be adversely affected by changing economic, political and government conditions in the countries and regions where our vessels are employed or registered. Moreover, we operate in a sector of the economy that is likely to be adversely impacted by the effects of political conflicts, including the current political instability in the Middle East, North Africa and other countries and geographic areas, terrorist or other attacks and war or international hostilities. Terrorist attacks and the continuing response of the U.S. and others to these attacks, as well as the threat of future terrorist attacks around the world, continues to cause uncertainty in the world's financial markets and may affect our business, operating results and financial condition. Continuing conflicts and recent developments in the Middle East and North Africa, the escalation of conflict between Russia and Ukraine, and the presence of U.S. or other armed forces in Iraq, Syria, Afghanistan and various other regions,

may lead to additional acts of terrorism and armed conflict around the world, which may contribute to further economic instability in the global financial markets. These uncertainties could also adversely affect our ability to obtain additional financing on terms acceptable to us or at all. In the past, political conflicts have also resulted in attacks on vessels, mining of waterways and other efforts to disrupt international shipping, particularly in the Arabian Gulf region. These types of attacks have also affected vessels trading in regions such as the Black Sea, South China Sea and the Gulf of Aden off the coast of Somalia. The IMO's extraordinary council session held on 10th and 11th March 2022, addressed the impacts on shipping and seafarers, as a result of the conflict in the Black Sea and the Sea of Azov. The IMO called for the need to preserve the integrity of maritime supply chains and the safety and welfare of seafarers and any spillover effects of the military action on global shipping, logistics and supply chains, in particular the impacts on the delivery of commodities and food to developing nations and the impacts on energy supplies. Any of these occurrences could have a material adverse impact on our operating results, revenues and costs.

The conflict between Russia and Ukraine, which commenced in February 2022, has disrupted supply chains and caused instability and significant volatility in the global economy. Much uncertainty remains regarding the global impact of the conflict in Ukraine, and it is possible that such instability, uncertainty and resulting volatility could significantly increase our costs and adversely affect our business, including our ability to secure charters and financing on attractive terms, and as a result, adversely affect our business, financial condition, results of operation and cash flows.

As a result of the conflict between Russia and Ukraine, Switzerland, the US, the EU, the UK and others have announced unprecedented levels of sanctions and other measures against Russia and certain Russian entities and nationals. Such sanctions against Russia may adversely affect our business, financial condition, results of operation and cash flows. For example, apart from the immediate commercial disruptions caused in the conflict zone, escalating tensions among the two countries and fears of potential shortages in the supply of Russian crude have caused the price of oil to trade above \$100 per barrel as of March 18, 2022. The ongoing conflict could result in the imposition of further economic sanctions against Russia, with uncertain impacts on the drybulk market and the world economy. While we do not have any Ukrainian or Russian crew, our vessels currently do not sail in the Black Sea and we otherwise conduct limited operations in Russia and Ukraine, it is possible that the conflict in Ukraine, including any increased shipping costs, disruptions of global shipping routes, any impact on the global supply chain and any impact on current or potential customers caused by the events in Russia and Ukraine, could adversely affect our operations or financial performance.

The outbreak and ongoing threat of the 2019-nCoV or other public health threats and epidemics and the resulting disruptions to the international shipping industry, could negatively affect our business, financial performance and our results of operations.

On March 18, 2020, the outbreak of the 2019-nCoV was declared a pandemic by the World Health Organization. The 2019nCoV has affected our industry, see "Item 4. Information on the company. — B. Business Overview — Corona Virus Outbreak" for more information. The extent and duration to which the 2019-nCoV outbreak and measures taken in response thereto may continue to negatively impact our business, financial performance and operating results, remain largely uncertain and dependent on the impact of future developments that cannot be accurately predicted at this time. Such developments may include, but are not limited to, the severity and transmission rate of the Omicron, Delta or other potential new 2019-nCoV variants, the extent to which vaccines are available to our crew, and the effectiveness of the containment actions taken, such as travel and cargo restrictions. As a result, it is not possible to ascertain the overall future impact of the 2019-nCoV on our business. However, the occurrence of any of the foregoing events or other epidemics or an increase in the severity or duration of the 2019-nCoV and any new virus wave, could have a material adverse effect on our business, results of operations, cash flows, financial condition, value of our vessels, and our ability to pay dividends.

Acts of piracy on ocean-going vessels may increase in frequency, which could adversely affect our business.

Acts of piracy have historically affected ocean-going vessels trading in regions of the world such as the South China Sea, the Indian Ocean and in the Gulf of Aden off the coast of Somalia. Although the frequency of sea piracy worldwide has generally decreased since 2013, sea piracy incidents continue to occur, particularly in the Gulf of Aden off the coast of Somalia and increasingly in the Sulu Sea and the Gulf of Guinea, with drybulk vessels and tankers particularly vulnerable to such attacks. Acts of piracy could result in harm or danger to the crews that man our vessels.

If these piracy attacks occur in regions in which our vessels are deployed that insurers characterized as "war risk" zones or Joint War Committee "war and strikes" listed areas, premiums payable for such coverage could increase significantly and such insurance coverage may be more difficult to obtain. In addition, crew costs, including the employment of onboard security guards, could increase in such circumstances. Furthermore, while we believe the charterer remains liable for charter payments when a vessel is seized by pirates, the charterer may dispute this and withhold charterhire until the vessel is released. A charterer may also claim that a vessel seized by pirates was not "on-hire" for a certain number of days and is therefore entitled to cancel the charter party, a claim that we would dispute. We may not be adequately insured to cover losses from these incidents, which could have a material adverse effect on us. In addition, any detention hijacking as a result of an act of piracy against our vessels, or an increase in cost, or unavailability, of insurance for our vessels, could have a material adverse impact on our business, financial condition and earnings.

The operation of drybulk vessels has certain unique operational and technical risks which include mechanical failure, collision, property loss, cargo loss or damage as well as personal injury, illness and loss of life and could lead to an environmental disaster; failure to adequately maintain our vessels or address such risks could have a material adverse effect on our business, financial condition and results of operations.

The operation of a drybulk vessel has certain unique operational and technical risks which include mechanical failure, collision, property loss, cargo loss or damage as well as personal injury, illness and loss of life and could lead to an environmental disaster. Drybulk vessels may develop unexpected mechanical and operational problems due to several reasons including improper maintenance and weather conditions. We operate certain of our vessels using Compliant Fuel, some of which, under certain conditions, may cause loss of the vessel's main engine power with severe results that can lead to collision and loss of a vessel.

With a drybulk vessel, the cargo itself and its interaction with the vessel may create operational risks. By their nature, drybulk cargoes are often heavy, dense and easily shifted, and they may react badly to water exposure. In addition, drybulk vessels are often subjected to battering treatment during unloading operations with grabs, jackhammers (to pry encrusted cargoes out of the hold) and small bulldozers. This treatment may cause damage to the vessel. Vessels damaged due to treatment during unloading procedures or with steel plate diminution may be more susceptible to breach while at sea. Breaches of a drybulk vessel's hull may lead to the flooding of the vessel's holds. If a drybulk vessel suffers flooding in its forward holds, the bulk cargo may become so dense and waterlogged that its pressure may buckle the vessel's bulkheads, leading to the loss of a vessel. If we do not adequately maintain our vessels or address such operational and technical risks, we may be unable to prevent these events. The occurrence of any of these events could have a material adverse effect on our business, financial condition and results of operations.

Maritime claimants could arrest one or more of our vessels, which could interrupt our cash flow.

Crew members, suppliers of goods and services to a vessel, shippers of cargo and other parties may be entitled to a maritime lien against a vessel, or other assets of the relevant vessel-owning company, for unsatisfied debts, claims or damages. In many jurisdictions, a claimant may seek to obtain security for its claim by arresting a vessel through foreclosure proceedings. The arrest or attachment of one or more of our vessels, or other assets of the relevant vessel-owning company or companies, could cause us to default on a charter, breach covenants in certain of our credit facilities, interrupt our cash flow and require us to pay large sums of money to have the arrest or attachment lifted. In addition, in some jurisdictions, such as South Africa, under the "sister ship" theory of liability, a claimant may arrest both the vessel which is subject to the claimant's maritime lien and any "associated" vessel, which is any vessel owned or controlled by the same owner. Claimants could attempt to assert "sister ship" liability against one vessel in our fleet for claims relating to another of our vessels.

Governments could requisition our vessels during a period of war or emergency, resulting in a loss of earnings.

A government could requisition one or more of our vessels for title or for hire. Requisition for title occurs when a government takes control of a vessel and becomes its owner, while requisition for hire occurs when a government takes control of a vessel and effectively becomes its charterer at dictated charter rates. Generally, requisitions occur during periods of war or emergency, although governments may elect to requisition vessels in other circumstances. Even if we would be entitled to compensation in the event of a requisition of one or more of our vessels, the amount and timing of payment would be uncertain. Government requisition of one or more of our vessels may cause us to breach covenants in certain of our credit facilities, and could have a material adverse effect on our business, financial condition and results of operations.

We rely on information technology, and if we are unable to protect against service interruptions, data corruption, cyber based attacks or network security breaches, our operations could be disrupted and our business could be negatively affected.

In the ordinary course of business, we rely on information technology networks and systems to process, transmit, and store electronic information and to manage or support a variety of business processes and activities. Our information systems and networks could become targeted and attacked by individuals or organized groups. A cyber attack could materially and adversely affect our business operations, financial condition, results of operations and cash flows and our reputation. In addition, cyber attacks could lead to potential unauthorized access to our systems targeting ransomware, data theft, loss and corruption, disclosure of proprietary or confidential information or, personal data. Cyber attacks on our vessels may also lead to potential unauthorized access to, or service interruptions, denial or manipulation of the navigational systems of our vessels, which could result in hazardous accidents. There is no assurance that we will not experience these service interruptions or cyber attacks in the future. Further, as the methods of cyber attacks continue to evolve, we may be required to expend additional resources to continue to modify or enhance our protective measures, or to investigate and remedy any vulnerabilities to cyber attacks. Moreover, we do not carry cyber attack insurance to cover the aforementioned risks to our information technology. These information technology systems, some of which are managed by third parties, may be susceptible to damage, disruptions or shutdowns, hardware or software failures, power outages, computer viruses, cyber attacks, telecommunication failures, user errors or catastrophic events. Risks and vulnerabilities can also arise out of inadequacies in design, integration and/or maintenance of information technology systems, as well as lapses in cyber discipline. Furthermore, as of May 25, 2018, data breaches on personal data, as defined in the European General Data Protection Regulation, could lead to administrative fines up to €20 million or up to 4% of the total worldwide annual turnover of the company, whichever is greater. Our information technology systems are becoming increasingly integrated, so damage, disruption or shutdown to the system could result in a more widespread impact. If our information technology systems suffer severe damage, disruption or shutdown, and our business continuity plans do not effectively resolve the issues in a timely manner, our operations could be disrupted and our business could be negatively affected.

Recent action by the IMO's Maritime Safety Committee and U.S. agencies indicate that cyber security regulations for the maritime industry are likely to be further developed in the near future in an attempt to combat cyber security threats. This might cause companies to cultivate additional procedures for monitoring cyber security, which could require additional expenses and/or capital expenditures. However, the impact of such regulations is difficult to predict at this time.

Political uncertainty and an increase in trade protectionism could have a material adverse impact on our charterers' business and, in turn, could cause a material adverse impact on our results of operations, financial condition and cash flows.

Our operations expose us to the risk that increased trade protectionism from China, other countries in the Asian region, the United States or other nations will adversely affect our business. If the global recovery is undermined by downside risks and the economic downturn returns, or if the regulatory environment otherwise dictates, governments may turn to trade barriers to protect their domestic industries against foreign imports, thereby depressing the demand for shipping. Specifically, increasing trade protectionism affecting the markets that our charterers serve may cause (i) a decrease in cargoes available to our charterers in favor of domestic charterers and domestically owned ships and (ii) an increase in the risks associated with importing goods to such markets. For instance, the government of China has implemented economic policies aimed at increasing domestic consumption of Chinese-made goods and restricting currency exchanges within China. Further, on January 23, 2017, former President Trump signed an executive order withdrawing the United States from the Trans-Pacific Partnership, a global trade agreement intended to include the United States, Canada, Mexico, Peru and a number of Asian countries. Further, in January 2019, the United States announced expanded sanctions against Venezuela, which may have an effect on its oil output and in turn affect global oil supply. Throughout 2018 and 2019, former President Trump called for substantial changes to foreign trade policy with China and raised, and proposed to further raise in the future, tariffs on several Chinese goods in order to reverse what he perceived as unfair trade practices that have negatively impacted U.S. businesses. The announcement of such tariffs has triggered retaliatory actions from foreign governments, including China, and may trigger retaliatory actions by other foreign governments, resulting in a "trade war." The trade war has had the effect of reducing the supply of goods available for import or export and has therefore resulted in a decrease in demand for shipping. On January 15, 2020, the United States and China signed the Phase One Deal, agreeing to the rollback of tariffs, expansion of trade purchases, and renewed commitments on intellectual property, technology transfer, and currency practices deescalating the trade war. Under the Phase One Deal the U.S. has committed to reduce tariffs from 15 % to 7.5% on US\$120 billion worth of goods and China has agreed to halve tariffs on 1,717 U.S. goods, lowering the tariff on some items from 10% to 5%, and others from 5% to 2.5 %, which both took effect on February 14, 2020. U.S. President Biden has stated that there are no immediate plans to cancel the Phase One Deal, but the administration is expected to make changes to the U.S.-China tariff policies.

There is no certainty that the de-escalation of the trade war between the U.S. and China will continue and there is no certainty that additional tariffs will not be imposed by the U.S. or China. Should the de-escalation of the trade war discontinue or an increase in trade barriers or restrictions on trade occur or be perceived to become likely, such events may have an adverse effect on global market conditions, may have an adverse impact on global trade and our charterers' business, operating results and financial condition and could thereby affect their ability to make timely charter hire payments to us and to renew and increase the number of their time charters with us. This could have a material adverse effect on our business, financial condition, results of operations and cash flows.

Seasonal fluctuations in industry demand could have a material adverse effect on our business, financial condition and results of operations and the amount of available cash with which we can pay dividends.

We operate our vessels in markets that have historically exhibited seasonal variations in demand and, as a result, in charter rates. Seasonality is related to several factors and may result in guarter-to-guarter volatility in our results of operations, which could affect the amount of dividends, if any, that we may pay to our shareholders. For example, the market for marine drybulk transportation services is typically stronger in the fall months in anticipation of increased consumption of coal in the northern hemisphere during the winter months and the grain export season from North America. Similarly, the market for marine drybulk transportation services is typically stronger in the spring months in anticipation of the South American grain export season due to increased distance traveled by vessels to their end destination known as ton mile effect, as well as increased coal imports in parts of Asia due to additional electricity demand for cooling during the summer months. Demand for marine drybulk transportation services is typically weaker at the beginning of the calendar year and during the summer months. In addition, unpredictable weather patterns during these periods tend to disrupt vessel scheduling and supplies of certain commodities. This seasonality could have a material adverse effect on our business, financial condition and results of operations.

Charterers may renegotiate or default on period time charters, which could reduce our revenues and have a material adverse effect on our business, financial condition and results of operations.

The ability and willingness of each of our counterparties to perform its obligations under a period time charter agreement with us will depend on a number of factors that are beyond our control and may include, among other things, general economic conditions, the condition of the drybulk shipping industry and the overall financial condition of the counterparties. If we enter into period time charters with charterers when charter rates are high and charter rates subsequently fall significantly, charterers may seek to renegotiate financial terms or may default on their obligations. Additionally, charterers may attempt to bring claims against us based on vessel performance or cargo loading or unloading operations, seeking to renegotiate financial terms or avoid payments. Also, our charterers may experience financial difficulties due to prevailing economic conditions or for other reasons, and as a result may default on their obligations. In past years, the industry experienced numerous incidents of charterers renegotiating their charters or defaulting on their obligations thereunder. In December 2020, we agreed to the early termination of an existing charter of a Capesize-class vessel at the request of the charterer which was contractually due to expire in January 2024. In exchange for the early redelivery of the vessel, the charterer paid us cash compensation of \$8.1 million. The vessel was subsequently deployed under a new period time charter with a different charterer for a duration of 12 to 14 months at a gross daily charter rate linked to the 5 TC Baltic Exchange Capesize Index ("BCI-180 5TC") times 119%. As of March 18, 2022, we had not received any additional notice of early redelivery or termination from any of our charters. If a charterer defaults on a charter, we will, to the extent commercially reasonable, seek the remedies available to us, which may include arbitration or litigation to enforce the contract, although such efforts may not be successful. Should a charterer default on a period time charter, we may have to enter

into a charter at a lower charter rate, which would reduce our revenues. If we cannot enter into a new period time charter, we may have to secure a charter in the spot market, where charter rates are volatile and revenues are less predictable. It is also possible that we would be unable to secure a charter at all, which would also reduce our revenues, and could have a material adverse effect on our business, financial condition, results of operations, loan and credit facility covenants and cash flows.

We depend on a limited number of customers for a large part of our revenues and the loss of one or more of these customers could have a material adverse effect on our business, financial condition and results of operations.

We expect to derive a significant part of our revenues from a limited number of customers. During the year ended December 31, 2021, two of our charterers each accounted for more than 10.0% of our revenues and in previous periods some of our charterers each accounted for more than 10.0% of our revenues. We could lose a customer for many different reasons, including:

- ~ a failure of the customer to make charter payments because of its financial inability, disagreements with us or otherwise;
- the customer's termination of its charters because of our non-performance, including serious deficiencies with the vessels we provide to that customer or prolonged periods of off-hire;
- ~ a prolonged force majeure event that affects the customer may prevent us from performing services for that customer, i.e., damage to or destruction of relevant production facilities and war or political unrest; and
- ~ the other reasons discussed in this section.

If we lose a key customer, we may be unable to obtain period time charters on comparable terms with charterers of comparable standing or may have increased exposure to the volatile spot market, which is highly competitive and subject to significant price fluctuations. We would not receive any revenues from a vessel while it remained unchartered, but we may be required to pay expenses necessary to maintain the vessel in proper operating condition, insure it and service any indebtedness secured by such vessel. The loss of any of our key customers, a decline in payments under our charters or the failure of a key customer to perform under its charters with us could have a material adverse effect on our business, financial condition and results of operations.

When our contracts expire, we may not be able to successfully replace them. Our growth and our capacity to replace them depends on our ability to expand relationships with existing customers and obtain new customers, for which we will face substantial competition from new entrants and established companies with significant resources.

Time-charter contracts provide income at pre-determined rates over short or more extended periods of time. However, the process for obtaining new time charters especially longer term time charters is highly competitive and generally involves a lengthy, intensive and continuous screening and vetting process and the submission of competitive bids. In addition to the quality, age and suitability of the vessel, longer term shipping contracts tend to be awarded based upon a variety of other factors relating to the vessel operator, including:

- ~ the operator's environmental, health and safety record;
- \sim compliance with the IMO standards and regulatory industry standards;
- \sim shipping industry relationships, reputation for customer service, technical and operating expertise;
- ~ shipping experience and quality of ship operations, including cost-effectiveness;
- quality, experience and technical capability of crews;
- willingness to accept operational risks pursuant to the charter, such as allowing termination of the charter for force majeure events; and

As a result of these factors we may be unable to expand our relationships with existing customers or obtain new customers for our charters on a profitable basis, if at all, therefore, when our contracts including our long-term charters expire, we cannot assure you that we will be able to replace them promptly or at all or at rates sufficient to allow us to operate our business profitably, to meet our obligations, including payment of debt service to our lenders, or to pay dividends. Our ability to renew the charter contracts on our vessels on the expiration or termination of our current charters, or, on vessels that we may acquire in the future, the charter rates receivable under any replacement charter contracts, will depend upon, among other things, economic conditions in the sectors in which our vessels operate at that time, changes in the supply and demand for vessel capacity and changes in the supply and demand for the transportation of commodities. During periods of market distress when long-term charters may be renewed at rates at or below operating costs, we may not choose to charter our vessels for longer terms particularly if doing so would create an ongoing negative cash flow during the period of the charter. We may instead choose to employ our vessels in the spot market for short periods, or in index-linked charters, or be forced to idle our vessels, or lay them up, or scrap them depending on market conditions and outlook at the time those vessels become available for charter.

However, if we are successful in employing our vessels under longer-term time charters, our vessels will not be available for trading in the spot market during an upturn in the market cycle, when spot trading may be more profitable. If we cannot successfully employ our vessels in profitable charter contracts, our results of operations and operating cash flow could be materially adversely affected.

We have adopted an anti-bribery policy consistent with the provisions of the FCPA and anti-bribery legislation in other jurisdictions. Actual or alleged violations of these policies could result in damage of our reputation, sanctions, criminal penalties, imprisonment, civil action and fines, which could have an adverse effect on our business.

We operate in a number of countries throughout the world, including countries known to have a reputation for corruption. We are committed to doing business in accordance with applicable anti-corruption laws and have adopted policies consistent and in full compliance with the FCPA and anti-bribery legislation in other jurisdictions. We are subject, however, to the risk that we, our affiliated entities or our or their respective officers, directors, employees and agents may take actions determined to be in violation of such anti-corruption laws, including the FCPA. Any such violation could result in substantial fines, sanctions, civil and/or criminal

penalties or curtailment of operations in certain jurisdictions, and might adversely affect our business, results of operations or financial condition. In addition, actual or alleged violations could damage our reputation and ability to do business. Furthermore, detecting, investigating and resolving actual or alleged violations is expensive and can consume significant time and attention of our senior management.

We may have difficulty properly managing our planned growth through acquisitions of additional vessels.

As of March 18, 2022, we intend to grow our business through the recent acquisition of one second-hand Capesize vessel delivered to us in February 2022, and we have pursued a fleet renewal strategy having entered into contracts for the acquisition of nine environmentally advanced Japanese dry-bulk GHG-EEDI Phase 3 NOx-Tier III compliant newbuilds, scheduled to be delivered two in 2022, five in 2023 and two in 2024. We may contract additional newbuild vessels or make selective acquisitions of additional second-hand vessels. Our future growth will primarily depend on our ability to locate and acquire suitable vessels, enlarge our customer base, operate and supervise any newbuilds we may order and obtain required debt or equity financing on acceptable terms.

A delay in the delivery to us of any such vessel, or the failure of the shipyard to deliver a vessel at all, could cause us to breach our obligations under a related charter and could adversely affect our earnings. In addition, the delivery of any of these vessels with substantial defects could have similar consequences.

A shipyard could fail to deliver a newbuild on time or at all because of: work stoppages or other hostilities, political, economic or other disturbances that disrupt the operations of the shipyard,

- work stoppages or other hostilities, political, economic including as a result of 2019-nCoV;
- ~ quality or engineering problems;
- ~ bankruptcy or other financial crisis of the shipyard;
- ~ a backlog of orders at the shipyard;
- ~ disputes between the Company and the shipyard regarding contractual obligations;
- ~ weather interference or catastrophic events, such as major earthquakes or fires;
- ~ our requests for changes to the original vessel specifications; or
- shortages of or delays in the receipt of necessary construction materials, such as steel, or equipment, such as main engines, electricity generators and propellers.

A third-party seller could fail to deliver a second-hand vessel on time or at all because of:

- ~ bankruptcy or other financial crisis of the third-party seller;
- ~ quality or engineering problems;
- ~ disputes between the Company and the third-party seller regarding contractual obligations; or
- ~ weather interference or catastrophic events, such as major earthquakes or fires.

In addition, we may seek to terminate or novate a vessel acquisition contract due to market conditions, financing limitations or other reasons. The outcome of contract termination or novation negotiations may require us to forego deposits on construction or acquisition, as applicable, and pay additional cancellation fees. In addition, where we have already arranged a future charter with respect to the terminated contract, we may incur liabilities to such charter counterparty depending on the terms of such charter.

During periods in which charter rates are high, vessel values generally are high as well, and it may be difficult to consummate vessel acquisitions or enter into newbuild contracts at favorable prices. During periods when charter rates are low, we may be unable to fund the acquisition of vessels, whether through lending or cash on hand. For these reasons, we may be unable to execute our growth plans or avoid significant expenses and losses in connection with our future growth efforts.

As we expand our business, we will need to improve or expand our operations and financial systems, staff and crew; if we cannot improve these systems or recruit suitable employees, our performance may be adversely affected.

Our current operating and financial systems may not be adequate as we implement our plan to expand the size of our fleet, and our Managers' attempts to improve those systems may be ineffective. In addition, as we expand our fleet, we will have to rely on our Managers to recruit additional seafarers and shoreside administrative and management personnel. Our Managers may not be able to continue to hire suitable employees or a sufficient number of employees as we expand our fleet. If our Managers' unaffiliated crewing agents encounter business or financial difficulties, we may not be able to adequately staff our vessels. We may also have to increase our customer base to provide continued employment for most of our new vessels. If we are unable to operate our financial systems, our Managers are unable to operate our operations systems effectively or recruit suitable employees in sufficient numbers or we are unable to increase our customer base as we expand our fleet, our performance may be adversely affected.

Unless we set aside reserves for vessel replacement, at the end of a vessel's useful life, our revenue will decline, which would adversely affect our cash flows and income.

As of March 18, 2022, the vessels in our current fleet had an average age of 10.4 years. Unless we maintain cash reserves for vessel replacement, we may be unable to replace the vessels in our fleet upon the expiration of their useful lives. We estimate the useful life of our vessels to be 25 years from the date of initial delivery from the shipyard. We estimate the useful life of our second-hand vessels to be 25 years from the date of built. Our cash flows and income are dependent on the revenues we earn by chartering our vessels to customers. If we are unable to replace the vessels in our fleet upon the expiration of their useful lives, our business, financial condition and results of operations will be materially adversely affected. Any reserves set aside for vessel replacement would not be available for other cash needs or dividends.

contractual obligations; earthquakes or fires; ns; or ction materials, such as steel, or equipment, such as main e

n time or at all because of: ;

garding contractual obligations; or earthquakes or fires.



Our ability to obtain financing on favorable terms and the deterioration of the global banking markets may adversely impact our business. If economic conditions globally continue to be volatile, it could impede our operations.

Although capital markets have improved since 2008, when banks and other financial institutions active in the shipping industry became increasingly unwilling to provide credit, the shipping industry remains negatively affected by the scarcity of credit and the cost of financing has increased. Financing institutions have increased interest rate margins or even ceased funding for certain shipping companies. Furthermore, vessels older than 15 years old may not be financed by banks and other financial institutions at all. Any further deterioration of the global banking markets may decrease the availability of financing or refinancing on acceptable terms when needed, and we may be unable to meet our debt obligations as they become due.

Despite the stabilization of growth in China as reflected in the 8.1% global gross domestic product ("GDP") increase for 2021, a 4.4% and 3.8% global GDP forecasted increase for 2022 and 2023, respectively, and the projected economic growth in the U.S. and the E.U. with a forecast for 4.0% and 3.9% GDP growth for 2022, respectively, any adverse developments in relation to trade war, Ukraine conflict or 2019-nCoV may affect credit markets globally and increase volatility of global economic conditions which could impede our results of operations and financial condition.

If we are unable to obtain additional secured indebtedness, we may be unable to refinance our existing indebtedness and may not be able to finance a fleet replacement and expansion program in the future, any of which would have a material adverse effect on our business, financial condition and results of operations.

Global financial markets and economic conditions have been volatile. Future financing and investing activities may involve refinancing of certain existing debt near or upon maturity and the financing of future fleet replacement and expansion. Our ability to refinance existing indebtedness, or to access the capital markets for future offerings may be limited by our financial condition at the time of any such financing or offering, including the actual or perceived credit quality of our charterers and the market value of our fleet, as well as by adverse market conditions resulting from, among other things, general economic conditions, weakness in the financial markets and contingencies and uncertainties that are beyond our control. To the extent that we are unable to enter into new credit facilities and obtain such additional secured indebtedness on terms acceptable to us, we will need to find alternative financing. In addition, we may also be liable for other damages for breach of contract. A failure to satisfy our financial commitments could result in the acceleration of our indebtedness and foreclosure on our vessels. Such events, if they occurred, would adversely affect our business, financial condition and results of operations.

The aging of our fleet and our acquisitions of second-hand vessels may result in increased operating costs in the future, which could adversely affect our ability to operate our vessels profitably.

In general, the costs to maintain a vessel in good operating condition increase with the age of the vessel. As of March 18, 2022, the average age of the vessels in our current fleet was 10.4 years. As our vessels age, they may become less fuel and energy efficient and more costly to maintain and will not be as advanced as more recently constructed vessels due to improvements in design and engine technology. Rates for cargo insurance, paid by charterers, also increase with the age of a vessel, making older vessels less desirable to charterers. Governmental regulations, safety or other equipment standards related to the age of vessels may require expenditures for alterations, or the addition of new equipment, to our vessels and may restrict the type of activities in which our vessels may engage, which could adversely affect our ability to operate our vessels profitably. As our vessels age, market conditions may not justify those expenditures or enable us to operate our vessels profitably during the remainder of their useful lives.

Twenty vessels in our fleet were over ten years old as of December 31, 2021. We may encounter higher operating and maintenance costs due to the age and condition of those vessels. In addition, if in the future we acquire additional second-hand vessels, such vessels may develop unexpected mechanical and operational problems despite adherence to regular survey schedules and proper maintenance. We cannot obtain the same knowledge about the condition of a second-hand vessel compared to a newbuild through the performed inspection prior to the purchase of such second-hand vessel nor about the cost of any required (or anticipated) repairs that we would have had if this vessel had been built for and operated exclusively by us. We will have the benefit of warranties on newly constructed vessels; we may not receive the benefit of warranties on second-hand vessels.

Due to our lack of vessel diversification, adverse developments in the drybulk transportation business could adversely affect our business, financial condition and operating results.

We derive all our revenues exclusively from our business operations in the drybulk transportation industry, unlike other shipping companies which have vessels that carry liquefied gas, crude oil and oil products. Since we depend exclusively on the transport of drybulk, an adverse market development in the drybulk sector of the transportation industry could therefore have a stronger impact on our business, results of operations, cash flows and financial condition, than if we had multiple sources of revenues, lines of businesses or types of assets.

Uncertainty regarding the LIBOR due to changes in the reporting practices, the method in which LIBOR is determined or the use of alternative reference rates, such as the SOFR, may adversely impact our indebtedness under our credit and loan facilities, which would have a material adverse effect on our business, financial condition and results of operations.

In July 2017, the U.K. Financial Conduct Authority ("FCA") announced that it would phase out LIBOR as a benchmark by the end of 2021. In March 2021, the FCA and ICE Benchmark Administration Limited (the administrator of LIBOR) announced that all LIBOR settings would either cease to be published by any benchmark administrator, or no longer be representative immediately after December 31, 2021 for all GBP, EUR, CHF and JPY LIBOR rates and one-week and two-month USD LIBOR settings, and immediately after June 30, 2023 for overnight and one, three, six and twelve-month USD LIBOR settings. As of January 1, 2022, publication of one-week and two-month USD LIBOR has ceased, and regulated U.S. financial institutions are no longer permitted

to enter into new contracts referencing any LIBOR settings.

The Alternative Reference Rates Committee (the "ARRC"), a committee convened by the Federal Reserve Board and the Federal Reserve Bank of New York, has proposed replacing USD LIBOR with SOFR, a new index based on trading in overnight repurchase agreements. The methodology of calculating SOFR is different to that of LIBOR, as SOFR is calculated using short-term repurchase agreements backed by U.S. Treasury securities and is backward looking, while LIBOR is an estimated forward-looking rate and relies, to some degree, on the expert judgment of submitting panel members. In addition since SOFR is a secured rate backed by government securities, it does not take into account bank credit risk (as is the case with LIBOR). SOFR also may be more volatile than LIBOR. In July 2021, the ARRC formally recommended the use of forward-looking term rates based on SOFR published by CME Group (the "Term SOFR") on commercial loans. While Term SOFR matches more closely the term structure and forward-looking features of LIBOR, as a calculation based on a secured overnight financing rate it still does not match the credit risk-sensitive nature of LIBOR as an unsecured term rate. It still remains in question which form of SOFR will be adopted as a LIBOR replacement.

At this time, we are not able to accurately predict whether SOFR will become the most prevalent alternative reference rate in the market. Additionally, it is difficult to predict whether and to what extent banks will continue to provide LIBOR submissions to the administrator of rate quotes for the USD LIBOR rates that have not already been discontinued or, if they do, whether such rates will be representative of the underlying market or economic reality before they are scheduled to be discontinued on June 30, 2023 or whether any additional reforms to LIBOR may be enacted in the U.K. Furthermore, there is no guarantee that a transition from LIBOR to an alternative reference interest rate will not result in financial market disruptions or significant increases in benchmark rates, or borrowing costs to borrowers, any of which could have an adverse effect on our business, financial condition and results of operations.

The vast majority of our credit and loan facilities are based on LIBOR. All of our LIBOR-based credit and loan facilities that mature after June 30, 2023 will be converted to refer to a replacement rate. If our LIBOR-based borrowings are converted to SOFR, the differences between LIBOR and SOFR, plus the recommended spread adjustment, could result in higher interest costs than if LIBOR remained available, which could have a material adverse effect on our operating results, cash flows, financial condition, and ability to pay dividends. Our financial instruments may require changes to documentation as well as enhancements and modifications to systems, controls, procedures and models, which could present operational and legal challenges for us and counterparties. There can be no assurance that we will be able to modify all existing financial instruments before the discontinuation of LIBOR. If such financial instruments are not remediated to provide a method for transitioning from LIBOR to an alternative reference rate, the New York state LIBOR legislation and federal legislation related to the LIBOR transition may provide statutory solutions to implement an alternative reference rate and provide legal protection against litigation. Any of these proposals or consequences could have a material adverse effect on our financing costs, and as a result, our financial condition, operating results and cash flows.

We continue to monitor developments in the LIBOR transition and the proposed federal legislation related to the LIBOR transition to facilitate an orderly transition away from the use of LIBOR.

We are and will be exposed to floating interest rates and may selectively enter into interest rate derivative contracts, which can result in higher than market interest rates and charges against our income.

The loans under our credit facilities are generally advanced at a floating rate based on LIBOR, which is volatile and can affect the amount of interest payable on our debt, and which, in turn, could have an adverse effect on our earnings and cash flow. In order to manage our exposure to interest rate fluctuations, we may, from time to time, use interest rate derivatives to effectively fix some of our floating rate debt obligations. As of March 18, 2022, we do not have any interest rate hedging arrangements in place. Our financial condition could be materially adversely affected at any time that we have not entered into interest rate hedging arrangements we may enter into in the future. Moreover, even if we have entered into interest rate swaps or other derivative instruments for purposes of managing our interest rate exposure, our hedging strategies may not be effective and we may incur substantial losses. The use of interest rate derivatives may affect our results through mark to market valuation of these derivatives, while adverse movements in interest rate derivatives may require us to post cash as collateral, which may impact our liquidity.

Entering into swaps and derivatives transactions is inherently risky and presents various possibilities for incurring significant losses. The derivatives strategies that we employ in the future may not be successful or effective, and we could, as a result, incur substantial additional interest costs. The effectiveness of interest rate derivative contracts may also be impacted by the transition from LIBOR to SOFR or other alternative rates.

Because we generate substantially all of our revenues in U.S. dollars but incur a material portion of our expenses in other currencies, including our management fees and investments in Scrubbers and BWTS, and also incur a material portion of our indebtedness and our capital expenditure requirements in other currencies, exchange rate fluctuations could have a material adverse effect on our business, financial condition and results of operations.

We generate substantially all of our revenues in U.S. dollars, but in 2021 we incurred approximately 27.3% of our vessel operating expenses in currencies other than the U.S. dollar, of which 60.1% was denominated in Euros. In addition, we incurred the majority of our management fees in Euros, and this will continue in the future. In February 2022, one of our subsidiaries issued a non-amortising unsecured bond in the amount of €100,000,000, which is listed in the Athens Stock Exchange (the "Bond"). The Bond is guaranteed by us and pays a coupon of 2.95% on a semi-annual basis. The Bond matures in February 2027 and may be redeemed at our option in part or in full after February 2024, subject to the payment of a premium ranging from 1.5% to 0.5% of the redeemed amount depending on the timing of the redemption. We have not entered into any arrangements to hedge the currency risk arising from either the coupon payments or the Bond redemption. As of December 31, 2021, all of our secured indebtedness 20

was denominated in U.S. dollars, as well as the amounts due under the contracts for the acquisition of the nine newbuild vessels currently in our orderbook. We have historically entered into shipbuilding contracts and purchase of vessels whereby part of the contract price was payable in Japanese yen and Singapore dollars. Also, new credit facilities and financing agreements, purchase of vessels or newbuild contracts may be denominated in or permit conversion into currencies other than the U.S. dollar. The use of different currencies could lead to fluctuations in our net income due to changes in the value of the U.S. dollar relative to other currencies, in particular the Euro and the Japanese yen. We have not hedged our overall currency exposure, and, as a result, our results of operations and financial condition, denominated in U.S. dollars, and our ability to pay dividends, could suffer.

Restrictive covenants in our existing credit facilities and financing agreements including our Bond, impose, and any future credit facilities and financing agreements will impose, financial and other restrictions on us, and any breach of these covenants could result in the acceleration of our indebtedness and foreclosure on our vessels.

We have substantial indebtedness. As of December 31, 2021, we had \$360.3 million outstanding under our credit facilities and financing agreements.

Our existing credit facilities and financing agreements impose, and any future credit facility and financing agreement will impose, operating and financial restrictions on us. These restrictions generally limit our ability to, among other things:

- ~ pay dividends if an event of default has occurred and is continuing or would occur as a result of the payment of such dividend:
- ~ enter into certain long-term charters without the lenders' consent;
- incur additional indebtedness, including through the issuance of guarantees;
- ~ change the flag, class or management of the vessel mortgaged under such facility or terminate or materially amend the management agreement relating to such vessel;
- create liens on their assets;
- ~ make loans:
- ~ make investments:
- ~ make capital expenditures:
- ~ undergo a change in ownership or control or permit a change in ownership and control of our Managers;
- ~ sell the vessel mortgaged under such facility; and
- ~ change our chief executive officer.

Therefore, we may need to seek permission from our lenders in order to engage in some corporate actions. Our lenders' interests may be different from ours, and we cannot guarantee that we will be able to obtain our lenders' permission when needed. This may limit our ability to pay dividends to our shareholders, finance our future operations or pursue business opportunities.

Certain of our existing credit facilities require our subsidiaries to maintain financial ratios and satisfy financial covenants. Depending on the credit facility, certain of our subsidiaries are subject to financial ratios and covenants requiring that these subsidiaries:

- ~ ensure that the market value of the vessel mortgaged under the applicable credit facility, determined in accordance with the terms of that facility, does not fall below 105%, 115%, 120% or 135%, as the case may be (the "Minimum Value Covenant"):
- ~ maintain at all times a minimum cash balance per vessel with the respective lender from \$200,000 to \$500,000 as the case may be; and
- ~ ensure that we comply with certain financial covenants under the guarantees described below.

In addition, under our loan agreements or under guarantees we have entered into with respect to certain of our subsidiaries' credit facilities including our Bond, we are subject to financial covenants. Depending on the facility, these financial covenants include the following as of March 18, 2022:

- ~ our total consolidated liabilities divided by our total consolidated assets (based on the market value of all vessels owned or leased on a finance lease taking into account their employment, and the book value of all other assets), must not exceed 85% (the "Consolidated Leverage Covenant");
- ~ our total consolidated assets (based on the market value of all vessels owned or leased on a finance lease taking into account their employment, and the book value of all other assets) less our total consolidated liabilities must not be less than \$150 million (the "Net Worth Covenant");
- ~ our ratio of its EBITDA over consolidated interest expense must not be less than 2.0:1, on a trailing 12 months' basis (the "EBITDA Covenant"):
- ~ a minimum of 30% or 35%, as the case may be, of our voting and ownership rights shall remain directly or indirectly beneficially owned by the Hajioannou family for the duration of the relevant credit facilities and in the case of one facility, Polys Hajioannou is required to beneficially hold a minimum of 20% of the voting and ownership rights (the "Control Covenant"): and
- ~ payment of dividends is subject to no event of default having occurred and be continuing or would occur as a result of the payment of such dividends.

Failure to meet our payment and other obligations or to maintain compliance with the applicable financial covenants could lead to defaults under our secured credit facilities. Our lenders could then accelerate our indebtedness and foreclose on the vessels in our fleet securing those credit facilities. The loss of these vessels would have a material adverse effect on our business, financial condition and results of operations.

on a number of factors. Our board of directors may not declare dividends in the future.

We have declared a cash dividend of \$0.05 per share of Common Stock payable which was paid on March 28, 2022 to shareholders of record on March 21, 2022. This is the first dividend we have paid on our shares of Common Stock since August 2015. The declaration and payment of future dividends, if any, will always be subject to the discretion of the Board of Directors of the Company. There is no guarantee that the Company's Board of Directors will determine to issue cash dividends in the future. The timing and amount of any dividends declared will depend on, among other things: (i) the Company's earnings, fleet employment profile, financial condition and cash requirements and available sources of liquidity; (ii) decisions in relation to the Company's growth, fleet renewal and leverage strategies; (iii) provisions of Marshall Islands and Liberian law governing the payment of dividends; (iv) restrictive covenants in the Company's existing and future debt instruments; and (v) global economic and financial conditions. Therefore, we might continue not paying dividends on our shares of Common Stock in the future.

There may be a high degree of variability from period to period in the amount of cash, if any, that is available for the payment of dividends based upon, among other things:

- ~ the rates we obtain from our charters as well as the rates obtained upon the expiration of our existing charters;
- the level of our operating costs:
- ~ the level of our general and administrative costs;
- ~ the number of unscheduled off-hire days and the timing of, and number of days required for, scheduled drydocking of our ships;
- ~ vessel acquisitions and related financings;
- ~ level of indebtedness:
- ~ restrictions in our loan and credit facilities and in any future debt facilities;
- ~ prevailing global and regional economic and political conditions;
- ~ the effect of governmental regulations and maritime self-regulatory organization standards on the conduct of our business;
- ~ the amount of cash reserves established by our board of directors; and
- ~ restrictions under Marshall Islands and Liberian law.

We may incur expenses or liabilities or be subject to other circumstances in the future that reduce or eliminate the amount of cash that we have available for distribution as dividends, if any. Our growth and fleet renewal strategies contemplate that we will finance the acquisition of our contracted newbuilds or selective acquisitions of second-hand vessels through a combination of cash on hand, our operating cash flow and debt financing or equity financing. If financing is not available to us on acceptable terms, our board of directors may decide to finance or refinance such acquisitions with a greater percentage of cash from operations to the extent available, which would reduce or even eliminate the amount of cash available for the payment of dividends. We may also enter into other agreements that will restrict our ability to pay dividends.

Under the terms of certain of our existing credit facilities, we are not permitted to pay dividends if an event of default has occurred and is continuing or would occur as a result of the payment of such dividend. We expect that any future credit facilities will also have restrictions on the payment of dividends. In addition, cash dividends on our Common Stock are subject to the priority of dividends on the 2,297,504 outstanding shares of Series C Preferred Shares and 3,195,050 outstanding shares of Series D Preferred Shares as of December 31, 2021.

The laws of the Republic of Liberia and of the Republic of the Marshall Islands, where our vessel-owning subsidiaries are incorporated, generally prohibit the payment of dividends other than from surplus or net profits, or while a company is insolvent or would be rendered insolvent by the payment of such a dividend. Our subsidiaries may not have sufficient funds, surplus or net profits to make distributions to us. In addition, under guarantees we have entered into with respect to certain of our subsidiaries' existing credit and loan facilities, we are subject to financial and other covenants, which may limit our ability to pay dividends. We also may not have sufficient surplus or net profits in the future to pay dividends.

The amount of cash we generate from our operations may differ materially from our net income or loss for the period, which will be affected by non-cash items. We may incur other expenses or liabilities that could reduce or eliminate the cash available for distribution as dividends. As a result of these and the other factors mentioned above, we may pay dividends during periods when we record losses and may not pay dividends during periods when we record net income.

We are a holding company and we depend on the ability of our subsidiaries to distribute funds to us in order to make dividend payments.

We are a holding company and our subsidiaries, which are all wholly-owned by us, conduct all of our operations and own all of our operating assets. We have no significant assets other than the equity interests in our wholly-owned subsidiaries and cash and cash equivalents held by us. As a result, our ability to make dividend payments depends on our subsidiaries and their ability to distribute funds to us. The ability of a subsidiary to make these distributions could be affected by a claim or other action by a third party, including a creditor, and the laws of the Republic of Liberia, the Republic of the Marshall Islands where our vessel-owning subsidiaries are incorporated, and of the Republic of Cyprus, where one of our subsidiaries, the holding company of four of our vessel-owning subsidiaries, is incorporated, which regulate the payment of dividends by companies. If we are unable to obtain funds from our subsidiaries, our board of directors may exercise its discretion not to declare or pay dividends.

We depend on our Managers to operate our business and our business could be harmed if our Managers fail to perform their services satisfactorily.

The declaration and payment of dividends will always be subject to the discretion of our board of directors and will depend

Pursuant to our management agreements with our Managers (the "Management Agreements"), our Managers provide us with technical, administrative and commercial services (including vessel maintenance, crewing, purchasing, shipyard supervision, insurance, assistance with regulatory compliance, financial services and office space) and our executive officers. Our operational success depends significantly upon our Managers' satisfactory performance of these services. Our business would be harmed if our Managers failed to perform these services satisfactorily. In addition, if either of the Management Agreements were to be terminated, expire or if their terms were to be altered, our business could be adversely affected, as we may not be able to immediately replace such services, and even if replacement services were immediately available, the terms offered could be less favorable than those under our Management Agreements.

Our ability to compete for and enter into charters and to expand our relationships with our existing charterers will depend largely on our relationship with our Managers and their reputation and relationships in the shipping industry. If our Managers suffer material damage to their reputation or relationships, it may harm our ability to:

- ~ renew existing charters upon their expiration;
- obtain new charters:
- ~ successfully interact with shipyards during periods of shipyard construction constraints;
- obtain financing on commercially acceptable terms;
- ~ maintain satisfactory relationships with our charterers and suppliers; and
- successfully execute our business strategies.

If our ability to do any of the things described above is impaired, it could have a material adverse effect on our business, financial condition and results of operations.

Although we may have rights against our Managers if they default on their obligations to us, investors in us will have no recourse against our Managers.

Our Managers are permitted to provide certain management services to affiliates and third parties under the specific restrictions of our Management Agreements. Although our Managers are required to provide preferential treatment to our vessels with respect to chartering arrangements under the Management Agreements, our Managers' time and attention may be diverted from the management of our vessels in such circumstances. Further, we will need to seek approval from our lenders to change our Managers.

Management fees are payable to our Managers regardless of our profitability, which could have a material adverse effect on our business, financial condition and results of operations.

Pursuant to our Management Agreements, we pay our Managers a daily ship management fee of €875 per vessel and Safe Bulkers Management an annual ship management fee of €3.5 million for providing commercial, technical and administrative services (see the section entitled "Item 5. Operating and Financial Review and Prospects - A. Operating Results - General and Administrative Expenses" for more information). In addition, we pay our Managers certain commissions and fees with respect to vessel purchases, sales and newbuilds. The management fees do not cover expenses such as voyage expenses, vessel operating expenses, maintenance expenses, crewing costs, insurance premiums, commissions and certain company administration expenses such as directors' and officers' liability insurance, legal and accounting fees and other similar company administration expenses, which are reimbursed or paid by us. The management fees are payable whether or not our vessels are employed, and regardless of our profitability, and we have no ability to require our Managers to reduce the management fees if our profitability decreases, which could have a material adverse effect on our business, financial condition and results of operations. The latest expiration date of the Management Agreements with our Managers is May 2027. We expect to enter into new agreements with the Managers upon their expiration; however, the terms upon which the new management agreements will be entered into are unknown at this time and may be less favorable to the Company than those currently in place.

Both of our Managers are privately held companies, and there is little or no publicly available information about them; an investor could have little advance warning of problems affecting our Managers that could have a material adverse effect on us.

The ability of our Managers to continue providing services for our benefit will depend in part on their own financial strength. Circumstances beyond our control could impair our Managers' financial strength. Because our Managers are privately held, it is unlikely that information about their financial strength would become public or available to us prior to any default by our Managers under the Management Agreements. As a result, we may, and our investors might, have little advance warning of problems that affect our Managers, even though those problems could have a material adverse effect on us.

Our chief executive officer also controls our Managers, which could create conflicts of interest between us and our Managers.

Our chief executive officer, Polys Hajioannou, controls both of our Managers. Polys Hajioannou, directly and through entities controlled by him, owns approximately 39.77% of our outstanding Common Stock as of March 18, 2022 (see "Item 7. Major Shareholders and Related Party Transactions—A. Major Shareholders" for more information). These relationships could create conflicts of interest between us, on the one hand, and our Managers, on the other hand. These conflicts may arise in connection with the chartering, purchase, sale and operation of the vessels in our fleet versus vessels owned or chartered-in by other companies affiliated with our Managers or our chief executive officer. To the extent we elect not to exercise our right of first refusal with respect to any drybulk vessel that may be acquired by companies affiliated with our chief executive officer, such companies could acquire and operate such drybulk vessels in competition with us. In addition, although under our Management Agreements our Managers will be required to first provide us any chartering opportunities in the drybulk sector, our Managers are not prohibited from giving preferential treatment

While we adhere to high standards of evaluating related party transactions, agreements between us and other affiliated entities may be challenged as less favorable than agreements that we could obtain from unaffiliated third parties.

We have entered into various transactions with Mr. Hajioannou, our Chairman and Chief Executive Officer, and entities controlled by and/or affiliated with Mr. Hajioannou. For example, in 2017, we sold one drybulk vessel to an entity owned by Mr. Hajioannou. While we believe this transaction was properly evaluated and approved by an independent special committee of our board of directors, certain terms related to the transaction, including price, may be challenged to be on terms that are less favorable to us than terms that would have otherwise been agreed upon with unaffiliated third-parties. Future transactions with Mr. Hajioannou and entities controlled by and/or affiliated with Mr. Hajioannou may undergo scrutiny by our shareholders, the media or others and result in a challenge of the terms associated with any such transaction.

Our business depends upon certain employees who may not necessarily continue to work for us; if such employees were no longer to be affiliated with us, our business, financial condition and results of operation could suffer.

Our future success depends, to a significant extent, upon our chief executive officer, Polys Hajioannou, and certain other members of our senior management and of our Managers. Polys Hajioannou has substantial experience in the drybulk shipping industry and for 33 years has worked with us, our Managers and their predecessor. He and other members of our senior management and of our Managers manage our business and their performance is crucial to the execution of our business strategies and to the growth and development of our business. If these individuals were no longer to be affiliated with us or our Managers, or if we were to otherwise cease to receive advisory services from them, we may be unable to recruit other employees with equivalent talent and experience, and our business and financial condition could suffer. We do not maintain, and do not intend to maintain, "key man" life insurance on any of our executive officers.

The provisions in our restrictive covenant arrangements with our chief executive officer and certain entities affiliated with him restricting their ability to compete with us, like restrictive covenants generally, may not be enforceable.

Our chief executive officer, Polys Hajioannou, and certain entities affiliated with him have entered into restrictive covenant agreements with us under which they are precluded from competing with us during either (i) with respect to Polys Hajioannou, the term of his service with us as executive and director and for one year thereafter, or (ii) with respect to entities affiliated with Polys Hajioannou, during the term of the Management Agreements and for one year following the termination of both Management Agreements, in each case subject to certain exceptions. Courts generally do not favor the enforcement of such restrictions, particularly when they involve individuals and could be construed as infringing on such individuals' ability to be employed or to earn a livelihood. Our ability to enforce these restrictions, should it ever become necessary, will depend upon the circumstances that exist at the time enforcement is sought. A court may not enforce the restrictions as written by way of an injunction and we may not necessarily be able to establish a case for damages as a result of a violation of the restrictive covenants.

Our vessels call on ports located in Iran and Syria, which are identified by the United States government as state sponsors of terrorism and are subject to United States economic sanctions, which could be viewed negatively by investors and adversely affect the trading price of our Common Stock and Preferred Shares.

From time to time, vessels in our fleet have called and/or may call on ports located in countries identified by the United States government as state sponsors of terrorism and subject to United States economic sanctions. From January 1, 2005 through December 31, 2011, vessels in our fleet made 20 calls on ports in Iran and three calls on ports in Syria out of a total of 2,327 calls on worldwide ports. From January 1, 2012 through December 31, 2015, vessels in our fleet did not make any calls on ports in Iran or Syria. From January 1, 2016 through December 31, 2016, vessels in our fleet made three calls on ports in Iran and no calls on ports in Syria out of a total of 750 calls on worldwide ports. From January 1, 2017 through December 31, 2017, vessels in our fleet made four calls on ports in Iran and no calls on ports in Syria out of a total of 712 calls on worldwide ports. From January 1, 2018 through December 31, 2018, vessels in our fleet made five calls on ports in Iran and no calls on ports in Syria out of a total of 731 calls on worldwide ports. From January 1, 2019 through December 31, 2019, vessels in our fleet made ten calls on ports in Iran and no calls on ports in Syria out of a total of 773 calls on worldwide ports. From January 1, 2020 through December 31, 2020, vessels in our fleet did not make any calls on ports in Iran and Syria out of a total of 809 calls made on worldwide ports. From January 1, 2021 through December 31, 2021, vessels in our fleet did not make any calls on ports in Iran and Syria out of a total of 680 calls made on worldwide ports. Iran and Syria are identified by the United States government as state sponsors of terrorism. Although these designations and controls do not prevent our vessels from making calls on ports in these countries, potential investors could view such port calls negatively, which could adversely affect our reputation and the market for our Common Stock. Investor perception of the value of our Common Stock may be adversely affected by the consequences of war, the effects of terrorism, civil unrest and governmental actions in these and surrounding countries.

Our policy is for our vessels to avoid making calls on ports in Iran and Syria unless, in the case of Iran, the charterer represents to us that the cargo is not in contravention with any E.U., U.S. or United Nation sanctions and the export of such cargo has been authorized by the Office of Foreign Assets Control of the U.S. Department of the Treasury.

If our vessels call on ports located in countries that are subject to sanctions and embargoes imposed by the U.S. or other governments, it could adversely affect our reputation and the market for our shares. The U.S. government and other authorities have made certain countries subject to certain sanctions and embargoes or have identified countries or other authorities as state sponsors of terrorism. From time to time, on charterers' instructions, our vessels may call on ports located in such countries. Sanctions and embargo laws and regulations vary in their application, as they do not all apply to the same covered persons or proscribe the same activities, and such sanctions and embargo laws and regulations may be amended or strengthened over time.In addition, charterers and other parties that we have previously entered into contracts with regarding our vessels may be affiliated with persons or entities that are now or may become the subject of sanctions imposed by the U.S. government, the E.U. and/or other international bodies. If we determine that such sanctions require us to terminate existing contracts or if we are found to be in violation of such sanctions, we may suffer reputational harm and our results of operations may be adversely affected. Although we believe that we have been in compliance with all applicable sanctions and embargo laws and regulations, and intend to maintain such compliance, there can be no assurance that we will be in compliance in the future, particularly as the scope of certain laws may be unclear and may be subject to changing interpretation. Any such violation could result in fines, penalties or other sanctions that could severely impact our ability to access U.S. capital markets and conduct our business and could result in some investors deciding, or being required, to divest their interest, or not to invest, in our securities. For example, certain institutional investors may have investment policies or restrictions that prevent them from holding securities of companies that have contracts with countries identified by the U.S. government as state sponsors of terrorism. Additionally, some investors may decide to divest their interest, or not to invest, in our company simply because we do business with companies that do business in sanctioned countries. The determination by these investors not to invest in, or to divest, our shares may adversely affect the price at which our shares trade. Moreover, our charterers may violate applicable sanctions and embargo laws and regulations as a result of actions that do not involve us or our vessels, and those violations could in turn result in liability for the Company or negatively affect our reputation. In addition, our reputation and the market for our securities may be adversely affected if we engage in certain other activities, such as entering into charters with individuals or entities in countries subject to U.S. sanctions and embargo laws that are not controlled by the governments of those countries, or engaging in operations associated with those countries pursuant to contracts with third-parties that are unrelated to those countries or entities controlled by their governments.

See "Item 4. Information on the Company—B. Business Overview—Disclosure of activities pursuant to Section 13(r) of the U.S. Securities Exchange Act of 1934" for more information.

We are incorporated in the Republic of the Marshall Islands, which does not have a well-developed body of corporate law; therefore, you may have more difficulty protecting your interests than shareholders of a U.S. corporation.

Our corporate affairs are governed by our articles of incorporation, our bylaws and by the Marshall Islands Business Corporations Act ("BCA"). The provisions of the BCA resemble provisions of the corporation laws of a number of states in the United States. However, there have been few judicial cases in the Republic of the Marshall Islands interpreting the BCA. The rights and fiduciary responsibilities of directors under the laws of the Republic of the Marshall Islands are not as clearly established as the rights and fiduciary responsibilities of directors under statutes or judicial precedent in existence in certain United States jurisdictions. The rights of shareholders of companies incorporated in the Republic of the Marshall Islands may differ from the rights of shareholders of companies incorporated in the United States. While the BCA provides that it is to be interpreted according to the non-statutory laws of the State of Delaware and other states with substantially similar legislative provisions, there have been few, if any, court cases interpreting the BCA in the Republic of the Marshall Islands and we cannot predict whether Marshall Islands courts would reach the same conclusions as United States courts. Thus, you may have more difficulty in protecting your interests in the face of actions by our management, directors or controlling shareholders than would shareholders of a corporate law area.

It may be difficult to serve us with legal process or enforce judgments against us, our directors or our management.

We are incorporated under the laws of the Republic of the Marshall Islands, and our Managers' business is operated primarily from their offices in Limassol, Cyprus and Athens, Greece. In addition, a majority of our directors and officers are or will be non-residents of the United States, and all of our assets and a substantial portion of the assets of these non-residents are located outside the United States. As a result, it may be difficult or impossible for you to bring an action against us or against these individuals in the United States if you believe that your rights have been infringed under the securities laws or otherwise. You may also have difficulty enforcing, both within and outside of the United States, judgments you may obtain in the United States federal or state securities laws. There is also substantial doubt that the courts of the Republic of the Marshall Islands, the Republic of Cyprus or Greece would enter judgments in original actions brought in those courts predicated on United States federal or state securities laws.

We may be subject to lawsuits for damages and penalties.

The nature of our business exposes us to the risk of lawsuits for damages or penalties relating to, among other things, personal injury, property casualty and environmental contamination. From time to time, we may be subject to legal proceedings and claims in the ordinary course of business, principally personal injury and property casualty claims. We expect that these claims would be covered by insurance, subject to customary deductibles. However, such claims, even if lacking merit, could result in the expenditure of significant financial and managerial resources.

Regulatory and legal risks as a result of our global operations could have a material adverse effect on our business, results of operations and financial conditions. Our global operations increase both the number and the level of complexity of U.S. or foreign laws and regulations applicable to us. These laws and regulations include international labor laws; U.S. laws such as the FCPA and other laws and regulations established by the Office of Foreign Assets Control; local laws such as the U.K. Bribery Act 2010; data privacy requirements like the European General Data Protection Regulation, enforceable as of May 25, 2018; and the E.U.-U.S. Privacy Shield Framework, adopted by the European Commission on July 12, 2016. We may inadvertently breach some provisions of those laws and regulations which could result in cease of business activities, criminal sanctions against us, our officers or our employees, fines and materially damage our reputation. In addition, detecting, investigating and resolving such cases of actual or alleged violations may be expensive and time consuming for our senior management.

Our costs of operating as a public company are significant, and our management is required to devote substantial time to complying with public company regulations.

We have significant legal, accounting and compliance expenses in order to comply with the reporting requirements of the Securities Exchange Act of 1934, as amended (the "Exchange Act"), the Securities Act of 1933, as amended, and the other rules and regulations of the SEC, including the Sarbanes-Oxley Act of 2002. Compliance with certain corporate governance requirements and financial reporting obligations, such as the systems and processes evaluation and testing of our internal control over financial reporting, which allow management to report on the effectiveness of our internal control over financial reporting, as required by Section 404 of Sarbanes-Oxley Act of 2002, is time consuming for our management and increases legal and compliance costs. If we fail to maintain an effective system of internal control over financial reporting, we may not be able to accurately report our financial results which could harm the price of our Common Stock.

Risks Relating to Our Common Stock and Preferred Shares

Polys Hajioannou the largest shareholder of the Company, is able to significantly influence the outcome of matters on which our shareholders are entitled to vote and its interests may be different from yours.

As of March 18, 2022, Polys Hajioannou owns or controls approximately 39.77%, of our outstanding Common Stock (see "*Item* 7. *Major Shareholders and Related Party Transactions – A. Major Shareholders*" for more information). Polys Hajioannou is the largest shareholder of the Company and is able to significantly influence the outcome of matters on which our shareholders are entitled to vote, including the election of our entire board of directors and other significant corporate actions including mergers, sales of assets or other similar transactions. The interests of Polys Hajioannou may be different from yours.

Our status as a foreign private issuer within the rules promulgated under the Exchange Act exempts us from certain requirements of the SEC and NYSE.

We are a "foreign private issuer" within the rules promulgated under the Exchange Act. Under the NYSE listing rules, a foreign private issuer may elect to comply with the practice of its home country and to not comply with certain NYSE corporate governance requirements, including the requirements that (a) a majority of the board of directors consist of independent directors, (b) a nominating and corporate governance committee be established that is composed entirely of independent directors and has a written charter addressing the committee's purpose and responsibilities, (c) a compensation committee be established that is composed entirely of independent directors and has a written charter addressing the committee's purpose and responsibilities, (d) an annual performance evaluation of the nominating and corporate governance and compensation committees be undertaken and (e) the obligation to obtain shareholder approval in connection with certain issuances of authorized stock or the approval of, and material revisions to, equity compensation plans. Moreover, we are not required to comply with certain requirements of the SEC that domestic issuers are required to comply with. including (a) the rules under the Exchange Act requiring the filing with the SEC of guarterly reports on Form 10-Q or current reports on Form 8-K, (b) the sections of the Exchange Act regulating the solicitation of proxies, consents or authorizations in respect of a security registered under the Exchange Act, (c) the provisions of Regulation FD aimed at preventing issuers from making selective disclosures of material information and (d) the sections of the Exchange Act requiring insiders to file public reports of their stock ownership and trading activities and establishing insider liability for profits realized from any "short-swing" trading transaction (i.e., a purchase and sale, or sale and purchase, of the issuer's equity securities within less than six months). Therefore, you will not have the same protections afforded to shareholders of companies that are subject to all NYSE corporate governance requirements or SEC requirements.

For example, in reliance on the foreign private issuer exemption to the NYSE listing rules, a majority of our board of directors may not consist of independent directors; our board's approach may therefore be different from that of a board with a majority of independent directors, and as a result, the management oversight of our Company may be more limited than if we were subject to the NYSE listing rules. Because of these exemptions, investors are not afforded the same protections or information generally available to investors holding shares in public companies organized in the U.S.

See "Item 16G. Corporate Governance" for more information.

Future sales of our Common Stock could cause the market p holders may experience significant dilution.

We may issue additional shares of our Common Stock in the future and our shareholders may elect to sell large numbers of shares held by them from time to time, subject to applicable restrictions and limitations under Rule 144 of the Securities Act.

In April 2011, we issued and sold 5,000,000 shares of Common Stock in a public offering. The gross proceeds of the April 2011 public offering were approximately \$42.0 million. In March 2012, we issued and sold 5,750,000 shares of Common Stock in a public offering. The gross proceeds of the March 2012 public offering were approximately \$37.4 million. In November 2013, we

Future sales of our Common Stock could cause the market price of our Common Stock to decline and our existing share-

issued and sold 5,750,000 shares of Common Stock in a public offering. Concurrently with that public offering, we issued and sold 1,000,000 shares of Common Stock to an entity associated with our chief executive officer, Polys Hajioannou, in a private placement. The gross proceeds of the November 2013 public offering and private placement were approximately \$50.2 million. In December 2016, we issued and sold 15,640,000 shares of Common Stock in a public offering, in which an entity associated with Polys Hajioannou purchased 2,727,272 shares of Common Stock. The gross proceeds of the December 2016 public offering were approximately \$17.2 million. In April 2017, we completed an exchange offer (the "Exchange Offer") for our Series B Cumulative Redeemable Perpetual Preferred Shares, par value \$0.01 per share, liquidation preference \$25.00 per share ("Series B Preferred Shares"), in which we issued an additional 2,212,508 shares of Common Stock to holders of Series B Preferred Shares who tendered such preferred shares in the Exchange Offer.

In November 2018, one of our subsidiaries entered into a memorandum of agreement with an unaffiliated seller to acquire a Japanese-built, dry-bulk Post-Panamax class resale newbuild vessel. We had the option to finance up to 50% of the purchase price of the vessel through the issuance of our Common Stock to the seller. In November 2018, November 2019 and April 2020, we exercised our option and issued 1,441,048, 3,963,964 and 2,951,699 shares of our Common Stock respectively to the seller, to finance the first instalment of \$3.3 million, the second instalment of \$6.6 million and part of the third installment of \$3.3 million, respectively of the purchase price of the vessel.

Sales of a substantial number of shares of our Common Stock in the public market, or the perception that these sales could occur, may depress the market price for our Common Stock. These sales could also impair our ability to raise additional capital through the sale of our equity securities in the future.

Our existing shareholders may also experience significant dilution in the future as a result of any future offering.

We also entered into a registration rights agreement in connection with our initial public offering with Vorini Holdings Inc., one of our principal shareholders, pursuant to which we have granted it and certain of its transferees the right, under certain circumstances and subject to certain restrictions, to require us to register under the Securities Act of 1933, as amended (the "Securities Act"), shares of our Common Stock held by them. Under the registration rights agreement, Vorini Holdings Inc. and certain of its transferees have the right to request us to register the sale of shares held by them on their behalf and may require us to make available shelf registration statements permitting sales of shares into the market from time to time over an extended period. In addition, those persons have the ability to exercise certain piggyback registration rights in connection with registered offerings initiated by us. Registration of such shares under the Securities Act would, except for shares purchased by affiliates, result in such shares becoming freely tradable without restriction under the Securities Act immediately upon the effectiveness of such registration.

The market price of our Common Stock may be adversely affected by sales of substantial amounts of our Common Stock pursuant to our ATM Program.

In August 2020, the Company filed a prospectus supplement with the SEC and entered into a sales agreement (the "Sales Agreement") with a sales agent (the "Sales Agent"), under which we may offer and sell shares of Common Stock from time to time up to aggregate net offering proceeds of \$23.5 million through an ATM Program. In May 2021, the Company filed a supplement to the August 2020 prospectus supplement and increased its potential net offering proceeds under the ATM Program to \$100.0 million. As of December 31, 2021, the Company had offered to sell and had sold 19,417,280 shares of common stock and had received aggregate net offering proceeds of \$71.5 million under the ATM Program. The Company had not offered to sell and has not sold any additional common shares under the ATM Program in the fourth quarter of 2021 or in 2022, as of March 18, 2022.

Subject to certain limitations in the Sales Agreement and compliance with applicable law, we have the discretion to deliver notices to the sales agent at any time throughout the term of the Sales Agreement. The number of shares that are sold by the Sales Agent after delivering a notice will fluctuate based on the market price of the shares of Common Stock during the sales period and limits we set with the Sales Agent. Because the sales of the shares offered hereby are made directly into the market or in negotiated transactions, the prices which we sell these shares will vary and these variations may be significant. Purchasers of the shares we sell, as well as our existing shareholders, will experience significant dilution if we sell shares at prices significantly below the price at which they invested. Furthermore, all of our shares of Common Stock sold in the offering will be freely tradable without restriction or further registration under the Securities Act. As a result of this offering, a substantial number of our shares of Common Stock may be sold in the public market or may cause the perception that these sales could occur, either of, which may cause the market price of our Common Stock to decline. This could make it more difficult for you to sell your shares of Common Stock at a time and price that you deem appropriate and could impair our ability to raise capital through the sale of additional equity securities.

We may adopt share repurchase programs which may affect the market for our Common Stock and Preferred Shares, including affecting our share price or increasing share price volatility.

The Company may, from time to time, repurchase Common Stock or Preferred Shares in the open market, in privately negotiated transactions or otherwise, depending upon several factors, including market and business conditions, the trading price of our Common Stock and other investment opportunities. The repurchase programs may be limited, suspended or discontinued at any time without prior notice. In June 2019, we announced a share repurchase program under which we could, from time to time, purchase up to 5,000,000 shares of Common Stock in the aggregate on the open market. In March 2020, we expanded such share repurchase program to provide for the repurchase of an additional 1,500,000 shares of Common Stock on the open market. In March 2020, we announced a preferred share repurchase program under which we could, from time to time, purchase up to 100,000 shares of each of our Series C Preferred Shares and Series D Preferred Shares on the open market. Repurchases of our Common Stock or Preferred Shares pursuant to any repurchase programs could affect our stock price and increase trading volatility. As of March 18, 2022, we have no active repurchase program for Common Stock or Preferred Shares.

There is no guarantee of a continuing public market for you to resell our common or preferred stock.

Our Common Stock and Preferred Shares trade on the NYSE. We cannot assure you that an active and liquid public market for our Common Stock or Preferred Shares will continue, which would likely have a negative effect on the price of our Common Stock or Preferred Shares, as applicable, and impair your ability to sell or purchase our Common Stock or Preferred Shares, as applicable, when you wish to do so.

If our Common Stock falls below the continued listing standard of \$1.00 per share again or otherwise fails to satisfy any of the NYSE continued listing requirements, and if we are unable to cure such deficiency during any subsequent cure period, our Common Stock could be delisted from the NYSE. If our Common Stock ultimately were to be delisted for any reason, we could face significant material adverse consequences, including:

- ~ limited availability of market quotations for our Common Stock;
- ~ a limited amount of news and analyst coverage for us;
- ~ a decreased ability for us to issue additional securities or obtain additional financing in the future;
- ~ limited liquidity for our shareholders due to thin trading; and
- of our tax exemption under Section 883 of the Internal Revenue Code of 1986, as amended (the "Code").

We have adopted a shareholders rights plan which could make it more difficult for a third-party to acquire us while the plan remains in effect.

We have in effect a shareholders rights plan that is intended to enable all shareholders to realize the long-term value of their investment in the Company and to protect against any person or group from gaining control of the Company through coercive or otherwise unfair takeover tactics. The shareholders rights plan is not intended to deter offers that are fair and otherwise in the best interests of the Company's shareholders. In connection with the Company's adoption of the shareholders rights plan, the Company declared a dividend of one preferred share purchase right (a "Right") for each outstanding share of our Common Stock. The Rights will be exercisable on the earlier of (1) the tenth day after the public announcement that a person or group acquires ownership of 10% or more of the Company's Common Stock without the approval of the Board or (2) the tenth business day (or such later date as determined by the Board) after a person or group announces a tender or exchange offer which would result in that person or group holding 10% or more of the Company's Common Stock. Polys Hajioannou, the Company's Chairman and chief executive officer, and his brother Nicolaos Hadjioannou are excluded persons for purposes of the shareholders rights plan and shares of our Common Stock held by Mr. Hajioannou or Mr. Hadjioannou and entities controlled by and/or affiliated or associated with Mr. Hajioannou or Mr. Hadjioannou or members or their respective families are not subject to the restrictions of the shareholders rights plan.

The Rights also become exercisable if a person or group that already beneficially owns 10% or more of our Common Stock (other than one or more of the excluded persons described above) acquires any additional shares of our Common Stock without the approval of the Board. If the Rights become exercisable, all Rights holders (other than the person or group triggering the Rights) will be entitled to acquire certain of our securities at a substantial discount. The Rights may substantially dilute the stock ownership of a person or group attempting to take over our company without the approval of the Board, and the rights plan could make it more difficult for a third-party to acquire our company or a significant percentage of our outstanding shares of Common Stock, without first negotiating with the Board.

Anti-takeover provisions in our organizational documents and Management Agreements could make it difficult for our shareholders to replace or remove our current board of directors and together with our adoption of a shareholders rights plan could have the effect of discouraging, delaying or preventing a merger or acquisition, which could adversely affect the market price of the shares of our Common Stock.

Several provisions of our articles of incorporation and bylaws could make it difficult for our shareholders to change the composition of our board of directors in any one year, preventing them from changing the composition of our management. In addition, the same provisions may discourage, delay or prevent a merger or acquisition that shareholders may consider favorable. These provisions:

- ~ authorize our board of directors to issue "blank check" preferred stock without shareholder approval;
- ~ provide for a classified board of directors with staggered, three-year terms;
- ~ prohibit cumulative voting in the election of directors;
- authorize the removal of directors only for cause;
- ~ prohibit shareholder action by written consent unless the written consent is signed by all shareholders entitled to vote on the action.
- can be acted on by shareholders at shareholder meetings; and
- tive officer or a majority of our board of directors.

Pursuant to our shareholders rights plan any person that attempts to acquire us without the approval of our board of directors may have their shareholdings substantially diluted.

Each Manager may terminate the applicable Management Agreement prior to the end of its term if there is a change in directors after which at least one of the members of our board of directors is not a continuing director. "Continuing directors" means, as of any date of determination, any member of our board of directors who was (a) a member of our board of directors on May 29, 2018 or (b) nominated for election or elected to our board of directors with the approval of a majority of the directors then in office who were

21

~ loss of preferential tax rates for dividends received by certain non-corporate United States holders, loss of "mark-tomarket" election by United States holders in the event we are treated as a "passive foreign investment company", and loss

35

~ establish advance notice requirements for nominations for election to our board of directors or for proposing matters that

~ provide that special meetings of our shareholders may only be called by the chairman of our board of directors, chief execu-

either directors on May 29, 2018 or whose nomination or election was previously so approved. In the event that either Management Agreement is so terminated, the Company shall pay to Safe Bulkers Management an amount in cash equal to the Management Fees paid or payable to either Manager, in the aggregate, during the 36 months preceding the applicable termination.

These anti-takeover provisions, including the provisions of our shareholders rights plan, could substantially impede the ability of public shareholders to benefit from a change in control and, as a result, may adversely affect the market price of our Common Stock and your ability to realize any potential change of control premium.

The amount of cash we have available for dividends on or to redeem our Preferred Shares will not depend solely on our profitability.

The actual amount of cash we will have available for dividends or to redeem our Preferred Shares will depend on many factors, including the following:

- ~ changes in our operating cash flow, capital expenditure requirements, working capital requirements and other cash needs; ~ restrictions under our existing or future credit facilities or any future debt securities, including existing restrictions under our existing credit facilities on our ability to pay dividends if an event of default has occurred and is continuing or if the payment of the dividend would result in an event of default and restrictions on our ability to redeem securities;
- ~ the amount of any cash reserves established by our board of directors; and
- ~ restrictions under the laws of the Republic of the Marshall Islands, which generally prohibits the payment of dividends other than from surplus (retained earnings and the excess of consideration received for the sale of shares above the par value of the shares) or while a company is insolvent or would be rendered insolvent by the payment of such a dividend.

The amount of cash we generate from our operations may differ materially from our net income or loss for the period, which will be affected by non-cash items, and our board of directors in its discretion may elect not to declare any dividends. As a result of these and the other factors mentioned above, we may pay dividends during periods when we record losses and may not pay dividends during periods when we record net income.

The laws of the Republic of Liberia and of the Republic of the Marshall Islands, where our vessel-owning subsidiaries are incorporated, generally prohibit the payment of dividends other than from surplus or net profits, or while a company is insolvent or would be rendered insolvent by the payment of such a dividend. Our subsidiaries may not have sufficient funds, surplus or net profits to make distributions to us. In addition, under guarantees we have entered into with respect to certain of our subsidiaries' existing credit facilities, we are subject to financial and other covenants, which may limit our ability to pay dividends and redeem the Preferred Shares. These and future agreements may limit our ability to pay dividends on and to redeem the Preferred Shares. We also may not have sufficient surplus or net profits in the future to pay dividends.

Our Preferred Shares represent perpetual equity interests, they are subordinate to our debt and your interests could be diluted by the issuance of additional preferred shares, including additional Preferred Shares and by other transactions.

The Preferred Shares represent perpetual equity interests in us and, unlike our indebtedness, will not give rise to a claim for payment of a principal amount at a particular date. As a result, holders of the Preferred Shares may be required to bear the financial risks of an investment in the Preferred Shares for an indefinite period of time. Our Preferred Shares are subordinate to all of our existing and future indebtedness and to any other senior securities we may issue in the future with respect to assets available to satisfy claims against us. Each series of our Preferred Shares rank pari passu with one another and any class or series of capital stock established after the original issue date of such preferred shares that is not expressly subordinated or senior to such preferred shares as to the payment of dividends and amounts payable upon liquidation, dissolution or winding up. As of December 31, 2021, we had aggregate debt outstanding of \$360.3 million, of which \$41.2 million payable within the next 12 months. Our existing indebtedness restricts, and our future indebtedness may include restrictions on, our ability to pay dividends on or redeem preferred shares. Our articles of incorporation currently authorize the issuance of up to 20.000.000 shares of blank check preferred stock, par value \$0.01 per share, of which, as of December 31, 2021, 2,297,504 shares of Series C Preferred Shares and 3,195,050 shares of Series D Preferred Shares were issued and outstanding. Of the blank check preferred stock, 1,000,000 shares have been designated Series A Participating Preferred Stock in connection with our adoption of a shareholders rights plan as described under "Item 10. Additional Information-B. Articles of Incorporation and Bylaws—Shareholders Rights Plan." The issuance of additional preferred shares on a parity with or senior to the Preferred Shares would dilute the interests of holders of such shares, and any issuance of preferred shares senior to such preferred shares or of additional indebtedness could affect our ability to pay dividends on, redeem or pay the liquidation preference on our Preferred Shares.

The liquidation preference amount on our Preferred Shares is fixed and Preferred shareholders will have no right to receive any greater payment regardless of the circumstances.

The payment due upon a liquidation to holders of any series of our Preferred Shares is fixed at the redemption preference of \$25.00 per share plus accumulated and unpaid dividends to the date of liquidation. If, in the case of our liquidation, there are remaining assets to be distributed after payment of this amount, you will have no right to receive or to participate in these amounts. Furthermore, if the market price for our Preferred Shares is greater than the liquidation preference, Preferred shareholders will have no right to receive the market price from us upon our liquidation.

Holders of Preferred Shares have extremely limited voting rights.

The voting rights of holders of Preferred Shares are extremely limited. Our Common Stock is the only class or series of our shares carrying full voting rights. Holders of Preferred Shares have no voting rights other than the ability (voting together as a class with all other classes or series of preferred stock upon which like voting rights have been conferred and are exercisable, including all of

Our ability to pay dividends on and to redeem our Preferred Shares is limited by the requirements of the laws of the Republic of the Marshall Islands, the laws of the Republic of Liberia and existing and future agreements.

The laws of the Republic of Liberia and of the Republic of the Marshall Islands, where our vessel-owning subsidiaries are incorporated, generally prohibit the payment of dividends other than from surplus or net profits, or while a company is insolvent or would be rendered insolvent by the payment of such a dividend. Our subsidiaries may not have sufficient funds, surplus or net profits to make distributions to us. In addition, under guarantees we have entered into with respect to certain of our subsidiaries' existing credit facilities, we are subject to financial and other covenants, which may limit our ability to pay dividends and redeem the Preferred Shares. These and future agreements may limit our ability to pay dividends on and to redeem the Preferred Shares. We also may not have sufficient surplus or net profits in the future to pay dividends.

In addition to the following risk factors, you should read "Item 10. Additional Information—E. Tax Considerations—Marshall Islands Tax Considerations," "Item 10. Additional Information—E. Tax Considerations—Liberian Tax Considerations," and "Item 10. Additional Information —E. Tax Considerations—United States Federal Income Tax Considerations" for a more complete discussion of expected material Marshall Islands, Liberian and United States federal income tax consequences of owning and disposing of our Common Stock and Preferred Shares.

We may earn shipping income that will be subject to United States income tax, thereby reducing our cash available for distributions to you.

Under United States tax rules, 50% of our gross income attributable to shipping that begins or ends in the United States may be subject to a 4% United States federal income tax (without allowance for deductions). The amount of this income may fluctuate, and we may not qualify for any exemption from this United States tax. Many of our charters contain provisions that obligate the charterers to reimburse us for this 4% United States tax. To the extent we are not reimbursed by our charterers, the 4% United States tax will decrease our cash that is available for dividends.

For a more complete discussion, see the section entitled "Item 10. Additional Information—Tax Considerations—E. United States Federal Income Tax Considerations—Taxation of Operating Income in General."

United States tax authorities could treat us as a "passive foreign investment company," which could have adverse United States federal income tax consequences to United States holders.

A non-United States corporation will be treated as a "passive foreign investment company," or PFIC, for United States federal income tax purposes if either (a) at least 75% of its gross income for any taxable year consists of certain types of "passive income" or (b) at least 50% of the average value of the corporation's assets produce or are held for the production of those types of "passive income." For purposes of these tests, "passive income" includes dividends, interest, gains from the sale or exchange of investment property, and rents and royalties other than rents and royalties that are received from unrelated parties in connection with the active conduct of a trade or business. For purposes of these tests, income derived from the performance of services does not constitute "passive income." United States shareholders of a PFIC are subject to a disadvantageous United States federal income tax regime with respect to the income derived by the PFIC, the distributions they receive from the PFIC, and the gain, if any, they derive from the sale or other disposition of their shares in the PFIC. In particular, United States holders who are individuals would not be eligible for preferential tax rates otherwise applicable to qualified dividends.

Based on our current operations and anticipated future operations, we believe that it is more likely than not that we currently will not be treated as a PFIC. In this regard, we intend to treat gross income we derive or are deemed to derive from our period time chartering activities as services income, rather than rental income. Accordingly, we believe that our income from our period time chartering activities should not constitute "passive income," and that the assets we own and operate in connection with the production of that income should not constitute passive assets.

There are legal uncertainties involved in this determination. In Tidewater Inc. v. United States, 565 F.3d 299 (5th Cir. 2009), the United States Court of Appeals for the Fifth Circuit held that, contrary to the position of the United States Internal Revenue Service, or the "IRS," in that case, and for purposes of a different set of rules under the Code, income received under a period time charter of vessels should be treated as rental income rather than services income. If the reasoning of this case were extended to the PFIC context, the gross income we derive or are deemed to derive from our period time chartering activities would be treated as rental income, and we would probably be a PFIC. The IRS has stated that it disagrees with the holding in Tidewater and has specified that income from period time charters should be treated as services income. However, the IRS' statement with respect to the *Tidewater* decision was an administrative action that cannot be relied upon or otherwise cited as precedent by taxpayers. In light of these authorities, the IRS or a United States court may not accept the position that we are not a PFIC, and there is a risk that the IRS or a United States court could determine that we are a PFIC. Moreover, we may constitute a PFIC for a future taxable year if there were to be changes in our assets, income or operations.

If the IRS were to find that we are or have been a PFIC for any taxable year, our United States shareholders will face adverse United States tax consequences. See "Item 10. Additional Information—E. "Tax Considerations—United States Federal Income Tax Considerations—United States Federal Income Taxation of United States Holders" for a more comprehensive discussion of the United States federal income tax consequences to United States shareholders if we are treated as a PFIC.

the Preferred Shares), subject to certain exceptions, to elect one director if dividends for six quarterly dividend periods (whether

Tax Risks

ITEM 4. INFORMATION ON THE COMPANY

A. History and Development of the Company

Safe Bulkers, Inc. was incorporated in the Republic of the Marshall Islands on December 11, 2007, under the BCA, for the purpose of acquiring ownership of various subsidiaries that either owned or were scheduled to own vessels. Polys Hajioannou our chief executive officer, has a long history of operating and investing in the international shipping industry, including a long history of vessel ownership. Vassos Hajioannou, the late father of Polys Hajioannou, our chief executive officer, first invested in shipping in 1958. Polys Hajioannou has been actively involved in the industry since 1987, when he joined the predecessor of Safety Management.

Over the past 28 years under the leadership of Polys Hajioannou, we have sold or contracted to sell 23 drybulk vessels during periods of what we viewed as favorable second-hand market conditions and have contracted to acquire 58 drybulk newbuilds and 12 drybulk second-hand vessels. Also under his leadership, we have expanded the classes of drybulk vessels in our fleet and the aggregate carrying capacity of our fleet has grown from 887,900 dwt prior to our initial public offering in May 28, 2008 to 3,925,500 dwt as of March 18, 2022. Information on our capital expenditure requirements are discussed in *"Item 5. Operating and Financial Review and Prospects—B. Liquidity and Capital Resources."* The quality and size of our current fleet, together with our long-term relationships with several of our charter customers, are, we believe, the results of our long-term strategy of maintaining a high quality fleet, our broad knowledge of the drybulk industry and our strong management team. In addition to benefiting from the experience and leadership of Polys Hajioannou, we also benefit from the expertise of our Managers which, along with their predecessor, have specialized in drybulk shipping since 1965, providing services to over 50 drybulk vessels. In June 2008, we completed an initial public offering of our Common Stock in the U.S. and our Common Stock began trading on the NYSE. Our principal executive office is located at Apt. D11, Les Acanthes, 6, Avenue des Citronniers MC 98000 Monaco. Our registered address in the Republic of the Marshall Islands is Trust Company Complex, Ajeltake Road, Ajeltake Island, Majuro, Republic of the Marshall Islands, MH96960 and telephone numbers are +30 2 111 888 400 and +357 25 887 200. The name of our registered agent at such address is The Trust Company of the Marshall Islands, Inc.

The SEC maintains an internet site at http://www.sec.gov that contains reports, information statements, and other information regarding issuers that we file electronically with the SEC.

B. Business Overview

We are an international provider of marine drybulk transportation services, transporting bulk cargoes, particularly coal, grain and iron ore, along worldwide shipping routes for some of the world's largest consumers of marine drybulk transportation services. As of March 18, 2022, we had a fleet of 40 drybulk vessels, with an aggregate carrying capacity of 3,925,500 dwt.

We employ our vessels on both period time charters and spot time charters, according to our assessment of market conditions, with some of the world's largest consumers of marine drybulk transportation services. The vessels we deploy on period time charters provide us with relatively stable cash flow and high utilization rates, while the vessels we deploy in the spot market allow us to maintain our flexibility in low charter market conditions. We have currently 17 Scrubbers installed on our vessels materializing financial benefits on the basis of the price differential between HFO and the Compliant fuel.

Our Fleet, Newbuilds and Employment Profile

As of March 18, 2022, our fleet comprised 40 vessels, (including a second-hand acquisition of a 2014-built Japanese, Capesize class vessel delivered to us in February 2022), of which 12 are Panamax class vessels, 7 are Kamsarmax class vessels, 15 are Post-Panamax class vessels and 6 are Capesize class vessels, with an aggregate carrying capacity of 3,925,500 dwt and an average age of 10.4 years.

Our orderbook consists of nine environmentally advanced Japanese newbuild vessels, of which six Kamsarmax and three Post-Panamax class vessels, two of which are scheduled to be delivered to us in 2022, five in 2023 and two in 2024. All nine newbuilds are designed to comply with the requirements of the IMO for EEDI Phase 3 and NOx Tier III.

Assuming delivery of the nine contracted to be acquired newbuild vessels through 2024, our fleet by the first quarter of 2024, will comprise of 12 Panamax class vessels, 13 Kamsarmax class vessels, 18 Post-Panamax class vessels and 6 Capesize class vessels, and the aggregate carrying capacity of our 49 vessels will be 4,678,500 dwt.

The majority of vessels in our fleet have sister ships with similar specifications. We believe using sister ships provides cost savings because it facilitates efficient inventory management and allows for the substitution of sister ships to fulfill our period time charter obligations.

The table below presents additional information with respect to our drybulk vessel fleet, including our newbuilds, and their deployment as of March 18, 2022. Scrubber benefit for scrubber fitted vessels, (the 'Scrubber Benefit'') is calculated on the basis of the price differential between high sulfur fuel oil with 3.5% sulfur content and the new fuel with reduced sulfur content below 0.5% for the specific voyage. In cases where the Scrubber Benefit can be calculated or it is a part of the charter rate, it is included in the referenced charter rate. A special notation on the table is provided in cases where the Scrubber Benefit is not part of the referenced charter rate and it cannot be calculated. Certain vessels that are chartered on time charters at a daily gross charter rate linked to the Baltic Panamax Index ("BPI"),or the Baltic Capesize Index ("BCI"), are shown in the below table with the special notation BPI or BCI, plus or minus the relevant charter hire adjustments, where applicable.

Panamax S23.000 S.0.0 % Dec 2020 May 2022 May 2022 H Katerina 76,000 2005 Japan Period $10.950 + 50\%$ 10.950 + 50% 10.10 % BPT 4 5.00 % June 2022 April 2023 H Maritsa 76,000 2011 Japan Period $10.366 PPT 410.15%$ BPT 4 5.00 % Apr 2021 - Jul 2022 B Paraskevi 2 75,000 2013 Japan Period $10.425%$ BPT 4 5.00 % Aug 2021 - May 2022 B Sce ¹² 75,000 2013 Japan Period $10.425%$ BPT 4 5.00 % Aug 2021 - May 2022 B Scalitsa 2 78,100 2014 Japan Period 51.3800 3.75 % Jul 2021 - Jun 2022 B (xpros Land ¹² 77,100 2014 Japan Period ¹⁴ $97% - 52.150$ 3.75 % Jul 2020 - Jul 2022 P (xpros Bravery 76,000 2015 Japan Period ¹³ S11.750 3.75 % Aug 2022 - Aug 2025 H (xpros Sky ¹⁰ 77,100 2015 Japan Period ¹³ S11.750 3.75 % Aug 2022 - Aug 2025 P (xpros Sky ¹⁰ 77,100 2015 Japan	Vessel Name	Dwt	Year Built¹	Country of Construction	Charter Type	Charter Rate ²	Commis- sions ³	Charter Period ⁴	Sister Ship⁵
Gaterina 76,000 2004 Japan Period 10,950 + 50% (10,950 + 50%) 5.00% June 2022 - April 2023 H Maritsa 76,000 2005 Japan Period 10,950 + 50% (10,950 + 50%) 5.00% Apr 2021 - Jul 2022 B Saraskevi 2 75,000 2013 Japan Period 103% BPI 74 5.00% Apr 2021 - Jul 2022 B Soulitsa 2 76,000 2013 Japan Period 104,25% BPI 74 5.00% Aug 2021 - May 2022 B Soulitsa 2 76,100 2014 Japan Period 162,45% BPI 74 5.00% Aug 2021 - May 2022 H Soulitsa 2 76,100 2014 Japan Period 513,800 3.75% Jul 2022 - Jul 2022 H Sypros Samery 76,000 2015 Japan Period S13,800 3.75% Jul 2022 - Jul 2022 H Sypros Savi ¹⁰ 77,100 2015 Japan Period S11,750 3.75% Jul 2022 - Aug 2025 H Sypros	CURRENT FLEET Panamax								
Aaritsa 76,000 2005 Japan Period 5.00 % June 2022 - April 2023 B Aaritsa 76,000 2005 Japan Period 5.00 % Feb 2022 - Jan 2023 B Paraskevi 2 75,000 2011 Japan Period 513.800 5.00 % Apr 2021 - Jul 2022 B Strossini 75,000 2013 Japan Period 103.% BP1 74 3.75 % Mar 2020 - Feb 2023 B Goulitsa 2 78,100 2013 Japan Period 104.25% BP1 74 5.00 % Aug 2021 - Aug 2022 B Bit 3.800 3.75 % Jul 2021 - Jun 2022 B Bit 3.800 3.75 % Jul 2022 - Sep 2022 F Sit 3.800 3.75 % Jul 2022 - Sep 2022 F Sit 3.800 3.75 % Jul 2022 - Sep 2022 F Sit 3.800 3.75 % Jul 2022 - Sep 2022 F Sit 3.75 % Sit 3.75 % Jul 2022 - Sep 2022 Sit 3.75 % Jul 2022 - Sep 2022 Sit 3.75 % Jul 2022 - Sep 2022 Sit 3.75 % Jul 2022 - Aug 2025 H Sit 3.75 % Jul 2						\$23,000	5.00 %	Dec 2020 - May 2022	
Maritsal 76,000 2003 Japan Period 1101% BPT 74 101% BPT 74 3.00 % Per JO22 - Jait 2023 B 2araskevi 2 75,000 2011 Japan Period \$13.800 5.00 % Apr 2021 - Jul 2022 B Coulitsa 2 75,000 2013 Japan Period 104.25% BPT 4 5.00 % Aug 2021 - May 2022 B Soulitsa 2 76,100 2013 Japan Period 104.25% BPT 4 5.00 % Aug 2021 - Jul 2022 B Soulitsa 2 76,100 2014 Japan Period \$24,000 3.75 % Jul 2021 - Jul 2022 B Standou 77,100 2014 Japan Period \$13.800 3.75 % Jul 2022 - Aug 2022 H Stypros Savino 77,100 2015 Japan Period \$11.750 3.75 % Aug 2020 - Aug 2022 H Stypros Skyino 77,100 2015 Japan Period \$11.750 3.75 % Aug 2020 - Aug 2022 H Stypros Skyino 77,100 2015 Japan Period \$11.750 3.75 % Aug 2022	Katerina	76,000	2004	Japan	Period	- /	5.00 %	June 2022 - April 2023	H
Itrossini 75,000 2012 Japan Period 103% BP174 101.5% 3.75% Mar 2020 - Feb 2023 B Scel ¹² 75,000 2013 Japan Period 104.5% 3.75% Mar 2020 - Feb 2023 B Sculltsa 2 78,100 2013 Japan Period 104.5% 3.75% Jul 2021 - Jul 2022 B Kypros Land ¹² 77,100 2014 Japan Period 513.800 3.75% Jul 2022 - Aug 2025 H Kypros Sea 77,100 2014 Japan Period S13.800 3.75% Jul 2022 - Sep 2022 S2 Kypros Sea 77,100 2015 Japan Period S11.750 3.75% Jul 2022 - Aug 2025 H Kypros Sky ¹⁰ 77,100 2015 Japan Period ¹³ BPI 82 5TC* 3.75% Aug 2020 - Aug 2022 S11.750 3.75% Aug 2020 - Aug 2022 H Kypros Sky ¹⁰ 77,100 2015 Japan Period ¹⁴ S13.800 3.75% Aug 2020 - Aug 2022	Maritsa	76,000	2005	Japan	Period		5.00 %	Feb 2022 - Jan 2023	В
Introsent 75,000 2012 Japan Period 101,5% 3.75 % Aug 2021 - May 2022 B Zoe ¹² 75,000 2013 Japan Period 104,25% BP174 5.00% Aug 2021 - May 2022 B Goulitsa 2 78,100 2014 Japan Period 24,2000 3.75 % Aug 2021 - Aug 2025 H Kypros Land ¹² 77,100 2014 Japan Period 164,25% BP174 5.00% Aug 2022 - Aug 2025 H Kypros Sea 77,100 2014 Japan Period 18,800 3.75 % Jul 2021 - Jul 2022 H Sypros Sea 77,100 2015 Japan Period ¹³ S1,800 3.75 % Aug 2022 - Aug 2025 H Kypros Sky ¹⁰ 77,100 2015 Japan Period ¹³ S1,1750 3.75 % Aug 2022 - Aug 2022 H Kypros Loyalty 78,000 2015 Japan Period ¹³ S1,1750 3.75 % Aug 2022 - Aug 2025 H Kypros Spint ¹⁰ 77,100 2015 Japan Period ¹³ S1,1750 3.75 % Aug 2	Paraskevi 2	75,000	2011	Japan	Period	\$13,800	5.00 %	Apr 2021 - Jul 2022	В
Soulitsa 2 78,100 2013 Japan Period \$24,000 3.75 % Jul 2021 - Jun 2022 (ypros Land ¹² 77,100 2014 Japan Period ¹⁴ \$13,800 3.75 % Aug 2020 - Aug 2022 H (ypros Land ¹² 77,100 2014 Japan Period ¹⁴ \$13,800 3.75 % Aug 2020 - Aug 2022 H (ypros Sea 77,100 2014 Japan Period ¹⁴ \$13,800 3.75 % Jul 2002 - Jul 2022 Sep 2022 - Sep 2022 Sep 2	Efrossini	75,000	2012	Japan	Period		3.75 %	Mar 2020 - Feb 2023	В
Stypros Land ¹² 77,100 2014 Japan Period ¹⁴ \$13,800 3.75 % Aug 2020 - Aug 2020 H Stypros Land ¹² 77,100 2014 Japan Period ¹⁴ \$13,800 3.75 % Aug 2022 - Aug 2025 H Stypros Sea 77,100 2014 Japan Period ¹⁴ \$13,800 3.75 % Jul 2022 - Sep 2022 BPI 82 5TC* 3.75 % Jul 2022 - Sep 2022 BPI 82 5TC* 3.75 % Jul 2022 - Sep 2022 BPI 82 5TC* 3.75 % Jul 2022 - Sep 2022 BPI 82 5TC* 3.75 % Jul 2022 - Sep 2022 BPI 82 5TC* 3.75 % Jul 2022 - Aug 2025 I Stil.750 3.75 % Aug 2020 - Aug 2022 BPI 82 5TC* 3.75 % Aug 2020 - Aug 2022 BPI 82 5TC* 3.75 % Aug 2020 - Aug 2022 BPI 82 5TC* 3.75 % Jul 2020 - Jul 2022 BPI 82 5TC* 3.75 % Jul 2020 - Jul 2022 BPI 82 5TC* 3.75 % Jul 2020 - Jul 2022 BPI 82 5TC* 3.75 % Jul 2020 - Aug 2022 H Stil.750 3.75 % Jul 2020 - Jul 2022 Stil.750 3.75 % Jul 2020 - Jul 2022 Stil.75 % <td>Zoe¹²</td> <td>75,000</td> <td>2013</td> <td>Japan</td> <td>Period</td> <td>104.25% BPI 74</td> <td>5.00 %</td> <td>Aug 2021 - May 2022</td> <td>В</td>	Zoe ¹²	75,000	2013	Japan	Period	104.25% BPI 74	5.00 %	Aug 2021 - May 2022	В
Kypros Land ¹² 77,100 2014 Japan Period ¹⁴ BP 82 5TC ⁺ 97% - \$2,150 3.75 % Aug 2022 - Aug 2022 H Kypros Sea 77,100 2014 Japan Period ¹⁴ BP 82 5TC ⁺ 97% - \$2,150 3.75 % Jul 2022 - Sep 2022 Period ¹² BP 82 5TC ⁺ 97% - \$2,150 3.75 % Jul 2022 - Sep 2022 Period ¹² BP 82 5TC ⁺ 97% - \$2,150 3.75 % Aug 2020 - Aug 2022 I Kypros Bravery 78,000 2015 Japan Period ¹³ S11.750 3.75 % Aug 2020 - Aug 2022 I Kypros Sky ¹⁰ 77,100 2015 Japan Period ¹³ S11.750 3.75 % Aug 2020 - Aug 2022 I Kypros Loyalty 78,000 2015 Japan Period ¹³ S11.750 3.75 % Aug 2020 - Aug 2022 I Kypros Loyalty 78,000 2015 Japan Period ¹³ Sti 1.750 3.75 % Aug 2020 - Aug 2022 I Kypros Spirit ¹⁰ 78,000 2016 Japan Period ¹³ BP 82 5TC ⁺ 797 3.75 % Aug 2020 - Aug 2	Koulitsa 2	78,100	2013	Japan	Period	\$24,000	3.75 %	Jul 2021 - Jun 2022	
97%<5,2,150 3.75% Aug 2022 - Aug 2025 (vpros Sea 77,100 2014 Japan Period 3.75% Jul 2002 - Jul 2022 H (vpros Sea 77,100 2014 Japan Period 3.75% Jul 2022 - Sep 2022 H (vpros Bravery 78,000 2015 Japan Period 3.75% Aug 2022 - Aug 2025 H (vpros Sky ¹⁰ 77,100 2015 Japan Period 3.75% Aug 2022 - Aug 2025 H (vpros Sky ¹⁰ 77,100 2015 Japan Period 3.75% Aug 2022 - Aug 2025 H (vpros Siv ¹⁰ 77,100 2015 Japan Period 3.75% Aug 2022 - Aug 2025 H (vpros Spirit ¹⁰ 78,000 2016 Japan Period \$11.750 3.75% Aug 2022 - Aug 2022 L (vpros Spirit ¹⁰ 78,000 2016 Japan Period \$11.750 3.75% Aug 2022 - Aug 2022 L (vpros Spirit ¹⁰ 78,000 2016 Ja							3.75 %	Aug 2020 - Aug 2022	
Kypros Sea 77,100 2014 Japan Period BPI82 5TC+ 97% + \$2,150 3.75 % Jul 2022 - Sep 2022 Period Fill Sypros Sea 77,100 2014 Japan Period 3.75 % Sep 2022 - Dec 2022 Period Sep 12022 - Jul 2025 Period 3.75 % Dec 2022 - Jul 2025 Period Sep 1202 - Aug 2022 Period Sep 1202 - Aug 2022 Period Sep 1202 - Aug 2025 Period Sep 17% - Sep 150 S.75 % Aug 2020 - Aug 2022 Period Sep 17% - Sep 150 S.75 % Aug 2020 - Aug 2025 Period Sep 17% - Sep 150 S.75 % Jul 2022 - Sep 2022 Sep 2022 - Dec 2022 Period Sep 17% - Sep 150 S.75 % Jul 2022 - Sep 2022 Sep 202	Kypros Land ¹²	77,100	2014	Japan	Period ¹⁴		3.75 %	Aug 2022 - Aug 2025	Н
Spin Sea 77,100 2014 Japan Period $\frac{97\% - 52.150}{524,123}$ 3.75% Sep 2022 - Dec 2022 H Kypros Sea 77,100 2015 Japan Period ¹³ $\frac{511.750}{97\% - 52.150}$ 3.75% Mug 2022 - Aug 2025 I Kypros Bravery 78,000 2015 Japan Period ¹³ $\frac{511.750}{97\% - 52.150}$ 3.75% Aug 2022 - Aug 2025 I Kypros Sky ¹⁰ 77,100 2015 Japan Period ¹³ $\frac{511.750}{97\% - 52.150}$ 3.75% Aug 2022 - Aug 2025 H Kypros Loyalty 78,000 2015 Japan Period ¹³ $\frac{511.750}{97\% - 52.150}$ 3.75% Aug 2022 - Aug 2022 Aug 2022 - Aug 2022 H Kypros Loyalty 78,000 2015 Japan Period ¹³ $\frac{511.750}{97\% - 52.150}$ 3.75% Aug 2020 - Aug 2022 I Kypros Spirit ¹⁰ 78,000 2016 Japan Period ¹⁴ $\frac{511.800}{97\% - 52.150}$ 3.75% Aug 2022 - Aug 2022 I Kerchant 82.300 2006 Japan Period $\frac{525.900}{97\% - 52.150}$ 3.75% Aug 2022 - Mar 2023							3.75 %	Jul 2020 - Jul 2022	_
$ \frac{524,123}{97\% + 52,150} = 3.75\% \text{ Sep } 2022 - \text{ Dec } 2022 \\ \overline{97\%} + 52,150 = 3.75\% \text{ Dec } 2022 - \text{ Jul } 2025 \\ \overline{97\%} + 52,150 = 3.75\% \text{ Aug } 2022 - \text{ Aug } 2022 \\ \overline{97\%} + 52,150 = 3.75\% \text{ Aug } 2022 - \text{ Aug } 2022 \\ \overline{97\%} + 52,150 = 3.75\% \text{ Aug } 2022 - \text{ Aug } 2022 \\ \overline{97\%} + 52,150 = 3.75\% \text{ Aug } 2022 - \text{ Aug } 2022 \\ \overline{97\%} + 52,150 = 3.75\% \text{ Aug } 2022 - \text{ Aug } 2022 \\ \overline{97\%} + 52,150 = 3.75\% \text{ Aug } 2022 - \text{ Aug } 2022 \\ \overline{97\%} + 52,150 = 3.75\% \text{ Aug } 2022 - \text{ Aug } 2022 \\ \overline{97\%} + 52,150 = 3.75\% \text{ Aug } 2022 - \text{ Aug } 2022 \\ \overline{97\%} + 52,150 = 3.75\% \text{ Aug } 2022 - \text{ Aug } 2022 \\ \overline{97\%} + 52,150 = 3.75\% \text{ Aug } 2022 - \text{ Aug } 2022 \\ \overline{97\%} + 52,150 = 3.75\% \text{ Jul } 2022 - \text{ Aug } 2022 \\ \overline{97\%} + 52,150 = 3.75\% \text{ Jul } 2022 - \text{ Jul } 2022 \\ \overline{97\%} + 52,150 = 3.75\% \text{ Jul } 2022 - \text{ Jul } 2022 \\ \overline{97\%} + 52,150 = 3.75\% \text{ Aug } 2022 - \text{ Jul } 2022 \\ \overline{97\%} + 52,150 = 3.75\% \text{ Aug } 2022 - \text{ Jul } 2022 \\ \overline{97\%} + 52,150 = 3.75\% \text{ Aug } 2022 - \text{ Jul } 2022 \\ \overline{97\%} + 52,150 = 3.75\% \text{ Aug } 2022 - \text{ Jul } 2022 \\ \overline{97\%} + 52,150 = 3.75\% \text{ Aug } 2022 - \text{ Jul } 2022 \\ \overline{97\%} + 52,150 = 3.75\% \text{ Aug } 2022 - \text{ Jul } 2022 \\ \overline{97\%} + 52,150 = 3.75\% \text{ Aug } 2022 - \text{ Jul } 2022 \\ \overline{97\%} + 52,150 = 3.75\% \text{ Aug } 2022 - \text{ Jul } 2022 \\ \overline{97\%} + 52,150 = 3.75\% \text{ Aug } 2022 - \text{ Jul } 2022 \\ \overline{97\%} + 52,150 = 3.75\% \text{ Aug } 2022 - \text{ Jul } 2022 \\ \overline{97\%} + 52,150 = 3.75\% \text{ Aug } 2022 - \text{ Jul } 2022 \\ \overline{97\%} + 52,150 = 3.75\% \text{ Aug } 2022 - \text{ Jul } 2022 \\ \overline{97\%} + 52,150 = 3.75\% \text{ Aug } 2022 - \text{ Jul } 2022 \\ \overline{97\%} + 52,150 = 3.75\% \text{ Aug } 2022 - \text{ Jul } 2022 \\ \overline{97\%} + 52,150 = 3.75\% \text{ Jul } 2022 - \text{ Jul } 2022 \\ \overline{92\%} + 2025 - 2022 - 302 \\ \overline{92\%} + 2022 - 30$	Kunros Soa	77 100	2014	lanan	Doriod		3.75 %	Jul 2022 - Sep 2022	- U
97% - \$2,150 3.75 % Dec 2022 - Jul 2025 (ypros Bravery 78,000 2015 Japan Period ¹³ \$11,750 3.75 % Aug 2020 - Aug 2022 I (ypros Sky ¹⁰ 77,100 2015 Japan Period ¹³ \$11,750 3.75 % Aug 2020 - Aug 2022 I (ypros Sky ¹⁰ 77,100 2015 Japan Period ¹³ \$11,750 3.75 % Aug 2020 - Aug 2022 I (ypros Sky ¹⁰ 77,100 2015 Japan Period ¹³ \$11,750 3.75 % Aug 2020 - Aug 2022 I (ypros Loyalty 78,000 2015 Japan Period ¹³ \$11,750 3.75 % Jul 2020 - Jul 2022 I (ypros Spirit ¹⁰ 78,000 2016 Japan Period ¹⁴ \$11,800 3.75 % Aug 2020 - Aug 2022 I (sypros Spirit ¹⁰ 78,000 2016 Japan Period ¹⁴ \$2150 3.75 % Aug 2022 - Jul 2025 I (stypros Spirit ¹⁰ 78,000 2016 Japan Period ¹⁵ \$15	Kypros Sea	77,100	2014	Japan	Periou	\$24,123	3.75 %	Sep 2022 - Dec 2022	
Kypros Bravery 78,000 2015 Japan Period ¹³ BPI 82 STC ⁺ 97% - \$2,150 3.75 % Aug 2022 - Aug 2025 I Kypros Sky ¹⁰ 77,100 2015 Japan Period ¹³ BPI 82 STC ⁺ 97% - \$2,150 3.75 % Aug 2022 - Aug 2025 H Kypros Sky ¹⁰ 77,100 2015 Japan Period ¹³ BPI 82 STC ⁺ 97% - \$2,150 3.75 % Aug 2022 - Aug 2025 H Kypros Loyaity 78,000 2015 Japan Period ¹³ End 57C * 97% -\$2,150 3.75 % Jul 2022 - Sep 2022 I Kypros Spirit ¹⁰ 78,000 2016 Japan Period ¹⁴ EN3800 3.75 % Aug 2020 - Aug 2022 I Kamsarmax Statistic \$13,800 3.75 % Aug 2020 - Aug 2022 I I Period ¹⁴ Feriod ¹⁴ \$13,800 3.75 % Aug 2020 - Aug 2022 I I Kerchant 82,300 2006 Japan Period \$25,900 3.75 % Aug 2022 - Mar 2023 C Camsarmax Statistic Statistic \$25,900 3.75 % Mar 2022 - Mar 2023 C							3.75 %	Dec 2022 - Jul 2025	
$\frac{1}{3} + \frac{1}{3} + \frac{1}$						\$11,750	3.75 %	Aug 2020 - Aug 2022	
Kypros Sky ¹⁰ 77,100 2015 Japan Period ¹³ BPI 82 5TC* 97% - \$2,150 3.75 % Aug 2022 - Aug 2025 H Kypros Loyalty 78,000 2015 Japan Period ¹³ BPI 82 5TC * 97% -\$2,150 3.75 % Jul 2022 - Sep 2022 I Kypros Loyalty 78,000 2015 Japan Period ¹³ BPI 82 5TC * 97% -\$2,150 3.75 % Jul 2022 - Sep 2022 I Kypros Spirit ¹⁰ 78,000 2016 Japan Period ¹⁴ \$13,800 3.75 % Aug 2020 - Aug 2022 I Kypros Spirit ¹⁰ 78,000 2016 Japan Period ¹⁴ \$13,800 3.75 % Aug 2020 - Aug 2022 I Genhoulas Merchant 82,300 2006 Japan Period \$25,900 3.75 % Mag 2022 - Mar 2023 C Pedhoulas Leader 82,300 2007 Japan Period \$25,900 3.75 % Mar 2022 - Mar 2023 C Pedhoulas Leader 82,300 2007 Japan Period \$26,000 S.00 % Mar 2022 - Jul 2022 </td <td>Kypros Bravery</td> <td>78,000</td> <td>2015</td> <td>Japan</td> <td>Period¹³</td> <td></td> <td>3.75 %</td> <td>Aug 2022 - Aug 2025</td> <td></td>	Kypros Bravery	78,000	2015	Japan	Period ¹³		3.75 %	Aug 2022 - Aug 2025	
Amount of the second secon						\$11,750	3.75 %	Aug 2020 - Aug 2022	
Kypros Loyalty 78,000 2015 Japan Period ¹³ $\frac{BPI 82 5TC * 97\%}{-$2,150}$ 3.75% Jul 2022 - Sep 2022 I Kypros Loyalty 78,000 2015 Japan Period ¹³ $\frac{BPI 82 5TC * 97\%}{-$2,150}$ 3.75% Jul 2022 - Sep 2022 I I Kypros Spirit ¹⁰ 78,000 2016 Japan Period ¹⁴ $\frac{BPI 82 5TC * 97\%}{-$2,150}$ 3.75% Aug 2020 - Aug 2022 I I Keansarmax Period ¹⁴ $\frac{BPI 82 5TC * 97\%}{-$2,150}$ 3.75% Aug 2022 - Jul 2025 I I Pedhoulas 82,300 2006 Japan Period $$25,900$ 3.75% Aug 2022 - Mar 2023 C Pedhoulas Trader 82,300 2006 Japan Period $$25,900$ $$3.75\%$ Nov 2021 - Jul 2022 C Pedhoulas Leader 82,300 2007 Japan Period $$22,750$ $$0.0\%$ Nov 2021 - Jul 2022 C Pedhoulas Cherry 82,000 2015 China Period ¹⁹ $$23,000$ $$0.0\%$ Aug 2022 - Apr 2022 Apr 2022 - Apr 2022 Apr 2022 - Oct 2022 Apr 2022 - Oct	Kypros Sky ¹⁰	77,100	2015	Japan	Period ¹³		3.75 %	Aug 2022 - Aug 2025	Н
Kypros Loyalty 78,000 2015 Japan Period ¹⁴ $\frac{-$2,150}{$23,153}$ 3.75% Jul 2022 - Sep 2022 I Kypros Loyalty 78,000 2015 Japan Period ¹⁴ $\frac{$2,150}{$23,153}$ 3.75% Sep 2022 - Dec 2022 I Kypros Spirit ¹⁰ 78,000 2016 Japan Period ¹⁴ $\frac{$18,800}{$7\%-$2,150}$ 3.75% Aug 2020 - Aug 2022 I Verthoulas 82,300 2006 Japan Period $\frac{$25,900}{$7\%-$2,150}$ 3.75% Aug 2022 - Jul 2025 I Pedhoulas 82,300 2006 Japan Period $\frac{$25,900}{$70\%-$2,150}$ 3.75% Mar 2022 - Mar 2023 C Pedhoulas Trader 82,300 2006 Japan Period $\frac{$25,900}{$98\% BPI 82}$ 5.00% Nov 2021 - Jul 2022 C Pedhoulas Leader 82,300 2007 Japan Period $\frac{$22,750}{$500}$ 5.00% Nov 2021 - Jul 2022 C Pedhoulas Cherry 82,000 2015 China Period ¹⁹ $\frac{$23,000}{$104\% BPI 82}$ 5.00% Mar 2022 - Apr 2022 Apr 2022 - Oct 2022 <						\$11,750	3.75 %	Jul 2020 - Jul 2022	
$ \begin{array}{c} \begin{array}{c} & & & & & & & & & & & & & & & & & & &$							3.75 %	Jul 2022 - Sep 2022	-
- \$2,150 3.75 % Dec 2022 - Jul 2025 (ypros Spirit ¹⁰ 78,000 2016 Japan Period ¹⁴ \$13,800 3.75 % Aug 2020 - Aug 2022 I (amsarmax Period ¹⁴ \$13,800 3.75 % Aug 2022 - Jul 2025 I 2edhoulas 82,300 2006 Japan Period \$25,900 3.75 % Mar 2022 - Mar 2023 C 2edhoulas Marchant 82,300 2006 Japan Period \$25,900 3.75 % Mar 2022 - Mar 2023 C 2edhoulas Leader 82,300 2006 Japan Period \$25,900 3.75 % Mar 2022 - Mar 2023 C 2edhoulas Leader 82,300 2007 Japan Period \$25,900 3.75 % Mar 2022 - Mar 2022 C 2edhoulas Leader 82,300 2007 Japan Period \$28,750 5.00 % Nov 2021 - Jul 2022 C 2edhoulas Cherry 82,000 2015 China Period ¹⁹ \$22,000 5.00 % Mar 2022 - Jun 202	Kypros Loyalty	78,000	2015	Japan	Period		3.75 %	Sep 2022 - Dec 2022	- I -
Kypros Spirit ¹⁰ 78,000 2016 Japan Period ¹⁴ BPI 82 5TC* 97% - \$2,150 3.75 % Aug 2022 - Jul 2025 1 Kamsarmax Dedhoulas 82,300 2006 Japan Period \$25,900 3.75 % Aug 2022 - Jul 2025 C Dedhoulas 82,300 2006 Japan Period \$25,900 3.75 % Mar 2022 - Mar 2023 C Dedhoulas Trader 82,300 2006 Japan Period \$25,000 5.00 % Nov 2021 - Jul 2022 C Dedhoulas Leader 82,300 2007 Japan Period \$28,750 5.00 % Nov 2021 - Jul 2022 C Dedhoulas Leader 83,700 2008 Japan Period \$22,000 5.00 % Aug 2021 - Jul 2022 C Dedhoulas Cherry 82,000 2015 China Period ¹⁹ \$23,000 5.00 % Mar 2022 - Apr 2022 K Dedhoulas Rose ⁶ 82,000 2017 China Drydock 12,750 + 50% 5.00 % Mar 2022 - Apr 2022 Apr 2022 - Oct 2022 Dedhoulas Cedrus ¹⁵ 81,800 2018 Japan							3.75 %	Dec 2022 - Jul 2025	
American Substration of the second secon						\$13,800	3.75 %	Aug 2020 - Aug 2022	
Period \$25,900 3.75 % Mar 2022 - Mar 2023 C Period \$25,900 3.75 % Mar 2022 - Mar 2023 C Period 15,500 + 50% *98% BPI 82 5.00 % Nov 2021 - Jun 2022 C Period 82,300 2006 Japan Period \$28,750 5.00 % Nov 2021 - Jul 2022 C Period \$28,750 5.00 % Nov 2021 - Jul 2022 C C Period \$28,750 5.00 % Nov 2021 - Jul 2022 C C Period \$20,500 5.00 % Aug 2021 - Jul 2022 C C Period \$20,500 5.00 % Aug 2021 - Jul 2022 C C Period \$20,000 2015 China Period ¹⁹ \$23,000 5.00 % Mar 2022 - Apr 2022 K Period \$24,000 5.00 % Mar 2022 - Apr 2022 Apr 2022 - Oct 2022 C	Kypros Spirit ¹⁰	78,000	2016	Japan	Period		3.75 %	Aug 2022 - Jul 2025	1
Merchant 82,300 2006 Japan Period \$25,900 3.75% Mar 2022 - Mar 2023 C Pedhoulas Trader 82,300 2006 Japan Period $$25,900$ 3.75% Mar 2022 - Mar 2023 C Pedhoulas Trader 82,300 2006 Japan Period $$25,900$ 5.00% Nov 2021 - Jul 2022 C Pedhoulas Leader 82,300 2007 Japan Period \$28,750 5.00% Nov 2021 - Jul 2022 C Pedhoulas Leader 83,700 2008 Japan Period \$20,500 5.00% Aug 2021 - Jul 2022 C Pedhoulas Cherry 82,000 2015 China Period ¹⁹ $$23,000$ 5.00% Mag 2022 - Jun 2023 K Pedhoulas Rose ⁶ 82,000 2017 China $Drydock$ $$12,750 + 50\%$ $$00\%$ $Mar 2022 - Apr 2022$ $Apr 2022 - Apr 2022$ Pedhoulas Cedrus ¹⁵ 81,800 2018 Japan Period ²⁴ \$27,800 3.75% Jul 2021 - Jun 2022	Kamsarmax								
Period $*98\%$ BPI 82 5.00 % Nov 2021 - Jul 2022 C Pedhoulas Leader 82,300 2006 Japan Period $$28,750$ 5.00 % Nov 2021 - Jul 2022 C Pedhoulas 83,700 2008 Japan Period \$28,750 5.00 % Nov 2021 - Jul 2022 C Pedhoulas 83,700 2008 Japan Period \$28,750 5.00 % Nov 2021 - Jul 2022 C Pedhoulas 83,700 2008 Japan Period \$20,500 5.00 % Aug 2021 - Jul 2022 C Pedhoulas Cherry 82,000 2015 China Period ¹⁹ $$23,000$ 5.00 % May 2022 - Jun 2023 K Pedhoulas Rose ⁶ 82,000 2017 China Drydock Period ¹⁹ $$12,750 + 50\%$ \$104% BPI 82 $5.00 %$ Mar 2022 - Apr 2022 Apr 2022 - Oct 2022 Peedhoulas Cedrus ¹⁵ 81,800 2018 Japan Period ²⁴ \$27,800 3.75 % Jul 2021 - Jun 2022 Post-Panamax Marina $87,000$ 2006 Japan Spot ¹⁸ \$22,900 5.00 % Feb 2022 - Mar 2022	Pedhoulas Merchant	82,300	2006	Japan	Period	\$25,900	3.75 %	Mar 2022 - Mar 2023	С
Pedhoulas Commander 83,700 2008 Japan Period \$20,500 5.00 % Aug 2021 - Jul 2022 Pedhoulas Cherry 82,000 2015 China Period ¹⁹ \$23,000 5.00 % Jul 2021 - May 2022 K Pedhoulas Cherry 82,000 2015 China Period ¹⁹ \$23,000 5.00 % May 2022 - Jun 2023 K Pedhoulas Rose ⁶ 82,000 2017 China Drydock Period ¹⁹ 12,750 + 50% *104% BPI 82 5.00 % Mar 2022 - Apr 2022 Apr 2022 - Oct 2022 Apr 2022 - Oct 2022 Pedhoulas Cedrus ¹⁵ 81,800 2018 Japan Period ²⁴ \$27,800 3.75 % Jul 2021 - Jun 2022 Post-Panamax Spot ¹⁸ \$22,900 5.00 % Feb 2022 - Mar 2022 E	Pedhoulas Trader	82,300	2006	Japan	Period		5.00 %	Nov 2021 - Jun 2022	С
Commander 83,700 2008 Japan Period \$20,500 5.00% Aug 2021 - Jul 2022 Pedhoulas Cherry 82,000 2015 China Period ¹⁹ \$23,000 5.00% Jul 2021 - May 2022 K Pedhoulas Cherry 82,000 2017 China Period ¹⁹ \$23,000 5.00% May 2022 - Jun 2023 K Pedhoulas Rose ⁶ 82,000 2017 China Drydock 12,750 + 50% 5.00% Mar 2022 - Apr 2022 Apr 2022 - Oct 2022 Period ¹⁹ \$27,800 3.75% Jul 2021 - Jun 2022 Apr 2022 - Oct 2022 Period ¹⁹ Apr 2022 - Oct 2022 Period ¹⁹ Apr 2022 - Oct 2022 Apr 2022 - Oct 2022 Period ¹⁹ Spot ¹⁸ \$27,800 3.75% Jul 2021 - Jun 2022 Period ¹⁹ Period ¹⁹ \$21,800 3.75% Jul 2021 - Jun 2022 Period ¹⁹ Period ¹⁹ \$22,900 5.00% Feb 2022 - Mar 2022 E	Pedhoulas Leader	82,300	2007	Japan	Period	\$28,750	5.00 %	Nov 2021 - Jul 2022	С
Deedhoulas Cherry 82,000 2015 China Period ¹⁹ K Peedhoulas Rose ⁶ 82,000 2017 China Drydock Period ¹⁹ 12,750 + 50% *104% BPI 82 5.00 % Mar 2022 - Apr 2022 Apr 2022 - Oct 2022 Peedhoulas Rose ⁶ 81,800 2018 Japan Period ²⁴ \$27,800 3.75 % Jul 2021 - Jun 2022 Post-Panamax Spot ¹⁸ \$22,900 5.00 % Feb 2022 - Mar 2022 E	Pedhoulas Commander	83,700	2008	Japan	Period	\$20,500	5.00 %	Aug 2021 - Jul 2022	
\$24,000 5.00 % May 2022 - Jun 2023 Pedhoulas Rose ⁶ 82,000 2017 China $ \frac{12,750 + 50\%}{104\% BPI 82} $ $ \frac{5.00 \% May 2022 - Apr 2022}{Apr 2022 - Apr 2022} $ Pedhoulas Rose ⁶ 82,000 2018 Japan Period ¹⁹ $ \frac{3.75 \% Jul 2021 - Jun 2022 $ Pedhoulas Cedrus ¹⁵ 81,800 2018 Japan Period ²⁴ $ \frac{$27,800} $ $ 3.75 \% Jul 2021 - Jun 2022 $ Post-Panamax $ $2000 Japan $ $ \frac{$22,900 5.00 \% Feb 2022 - Mar 2022 $ E	Pedhoulas Cherry	82 000	2015	China	Period ¹⁹	\$23,000	5.00 %	Jul 2021 - May 2022	- K
Deedhoulas Rose ⁶ 82,000 2017 China I2,730 + 30% 5.00 % Apr 2022 - Oct 2022 Peedhoulas Cedrus ¹⁵ 81,800 2018 Japan Period ²⁴ \$27,800 3.75 % Jul 2021 - Jun 2022 Post-Panamax Spot ¹⁸ \$22,900 5.00 % Feb 2022 - Mar 2022 Marina 87,000 2006 Japan E E	r curioulus cherry	02,000	2015	China	1 criou	\$24,000	5.00 %	May 2022 - Jun 2023	IX.
Period ¹⁹ *104% BPI 82 5.00% Apr 2022 - Oct 2022 Period ¹⁹ *104% BPI 82 5.00% Apr 2022 - Oct 2022 Period ¹⁹ *104% BPI 82 5.00% Apr 2022 - Oct 2022 Period ¹⁹ *104% BPI 82 5.00% Apr 2022 - Oct 2022 Period ¹⁹ *104% BPI 82 5.00% Jul 2021 - Jun 2022 Post-Panamax Spot ¹⁸ \$22,900 5.00% Feb 2022 - Mar 2022 E					Drydock	12 750 + 50%			
Post-Panamax Marina 87,000 2006 Japan Spot ¹⁸ \$22,900 5.00 % Feb 2022 - Mar 2022 E	Pedhoulas Rose ⁶	82,000	2017	China	Period ¹⁹		5.00 %		_
Marina 87,000 2006 Japan Spot ¹⁸ \$22,900 5.00 % Feb 2022 - Mar 2022 E	Pedhoulas Cedrus ¹⁵	81,800	2018	Japan	Period ²⁴	\$27,800	3.75 %	Jul 2021 - Jun 2022	
Marina 87,000 2006 Japan E	Post-Panamax								
	Marina	87.000	2006	Japan	Spot ¹⁸	\$22,900	5.00 %	Feb 2022 - Mar 2022	F
	marina	01,000	2000	Japan	Spot ¹⁹	\$32,500	5.00 %	Mar 2022 - Jun 2022	L

21

20

Xenia	87,000	2006	Japan	Period ¹⁹	\$24,200	5.00 %	Sep 2021 - Jun 2022	Е
Sophia	97.000	2007	lanan	c 119	\$12,750	3.75 %	Feb 2022 - Mar 2022	Е
Зорпа	87,000	87,000 2007	Japan	Spot ¹⁹	\$22,000	3.75 %	Mar 2022 - Apr 2022	E
Eleni	87.000	2008	Japan	Period ¹⁹	\$29,000	5.00 %	Nov 2021 - Jan 2022	Е
LIEIII	87,000	2008	Japan	Fellou	P1A BPI 82	5.00 %	Jan 2022 - Mar 2022	L
Martine	87,000	2009	Japan	Period ¹⁹	\$15,100	5.00 %	Jun 2021 - Aug 2022	Е
Andreas K	92,000	2009	South Korea	Spot ^{18,21}	\$52,000	5.00 %	Mar 2022 - May 2022	F
Panayiota K ¹¹	92,000	2010	South Korea	Spot ^{19,26}	\$32,331	5.00 %	Feb 2022 - May 2022	F
Agios Spyridonas ¹¹	92,000	2010	South Korea	Spot ¹⁸	\$24,000	5.00 %	Dec 2021 - Apr 2022	F
Venus Heritage ¹²	95,800	2010	Japan	Spot ¹⁸	\$19,250	5.00 %	Feb 2022 - Apr 2022	G
Venus History ¹²	95,800	2011	Japan	Period ¹⁹	\$26,250	5.00 %	Jan 2022 - Dec 2022	G
Venus Horizon	95,800	2012	Japan	Spot ¹⁹	\$18,000	4.38 %	Feb 2022 - Mar 2022	G
Venus Honzon	23,000	2012	Sapan	Period ¹⁹	\$27,950	5.00 %	Apr 2022 - Feb 2023	0
Venus Harmony	95,700	2013	Japan	Spot	\$20,500	5.00 %	Feb 2022 - Apr 2022	J
Troodos Sun ¹⁷	85,000	2016	Japan	Period ¹⁹	BPI 82 5TC * 114%	5.00 %	Jun 2021 - Mar 2023	J
Troodos Air	85,000	2016	Japan	Period ¹⁹	\$16,350	5.00 %	Mar 2021 - May 2022	J
Troodos Oak	85,000	2020	Japan	Period ²⁵	\$29,400	3.75 %	Jul 2021 - May 2022	
Capesize								
Mount Troodos	181.400	2009	lanan	Spot ^{19,23}	BCI C10 * 105%	3.75 %	Feb 2022 - Apr 2022	
Mount Troodos	161,400	2009	Japan	Period ¹⁹	\$34,500	3.75 %	Apr 2022 - Mar 2023	

Mount Troodos	181,400	2009	Japan	Period ¹⁹	\$34,500	3.75 %	Apr 2022 - Mar 2023
Kanaris	178,100	2010	China	Period ⁶	\$25,928	2.50 %	Sep 2011 – Sep 2031
Pelopidas	176,000	2011	China	Dry-dock			Jan 2022 - Mar 2022
Lake Despina ⁸	181,400	2014	Japan	Period ⁷	\$25,200	5.00 %	Feb 2022 - Feb 2025
Stelios Y	181,400	2012	Japan	Period ¹⁶	\$24,400	3.75 %	Nov 2021 - Nov 2024
Maria	181,300	2014	Japan	Spot ²²	BCIC14 * 111%	3.75 %	Feb 2022 - May 2022

Jubiotal	3,923,300	
Newbuilds orde	erbook	
TBN9	82,000 Q2 2022	Japan
TBN	82,000 Q4 2023	Japan
TBN	82,000 Q4 2023	Japan
TBN	82,000 Q4 2023	Japan
TBN	82,000 Q1 2024	Japan
TBN	82,000 Q1 2024	Japan
TBN	87,000 Q3 2022	Japan
TBN	87,000 Q1 2023	Japan
TBN	87,000 Q2 2023	Japan
Subtotal	753,000	
TOTAL	4,678,500	

For existing vessels, the year represents the year built. For our newbuild, the date shown reflects the expected delivery dates.

(2)Quoted charter rates are the recognized daily gross charter rates. For charter parties with variable rates among periods or consecutive charter parties with the same charterer, the recognized gross daily charter rate represents the weighted average gross daily charter rate over the duration of the applicable charter period or series of charter periods, as applicable. In the case of a charter agreement that provides for additional payments, namely ballast bonus to compensate for vessel repositioning, the gross daily charter rate presented has been adjusted to reflect estimated vessel repositioning expenses. Gross charter rates are inclusive of commissions. Net charter rates are charter rates after the payment of commissions. In the case of voyage charters, the charter rate represents revenue recognized on a pro rata basis over the duration of the voyage from load to discharge port less related voyage expenses.

Commissions reflect payments made to third-party brokers or our charterers.

3 925 500

Subtotal

(4) The start dates listed reflect either actual start dates or, in the case of contracted charters that had not commenced as of March 18, 2022, the scheduled start dates. Actual start dates and redelivery dates may differ from the referenced scheduled start and redelivery dates depending on the terms of the charter and market conditions and does not reflect the options to extend the period time charter

(5) Each vessel with the same letter is a "sister ship" of each other vessel that has the same letter, and under certain of our charter contracts, may be substituted with its "sister ships.

- recognized daily charter rate by \$634 over the remaining tenor of the time charter party (7) A period time charter for a duration of 3 years at a gross daily charter rate of \$22,500 plus an one-off \$3.0 million payment upon charter commencement
- (8) MV Lake Despina was sold and leased back in April 2021 on a bareboat charter basis for a period of seven years with a purchase option in favor of the Company five years and six months following the commencement of the bareboat charter period at a predetermined purchase price.
- all at predetermined purchase prices.
- (10) MV Kypros Sky and MV Kypros Spirit were sold and leased back in December 2019 on a bareboat charter basis for a period of eight years, with purchase opthe bareboat charter period, all at predetermined purchase prices.
- (11) MV Panayiota K and MV Agios Spyridonas were sold and leased back in January 2020 on a bareboat charter basis for a period of six years, with purchase
- of the bareboat charter period, all at predetermined purchase prices. (12) MV Zoe, MV Kypros Land, MV Venus Heritage and MV Venus History were sold and leased back in November 2019, on a bareboat charter basis, one for a the commencement of the bareboat charter period at a predetermined purchase price.
- (13) A period time charter of 5 years at a daily gross charter rate of \$11,750 for the first two years and a gross daily charter rate linked to the BPI-82 5TC times 97% minus \$2.150, for the remaining period.
- 97% minus \$2,150, for the remaining period.
- predetermined purchase prices.
- the charterer an option to extend the period time charter for an additional year at a gross daily charter rate of \$26,500.
- (17) MV Troodos Sun was sold and leased back in August 2021 on a bareboat charter basis for a period of ten years, with purchase options in favor of the Company commencing three years following the commencement of the bareboat charter period and a purchase obligation at the end of the bareboat charter
- period, all at predetermined purchase prices (18) Scrubber benefit was agreed on the basis of fuel consumption of heavy fuel oil and the price differential between the heavy fuel oil and the compliant fuel cost
- for the voyage and is included on the daily gross charter rate presented (19) Scrubber benefit was agreed on the basis of fuel consumption of heavy fuel oil and the price differential between the heavy fuel oil and the compliant fuel cost
- for the voyage and is not included on the daily. (20) A period time charter at a daily gross charter rate linked to the BPI. (21) A spot time charter at a gross daily charter rate of \$36,000 an one-off \$0.8 million payment upon charter commencement. (22) A spot time charter at a gross daily charter rate linked to the Baltic Exchange Capesize Index C14 times 111% (23) A spot time charter at a gross daily charter rate linked to the Baltic Exchange Capesize Index C10 times 105% (24) A period time charter duration of 11 to 14 months at a daily gross charter rate of \$16,400 plus an one-off \$3.7 million payment upon charter commencement. (25) A period time charter duration of 11 to 14 months at a daily gross charter rate of \$18,000 plus an one-off \$3.7 million payment upon charter commencement.
- (26) A spot time charter at a gross daily charter rate of \$29,000 plus ballast bonus of \$1.0 million

Chartering of Our Fleet

Our vessels are used to transport bulk cargoes, particularly coal, grain and iron ore, along worldwide shipping routes. We may employ our vessels in time charters or in voyage charters.

A time charter is a contract to charter a vessel for a fixed period of time at a set daily rate and can last from a few days up to several years, where the yessel performs one or more trips between load port(s) and discharge port(s). Based on the duration of vessel's employment, a time charter can be either a long-term, or period, time charter with duration of more than three months. or a short-term, or spot, time charter with duration of up to three months. Under our time charters, the charterer pays for most voyage expenses, such as port, canal and fuel costs, agents' fees, extra war risks insurance and any other expenses related to the cargoes, and we pay for vessel operating expenses, which include, among other costs, costs for crewing, provisions, stores, lubricants, insurance, maintenance and repairs, tonnage taxes, drydocking and intermediate and special surveys.

Voyage charters are generally contracts to carry a specific cargo from a load port to a discharge port, including positioning the vessel at the load port. Under a voyage charter, the charterer pays an agreed upon total amount or on a per cargo ton basis, and we pay for both vessel operating expenses and voyage expenses. We infrequently enter into voyage charters. Voyage charters together with spot time charters are referred to in our industry as employment in the spot market.

We intend to employ our vessels on both period time charters and spot time charters, according to our assessment of market conditions, with some of the world's largest consumers of marine drybulk transportation services. The vessels we deploy on period time charters provide us with relatively stable cash flow and high utilization rates, while the vessels we deploy in the spot market allow us to maintain our flexibility in low charter market conditions. As of March 18, 2022, the average remaining duration of the charters for our existing fleet was 1.2 years.

Our Customers

Since 2005, our customers have included over 30 national, regional and international companies, including Bunge, Cargill, Glencore, Daijchi, Intermare Transport G.m.b.H., Energy Eastern Pte, Ltd., NYK, NS United Kajun Kajsha, Kawasaki Kisen Kajsha, Oldendorff GmbH and Co. KG. Louis Drevfus Armateurs, Louis Drevfus Commodities, ArcelorMittal or their affiliates, During 2021, two of our charterers, namely Viterra B.V (ex-Glencore Agriculture B.V.) and Cargill International S.A., accounted for 30.70% of our revenues, with each one accounting for more than 10.0% of total revenues. During 2020, two of our charterers, namely Viterra B.V. and Cargill International S.A., accounted for 26.14% of total revenues with each one accounting for more than 10.0% of total revenues. During 2019, two of our charterers, namely Viterra B.V. and Bunge S.A., accounted for 31.40% of total revenues. We seek to charter our vessels primarily to charterers who intend to use our vessels without sub-chartering them to third parties. A prospective charterer's financial condition and reliability are also important factors in negotiating employment for our vessels.

Management of Our Fleet

In May 2008, we entered into a management agreement with Safety Management and in May 2015, we entered into a management

21

(6) Charterer of MV Kanaris agreed to reimburse us for part of the cost of the scrubbers and BWTS to be installed on the vessel, which is recorded by increasing the

The charter agreement also grants the charterer an option to extend the period time charter for an additional year at a gross daily charter rate of \$27,500.

(9) The newbuild vessel will be sold and leased back upon delivery in 1H 2022, on a bareboat charter basis for a period of ten years with a purchase option in favor of the Company three years following the commencement of the bareboat charter period and a purchase obligation at the end of the bareboat charter period,

tions in favor of the Company commencing three years following the commencement of the bareboat charter period and a purchase obligation at the end of

options in favor of the Company commencing three years following the commencement of the bareboat charter period and a purchase obligation at the end

period of eight years and three for a period of seven and a half years, with a purchase option in favor of the Company five years and nine months following

(14) A period time charter of 5 years at a daily gross charter rate of \$13,800 for the first two years and a gross daily charter rate linked to the BPI-82 5TC times

(15) MV Pedhoulas Cedrus was sold and leased back in February 2021 on a bareboat charter basis for a period of ten years with a purchase option in favor of the Company three years following the commencement of the bareboat charter period and a purchase obligation at the end of the bareboat charter period, all at

(16) In October 2021, the Company entered into a new period time charter for MV Stelios Y, for a duration of 3 years at a gross daily charter rate of \$24,400, which is expected to commence in November 2021 upon delivery of the vessel to the Company by her present owners. The charter aareement also arants

agreement with Safe Bulkers Management, pursuant to which our Managers provided us with our executive officers, technical, administrative, commercial and certain other services. Each of these management agreements expired on May 28, 2018. In May 2018, we entered into new Management Agreements, pursuant to which our Managers continue to provide us with technical, administrative, commercial and certain other services. Each of the Management Agreements was effective as of May 29, 2018 and had an initial three-year term which could be extended on a three-year basis on May 29, 2021 and May 29, 2024 upon mutual agreement with the Managers. On May 29, 2021, the Company and the Managers agreed to extend the term of the Management Agreements until May 28, 2024. Our arrangements with our Managers and their performance are reviewed by our board of directors. Our management team collectively referred to in this annual report as our "executive officers," provide strategic management for our company and also supervise the management of our day-to-day operations by our Managers. Our Managers report to us and our board of directors through our executive officers. The Management Agreements with our Managers have a maximum expiration date in May 2027 and we expect to enter into new agreements with the Managers upon their expiration. The terms of any such new agreements have not yet been determined.

Pursuant to the Management Agreements, in return for providing such services our Managers receive a ship management fee of €875 per day per vessel and one of our Managers receives an annual ship management fee of €3.50 million. For the three year period from May 29, 2018 to May 28, 2021 the annual ship management fee was €3.0 million. Our Managers also receive a commission of 1.0% based on the contract price of any vessel sold by it on our behalf, and a commission of 1.0% based on the contract price of any vessel bought by it on our behalf, including the acquisition of each of our contracted newbuilds. We also pay our Managers a supervision fee of \$550,000 per newbuild, of which 50% is payable upon the signing of the relevant supervision agreement, and 50% upon successful completion of the sea trials of each newbuild, which we capitalize, for the on-premises supervision by selected engineers and others on the Managers' staff of newbuilds we have agreed to acquire pursuant to shipbuilding contracts, memoranda of agreement, or otherwise.

Our Managers have agreed that, during the term of our Management Agreements and for a period of one year following their termination, our Managers will not provide management services to, or with respect to, any drybulk vessels other than (a) on our behalf or (b) with respect to drybulk vessels that are owned or operated by companies affiliated with our chief executive officer or his family members, and drybulk vessels that are acquired, invested in or controlled by companies affiliated with our chief executive officer or his family members, subject in each case to compliance with, or waivers of, the restrictive covenant agreements entered into between us and such companies. Our Managers have also agreed that if one of our drybulk vessels and a drybulk vessel owned or operated by any such company are both available and meet the criteria for a charter being arranged by our Managers, our drybulk vessel will receive such charter.

The foregoing description of the Management Agreements does not purport to be complete and is qualified in its entirety by reference to the Management Agreements, copies of which are attached as Exhibit 4.1 and Exhibit 4.2 and incorporated herein by reference.

See "Item 7. Major Shareholders and Related Party Transactions—B. Related Party Transactions—Management Agreements" for more information.

Competition

We operate in highly competitive markets that are based primarily on supply and demand. Our business fluctuates in line with the main patterns of trade of the major drybulk cargoes and varies according to changes in the supply and demand for these items. We believe we differentiate ourselves from our competition by providing modern vessels with advanced designs and technological specifications. As of March 18, 2022, our fleet had an average age of 10.4 years. The majority of our fleet has been built in Japanese shipyards, which we believe provides us with an advantage in attracting large, well-established customers, including Japanese customers.

The drybulk sector is characterized by relatively low barriers to entry, and ownership of drybulk vessels is highly fragmented. In general, we compete with other owners of Panamax class or larger drybulk vessels for charters based upon price, customer relationships, operating expertise, professional reputation and size, age, location and condition of the vessel.

Crewing and Shore Employees

Our management team consists of our chief executive officer, president, chief financial officer and assistant chief financial officer, chief operating officer, chief financial controller and assistant chief financial controller, chief compliance officer and our internal auditor. Our Managers are responsible for the technical management of our fleet and therefore also handle the recruiting, either directly or through crewing agents, of the senior officers and all other crew members for our vessels. As of December 31, 2021, approximately 790 people served on board the vessels in our fleet, and our Managers employed approximately 126 people on shore.

Permits and Authorizations

We are required by various governmental and other agencies to obtain certain permits, licenses, certificates and financial assurances with respect to each of our vessels. The kinds of permits, licenses, certificates and financial assurances required by governmental and other agencies depend upon several factors, including the commodity being transported, the waters in which the vessel operates, the nationality of the vessel's crew and the type and age of the vessel. All permits, licenses, certificates and financial assurances currently required to operate our vessels have been obtained. Additional laws and regulations, environmental or otherwise, may be adopted which could limit our ability to do business or increase the cost of doing business.

Risk of Loss and Liability Insurance

General

The operation of our fleet involves risks such as mechanical failure, collision, property loss, cargo loss or damage as well as personal injury, illness and loss of life. In addition, the operation of any oceangoing vessel is subject to the inherent possibility of marine disaster, including oil spills and other environmental mishaps, the risk of piracy and the liabilities arising from owning and operating vessels in international trade. The U.S. Oil Pollution Act of 1990 ("OPA 90"), which imposes virtually unlimited liability upon owners, operators and demise charterers of vessels trading in the United States exclusive economic zone for certain oil pollution accidents in the United States, has made liability insurance more expensive for vessel owners and operators trading in the United States market.

Our Managers are responsible for arranging insurance for all our vessels on the terms specified in our Management Agreements, which we believe are in line with standard industry practice. In accordance with our Management Agreements, our Managers procure and maintain hull and machinery insurance, war risks insurance, freight, demurrage and defense coverage and protection and indemnity coverage with mutual assurance associations. Due to our low incident rate and the relatively young age of our fleet, we are generally able to procure relatively low rates for all types of insurance.

While our insurance coverage for our drybulk vessel fleet is in amounts that we believe to be prudent to protect us against normal risks involved in the conduct of our business and consistent with standard industry practice, our Managers may not be able to maintain this level of coverage throughout a vessel's useful life. Furthermore, all risks may not be adequately insured against, any particular claim may not be paid and adequate insurance coverage may not always be obtainable at reasonable rates.

Hull and machinery insurance

Our marine hull and machinery insurance covers risks of partial loss or actual or constructive total loss from collision, fire, grounding, engine breakdown and other insured risks up to an agreed amount per vessel. Our vessels will each be covered up to at least their fair market value after meeting certain deductibles per incident per vessel. We also maintain increased value coverage for each of our vessels. Under this increased value coverage, in the event of the total loss of a vessel, we are entitled to recover amounts in excess of the total loss amount recoverable under our hull and machinery policy.

Protection and indemnity insurance

Protection and indemnity insurance is a form of mutual indemnity insurance provided by mutual marine protection and indemnity associations ("P&I Associations") formed by vessel owners to provide protection from large financial loss to one club member by contribution towards that loss by all members.

Protection and indemnity insurance covers our third-party liabilities in connection with our shipping activities. This includes third-party liability and other related expenses of injury or death of crew members, passengers and other third parties, loss or damage to cargo, claims arising from collisions with other vessels, damage to other third party property, pollution arising from oil or other substances and salvage, towing and other related costs, including wreck removal. Our coverage, except for pollution, will be unlimited. Furthermore, within this aggregate limit, club coverage is also limited to the amount of the member's legal liability. Our protection and indemnity insurance coverage for pollution is limited to \$1.0 billion per vessel per incident. Our protection and indemnity insurance coverage in respect of passengers is limited to \$2.0 billion and in respect of passengers and seamen is limited to \$3.0 billion per vessel per incident. The 13 P&I Associations that comprise the International Group of P&I Clubs (the "International Group") insure approximately 90.0% of the world's commercial blue-water tonnage and have entered into a pooling agreement to reinsure each P&I Association's liabilities. As a member of a P&I Association that is a member of the International Group, we are subject to calls payable to the P&I Association based on the International Group's claim records, as well as the claim

records of all other members of the individual associations.

Although the P&I Associations compete with each other for business, they have found it beneficial to mutualize their larger risks among themselves through the International Group. This is known as the "Pool." This pooling is regulated by a contractual agreement which defines the risks that are to be covered and how claims falling on the Pool are to be shared among the participants in the International Group. The Pool provides a mechanism for sharing all claims in excess of \$10.0 million up to, currently, approximately \$8.2 billion. On that basis, all claims up to \$10.0 million will be covered by each Club's Individual Retention and all claims in excess of \$10.0 million up to \$100.0 million will be covered by the Pool. The Pool is structured in three layers from \$10 million to \$100 million. For amounts in excess of \$30 million, the Pool is reinsured by the Group captive reinsurance vehicle, Hydra Insurance Company Limited. Hydra is a Bermuda incorporated Segregated Accounts company in which each of the 13 Group Clubs has its own segregated account (or "cell") ring fencing its assets and liabilities from those of the company or any of the other Club cells. Hydra reinsures each Club in respect of that Club's liabilities within the Pool and reinsurance layers in which it participates. Through the participation of Hydra, the Group Clubs can retain, within their Hydra cells, premium which would otherwise have been paid to the commercial reinsurance markets.

For the 2022/2023 policy year, the International Group maintained a three layer GXL reinsurance program, together with an additional Collective Overspill laver, which combine to provide commercial reinsurance cover of up to \$3.1 billion per vessel per incident, comprising of reinsurance for all claims of up to \$2.1 billion per vessel per incident in excess of the \$100.0 million insured by the Pool and an additional \$1.0 billion in excess of the aforesaid \$2.1 billion per vessel per incident in respect of claims for overspill.

War Risks Insurance

Our war risk insurance covers hull or freight damage, detention or diversions risks and P&I liabilities (including crew) arising out of confiscations, seizure, capture, vandalism, sabotage and/or other war risks and is subject to separate limits of:

(i) each vessel's hull and machinery value and each vessel's corresponding increased value, and

(ii) for war risks P&I liabilities including crew up to \$500.0 million per vessel per incident.

Inspection by Classification Societies

Every oceangoing vessel must be "classed" by a classification society. The classification society certifies that the vessel is "in class," signifying that the vessel has been built and maintained in accordance with the rules and regulations of the classification society. In addition, each vessel must comply with all applicable laws, rules and regulations of the vessel's country of registry, or "flag state," as well as the international conventions of which that flag state is a member. A vessel's compliance with inter-

47

Annual Report

national conventions and corresponding laws and ordinances of its flag state can be confirmed by the applicable flag state, port state control or, upon application or by official order, the classification society, acting on behalf of the authorities concerned.

The classification society also undertakes, upon request, other surveys and checks that are required by regulations and requirements of the flag state. These surveys are subject to agreements made in each individual case or to the regulations of the country concerned.

All areas subject to survey as defined by the classification society are required to be surveyed at least once per class period, unless shorter intervals between surveys are prescribed elsewhere. The period between two subsequent surveys of each area must not exceed five years. The maintenance of class, regular and extraordinary surveys of a vessel's hull and machinery, including the electrical plant, and any special equipment classed are required to be performed as follows:

- ~ Annual Surveys. For oceangoing vessels, annual surveys are conducted for their hulls and machinery, including the electrical plants, and for any special equipment classed, at intervals of 12 months from the date of commencement of the class period indicated in the certificate.
- ~ Intermediate Surveys. Extended annual surveys are referred to as "intermediate surveys" and typically are conducted on the occasion of the second or third annual survey after commissioning and after each class renewal.
- ~ Class Renewal / Special Surveys. Class renewal surveys, also known as "special surveys," are more extensive than intermediate surveys and are carried out at the end of each five-year period. During the special survey the vessel is thoroughly examined, including thickness-gauging to determine any diminution in the steel structures. Should the thickness be found to be less than class requirements, the classification society would prescribe steel renewals. It may be expensive to have steel renewals pass a special survey if the vessel is aged or experiences excessive wear and tear. A vessel owner has the option of arranging with the classification society for the vessel's machinery to be on a continuous survey cycle, according to which all machinery would be surveyed within a five-year cycle. At an owner's application, the surveys required for class renewal may be split according to an agreed schedule to extend over the entire period of class.

Vessels are drydocked during intermediate and special surveys for repairs of their underwater parts. Intermediate surveys may not be required for vessels under the age of 15 years. If "in water survey" notation is assigned by class, as is the case for our vessels, the vessel owner has the option of carrying out an underwater inspection of the vessel in lieu of drydocking, subject to certain conditions. In the event that an "in water survey" notation is assigned as part of a particular intermediate survey, drydocking would be required for the following special survey thereby generally achieving a higher utilization for the relevant vessel. Drydocking can be undertaken as part of a special survey if the drydocking occurs within 15 months prior to the special survey due date. Special survey may be extended under certain provisions for a period of up to three months from their due date. BWTS and Scrubber installations and vessels' upgrades are usually undertaken concurrently with the scheduled drydocking. A detailed schedule of expected drydockings and special surveys is provided in the following table:

Vessel Name	Drydocking/BWTS/Scrubber ⁽¹⁾	Special Survey ⁽²⁾
Pelopidas (3),(4)	February 2022	February 2022
Venus Horizon (3)	March 2022	March 2022
Pedhoulas Rose	March 2022	March 2022
Katerina	May 2022	May 2024
Sophia (3)	June 2022	June 2022
Marina	December 2022	January 2026
Lake Despina	January 2023	January 2024
Maritsa	January 2023	January 2025
Koulitsa 2	February 2023	February 2023
Eleni	February 2023	November 2023
Xenia	April 2023	April 2026
Pedhoulas Commander	May 2023	May 2023
Pedhoulas Cedrus	June 2023	June 2023
Maria (3),(4)	June 2023	January 2024
Zoe	July 2023	July 2023
Andreas K	August, 2023	August, 2024
Venus Harmony	August 2023	November 2023
Pedhoulas Trader	September 2023	May 2026
Kypros Bravery	January 2024	January 2025
Kypros Land	November 2023	January 2024
Martine	January 2024	February 2024
Kypros Sea	January 2024	March 2024

Vessel Name	Drydocking/BWTS/Scrubber ⁽¹⁾	Special Survey ⁽²⁾
Agios Spyridonas	January 2024	January 2025
Kanaris	March 2024	March 2025
Kypros Sky	March 2024	March 2025
Mount Troodos	March 2024	November 2024
Stelios Y	March 2024	March 2025
Troodos Oak	April 2024	April 2025
Panayiota K	April, 2024	April, 2025
Pedhoulas Merchant	May, 2024	March, 2026
Kypros Loyalty	July 2024	June 2025
Pedhoulas Cherry	July 2024	July 2025
Venus Heritage	October 2024	December 2025
Pedhoulas Leader	November 2024	February 2027
Paraskevi 2	April 2025	April 2026
Troodos Sun	April, 2025	January, 2026
Troodos Air	May, 2025	March, 2026
Efrossini (3)	February 2026	February 2027
Kypros Spirit	July, 2026	July, 2026
Venus History	September 2026	September 2026

(1) Scheduled date for initiation of a drydocking, BWTS retrofit and/or Scrubber retrofit. (2) Special survey date. (3) BWTS retrofit (4) Scrubber retrofit.

Failure to timely complete repairs, surveys, or dry-dockings may affect our results of operations.

Following a survey, if any defects are found, the classification surveyor will issue a "recommendation or condition of class" which must be rectified by the vessel owner within the prescribed time limits.

In general, insurance underwriters make it a condition for insurance coverage that a vessel be certified as "in class" by a classification society which is a member of the International Association of Classification Societies ("IACS"). All of our vessels are certified as being "in class" by either Lloyd's Register of Shipping, the American Bureau of Shipping or Bureau Veritas, each of which is a member of IACS.

Regulations: Safety and the Environment

General

Our vessels are subject to international conventions and national, state and local laws and regulations in force in international waters and the countries in which they operate or are registered, including environmental protection requirements governing the management and disposal of hazardous substances and wastes, the cleanup of oil spills and the management of other contamination, air emissions, water discharges and ballast water.

These laws and regulations include regulations imposed by the IMO, the United Nations agency for maritime safety and the prevention of pollution by ships, such as the International Convention for Prevention of Pollution from Ships ("MARPOL"), the International Convention for Safety of Life at Sea ("SOLAS"). International Convention for the Control and Management of Ships' Ballast Water and Sediments ("BWM Convention") and in general implementing all related regulations adopted by the IMO, the E.U. and other international, national and local regulatory bodies in the jurisdictions where our vessels travel and in the ports where our vessels call. In the U.S., the requirements include OPA 90, the U.S. Comprehensive Environmental Response, Compensation, and Liability Act ("CERCLA"), the U.S. Clean Water Act ("CWA") and U.S. Clean Air Act ("CAA"). Compliance with these environmental protection requirements has imposed significant cost and expense, including the cost of vessel modifications and implementation of certain operating procedures.

Our fleet complies with all current requirements. However, we incurred significant vessel modification expenditures in 2019, 2020 and 2021 mainly in BWTS and Scrubbers and we anticipate to incur additional expenditures in the current or subsequent fiscal years to comply with certain requirements, including mainly the installation of BWTS on vessels that have not yet been installed, two additional Scrubbers and the environmental upgrading of certain vessels in relation to existing and forthcoming GHG emission regulations.

Under our Management Agreements, our Managers have assumed technical management responsibility for our fleet, including compliance with all applicable government and other regulations. If the Management Agreements with our Managers terminate, we would attempt to hire another party to assume this responsibility. In the event of termination, we might be unable to hire an-

	 21	

other party to perform these and other services for the present fee structure and related costs. However, due to the nature of our relationship with our Managers, we do not expect our Management Agreements to be terminated early.

A variety of governmental and private entities subject our vessels to both scheduled and unscheduled inspections. These entities include the local port authorities (such as the U.S. Coast Guard, harbor master or equivalent), classification societies, flag state administration (country of registry), charterers and terminal operators. Certain of these entities require us to obtain permits, licenses, financial assurances and certificates for the operation of our vessels. Failure to maintain necessary permits or approvals or identification of deficiencies during inspections could require us to incur substantial costs or result in the temporary suspension of the operation of one or more of our vessels.

We believe that the heightened level of environmental and guality concerns among insurance underwriters, regulators and charterers is leading to greater inspection and safety requirements on all vessels and may accelerate the scrapping of older vessels throughout the drybulk shipping industry. Increasing environmental concerns have created a demand for vessels that conform to the stricter environmental standards. We are required to maintain operating standards for all of our vessels that emphasize efficiency, operational safety. guality maintenance, reduced environmental footprint, continuous training of our officers and crews and compliance with U.S. and international regulations. Our Managers and our vessels are certified in accordance with ISO 14001 and ISO 50001 relating to environmental standards and energy efficiency. Moreover we have obtained additional class notation for most of our fleet for the prevention of sea and air pollution while we are in the process of obtaining such class notation for the remaining vessels. We believe that the operation of our vessels is in substantial compliance with all environmental laws and regulations applicable to us as of the date of this annual report. However, because such laws and regulations are subject to frequent change and may impose increasingly stricter requirements, such future requirements could limit our ability to do business, increase our operating costs, force the early retirement of our vessels and/or affect their resale value, all of which could have a material adverse effect on our financial condition and results of operations.

Regulations by IMO and Other Related Bodies

Regulations issued by IMO and other related bodies may affect our operations, impose restrictions on our vessels, or require additional investments.For example MARPOL convention of IMO regulates marine pollution, emissions and discharges.

IMO and other jurisdictions have regulated or are considering the further regulation of GHG emissions from vessels and emissions of sulfur and nitrogen oxides. Additional conventions, laws and regulations may be adopted which could limit our ability to do business or increase the cost of our doing business and which may materially adversely affect our business, financial condition and results of operations. Because such conventions, laws and regulations are often revised, or the required additional measures for compliance are still under development, we cannot predict the ultimate cost of complying with such conventions, laws and regulations or the impact thereof on the resale prices or useful lives of our vessels. We are also required by various governmental and guasi-governmental agencies to obtain certain permits, licenses, certificates and financial assurances with respect to our operations.

These requirements can also affect the resale prices or useful lives of our vessels or require reductions in cargo capacity, ship modifications or operational changes or restrictions. Failure to comply with these requirements could lead to decreased availability of, or more costly insurance coverage for environmental matters or result in the denial of access to certain jurisdictional waters or ports, or detention in certain ports. Under local, national and foreign laws, as well as international treaties and conventions, we could incur material liabilities, including cleanup obligations and claims for natural resource, personal injury and property damages in the event that there is a release of petroleum or other hazardous materials from our vessels or otherwise in connection with our operations. Violations of, or liabilities under, environmental regulations can result in substantial penalties, fines and other sanctions, including, in certain instances, seizure or detention of our vessels. In addition, we are subject to the risk that we, our affiliated entities, or our or their respective officers, directors, shore employees, crew on board and agents may take actions determined to be in violation of such environmental regulations and laws and our environmental policies. Any such actual or alleged environmental laws regulations and policies violation, under negligence, willful misconduct or fault, could result in substantial fines, civil and/or criminal penalties or curtailment of operations in certain jurisdictions, and might adversely affect our business, results of operations or financial condition. In addition, actual or alleged violations could damage our reputation and ability to do business. Furthermore, detecting, investigating and resolving actual or alleged violations is expensive and can consume significant time and attention of our senior management. Events of this nature would have a material adverse effect on our business, financial condition and results of operations.

Such regulations are presented in the following paragraphs:

Nitrogen and Sulfur Oxide Emission Regulations: In 1997, the IMO adopted Annex VI to MARPOL to address air pollution from vessels. Annex VI became effective in 2005, and sets limits on sulfur oxide and nitrogen oxide emissions from vessel exhausts and prohibits deliberate emissions of ozone depleting substances, such as chlorofluorocarbons. Annex VI also includes a global cap on the sulfur content of marine fuels and allows for the establishment of Emission Control Areas ("ECAs") with more stringent controls on sulfur emissions. Presently, designated ECAs include specified areas of North America, the Caribbean, the North Sea and the Baltic Sea. The Mediterranean Sea has been proposed as an additional ECA. In 2008, the IMO Marine Environment Protection Committee ("MEPC") adopted amendments to Annex VI regarding particulate matter, nitrogen oxides and sulfur oxide emissions. These amendments, which entered into force in 2010, are designed to reduce air pollution from vessels by, among other things, (i) establishing new tiers of stringent nitrogen oxide emissions standards for new marine engines, depending on their date of installation and (ii) implementing a progressive reduction of sulfur oxide emissions from ships:

(i) Control of Nitrogen Oxides

46

Nitrogen oxides emission regulations require the installation of advanced Tier III engines in newbuilds and modifications are not expected to be required in existing vessels.

(ii) Control of Sulfur Oxides

Safebulkers

A global 0.5% sulfur cap on marine fuels came into force on January 1, 2020, as agreed in amendments adopted in 2008 for Annex VI to MARPOL. reducing the previous sulfur cap of 3.5%. Vessels may use either Compliant Fuel or HFO if they are equipped with Scrubbers. The viability of Scrubber investments mainly depends on the price differential between Compliant Fuels which usually are more expensive and HFO. The use of Compliant Fuels has raised concerns in relation to excess wear of piston liners and fuel pumps. On the other hand shortage of HFO in certain ports has been experienced as only a small percentage of the global fleet is equipped with Scrubbers and the trading of HFO may not be economical to fuel suppliers. Furthermore, restrictions of effluents from Scrubbers have been or are considered to be imposed in various jurisdictions, mainly in ports, which may affect the viability of such investments.

In response to sulfur oxides emissions regulations, we have installed Scrubbers in 17 of our vessels and we expect to install two additional Scrubbers, one in 2022 and one in 2023. In all vessels the Company had introduced critical spares inventory on board in order to secure smooth operation and compliance with existing regulations. If the price differential between Compliant Fuels and HFO is narrower than expected due to among other things, a drop in oil prices and/or a reduced demand for oil, then we may not realize any return, or we may realize a lower return on our investment in Scrubbers than that which we expected, which could have a material adverse effect on our results of operations, cash flows and financial position. Conversely, if the price differential between Compliant Fuels and HFO is wider than expected, about half of our vessels that will not be equipped with Scrubbers may face difficulties in competing with vessels equipped with Scrubbers, which could have a material adverse effect on our results of operations, cash flows and financial position.

Reduced limits of sulfur content of fuel oil for ECA passage are implemented, resulting to the use of lighter fuels, namely low sulfur marine gas oil with a maximum sulfur content of 0.1% ("MGO"). Additional or new requirements, conventions, laws or regulations, including the adoption of additional ECAs, or other new or more stringent emissions requirements adopted by the IMO, the E.U., the U.S. or individual states, or other jurisdictions in which we operate, could require vessel modifications or otherwise increase the costs of our operations. All our vessels may use MGO for ECA passage and the Scrubber-fitted vessels which use HFO are able to reduce the sulfur emissions of HFO to levels corresponding to 0.1% sulfur content suitable for ECA passage.

Examples of additional requirements imposed locally from time to time are: (i) the Domestic Emission Control Areas ("DECAs") introduced by China, in 2015, which have designated the Pearl River Delta, the Yangtze River Delta and the Bohai-Rim Area (Beijing, Tianjin and Hebei) as areas where vessels navigating, berthing and operating are required to use Compliant Fuels. As of January 1, 2019, China expanded the scope of the DECAs to include all coastal waters within 12 nautical miles of the mainland, and (ii) US Vessel General Permit (the "VGP") areas. Our Scrubbers do not operate in such areas.

Greenhouse Gas Regulation - United Nations Framework Convention on Climate Change: In February 2005, the Kyoto Protocol to the United Nations Framework Convention on Climate Change entered into force. Pursuant to the Kyoto Protocol, adopting countries are required to implement national programs to reduce emissions of certain gases, generally referred to as greenhouse gases, which are suspected of contributing to global warming. Currently, the emissions of greenhouse gases from international shipping are not subject to the Kyoto Protocol. The Paris Agreement adopted under the United Nations Framework Convention on Climate Change in December 2015 contemplates commitments from each nation party thereto to take action to reduce greenhouse gas emissions and limit increases in global temperatures but did not include any restrictions or other measures specific to shipping emissions. In January 2021, the U.S. President announced that the United States intended to rejoin the Paris Agreement. A new treaty may be adopted in the future that includes restrictions on shipping emissions. International and multinational bodies or individual countries also may adopt their own climate change regulatory initiatives. The IMO recently announced its intention to develop reduction measures for greenhouse gases from international shipping. The E.U.enacted a regulation requiring ships over 5,000 gross tons docking in E.U. ports to monitor, report and verify greenhouse gas emissions which went into effect in 2018. The United States or individual U.S. states could also enact environmental regulations that could affect our operations. These or other developments may result in regulations relating to the control of greenhouse gas emissions. Any passage of climate control legislation or other regulatory initiatives in the jurisdictions where we operate could result in financial impacts on our operations that we cannot predict with certainty at this time. Even in the absence of climate control legislation, our business may be indirectly affected to the extent that climate change may result in sea level changes or more intense weather events.

The European Parliament and the Council of the E.U. have adopted regulation 2015/757, the EU-MRV on the monitoring, reporting and verification of CO2 emissions from maritime transport. It entered into force on July 1, 2015 and monitoring began January 1, 2018. The maritime EU-MRV regulation applies to all merchant ships of 5,000 gross tons or above on voyages from, to and between ports under jurisdiction of E.U. member states. Companies operating the vessels will have to monitor the CO2 emissions released while in port and for any voyages to or from a port under the jurisdiction of an E.U. member state and to keep records on CO2 emissions on both per-voyage and annual bases. Furthermore, as of January 1, 2018, our vessels began monitoring and reporting CO2 emissions pursuant to the IMO DCS regulation, which is part of the IMO's efforts to reduce GHG emissions from ships by 50% by 2050 compared to 2008. On February 4, 2019, the European Commission tabled a proposal concerning the amendment of the EU-MRV. The main objective of the proposal was to amend the EU-MRV in order to take account of the new IMO DCS for fuel oil consumption of ships that was introduced by the IMO in March 2018. As part of the IMO's efforts to reduce GHG emissions from ships, an initial IMO GHG strategy envisaged a reduction in carbon intensity of international shipping (a 40 % reduction of average CO2 emissions per transport work by 2030 and a 70 % reduction by 2050, compared to 2008) and a 50 % reduction in total annual GHG emissions from international shipping by 2050, compared to 2008. The globally applicable IMO DCS system, currently runs in parallel with the EU-MRV, thus duplicating regulation for shipping companies whose ships sail both inside and outside the EU. The EU recently included international carbon emissions from the maritime sector in the EU emissions trading system. These monitoring and reporting processes adopted by the EU-MRV and the IMO DCS regulations is considered to be part of a market-based mechanism for a carbon tax to be adopted. The MEPC has adopted the EEDI for newbuild vessels, which requires a minimum energy efficiency level per capacity mile (e.g. tonne mile) for different vessel type and size segments, mandating an up to 30% improvement in design performance depending on vessel type and size. The EEDI provides a specific figure for an individual vessel design, expressed in grams of CO2 per ship's capacitymile (the smaller the EEDI the more energy efficient vessel design) and is calculated by a formula based on the technical design parameters for a given ship. Since 1 January 2013, following an initial two year EEDI Phase 0, new vessel design needs to meet the reference level for their vessel type. The CO2 reduction level (grams of CO2 per tonne mile) for the Phase 1 was set to 10% and will be tightened every five years (20% for Phase 2 and 30% for Phase 3) to keep pace with technological developments of new efficiency and reduction measures. Reduction rates have been established until the period 2025 and onwards (Phase 3) when a 30% reduction is mandated for applicable ship types calculated from a reference line representing the average efficiency for ships built between 2000 and 2010. Furthermore, research is conducted to identify and develop alternative fuels (e.g. ammonia, hydrogen, biofuels) to replace fossil fuels in future newbuild designs that will be able to meet the more stringent GHG regulations 2030 onwards, including as interim solution propulsion by dual fuel engines using liquified natural gas with HFO or Compliant Fuels.

Like the EEDI, the 'Energy Efficiency Existing Ship Index' ("EEXI") is a technical or 'design' efficiency index which requires a vessel to achieve a required level of technical efficiency (Required EEXI) under specified reference conditions. Compliance is determined by the vessel's design and arrangements. This means an attained EEXI can only be changed through alterations to the vessel's design or machinery and not day to day operational action such as speed reduction or reduced cargo. In its simplest form, the attained EEXI is the vessel's grams of CO2 emitted per capacity tonne mile under the ship specific reference conditions. This is a function of the installed engine power (kW), the specific fuel consumption of the main and auxiliary engines and a carbon factor representing the conversion of fuel to CO2, vessel capacity and vessel reference speed. The Required EEXI is the vessel's required maximum grams of CO2 emitted by the vessel per capacity dwt tonne mile under reference conditions, given its type and capacity. To comply with the regulation, the attained EEXI for a vessel must be less than or equal to the Required EEXI.

The EEDI phases for newbuild vessels and its retroactive application of the EEDI to all existing and in service cargo above a certain size, known as the EEXI, sets new technical efficiency standard for existing ships. This will impose a requirement equivalent to EEDI Phase 2 or 3 (with some adjustments) to all existing ships regardless of year of build and is intended an a one-off certification. Entry into force is expected to be in the fourth quarter of 2022, but no later than 1 January 2023. Demonstration of compliance will be required by the vessel's first survey for the issue or endorsement of the International Air Pollution Prevention Certification, following entry into force. In addition to the upcoming EEDI Phase 3, a possible Phase 4 can be introduced later this decade, further tightening requirements for newbuilds.

Furthermore, a mandatory Carbon Intensity Indicator ("CII") – e.g. Annual Efficiency Ratio – grams of CO2 per dwt-mile, and rating scheme is introduced, where all cargo vessels above 5,000 GT are given a rating of A to E every year. The rating thresholds will become increasingly stringent towards 2030. For ships that achieve a D rating for three consecutive years or an E rating, a corrective action plan needs to be developed as part of the Ship Energy Efficiency Management Plan ("SEEMP") and approved. Technical specifications regarding baselines, methods of calculations and ship-specific requirements were established through guidelines to be finalized and approved at MEPC. The USCG plans to develop and propose regulations to implement these provisions in the United States.

In addition, the SEEMP will be strengthened (Enhanced SEEMP) to include mandatory content, such as an implementation plan on how to achieve the CII targets, and making it subject to approval. These new requirements for existing ships will be reviewed by the end of 2025, with particular focus on the enforcement of the carbon intensity rating requirements.

GHG reduction measures adopted, or further additional measures to be adopted by the IMO, EU and other jurisdictions for reaching 2030 goals may impose operational and financial restrictions, carbon tax or an emission trading system on less efficient vessels starting from 2023, gradually affecting younger vessels, even newbuilds after 2030, reducing their trade and competitiveness, increasing their environmental compliance costs, imposing additional energy efficiency investments, or even making such vessels obsolete. This or other developments may result in financial impacts on our operations that we cannot predict with certainty at this time, which could have a material adverse effect on our business, financial condition and results of operations.

In response to the above GHG environmental regulations we monitor CO2 vessel emissions pursuant to the IMO DCS and EU-MRV, assessing in parallel the applicability of relevant energy efficiency measures. Furthermore, we pursue a fleet renewal strategy having sold 7 of our older or Chinese built less efficient vessels, and for the acquisition of 9 Japanese dry-bulk newbuild vessels with EEDI complying with IMO Phase 3 requirements.

Ballast Water Treatment System: In 2004 the IMO adopted the BWM Convention, implementing regulations calling for a phased introduction of mandatory ballast water exchange requirements, to be replaced in time with mandatory concentration limits. The BWM Convention took effect in September 2017. Many of the implementation dates in the BWM Convention had already passed prior to its effectiveness, so that the period of installation of mandatory ballast water exchange requirements would be extremely short, with several thousand ships a year needing to install BWTS. For this reason, on December 4, 2013, the IMO Assembly passed a resolution revising the application dates of the BWM Convention so that they are triggered by the entry into force date and not the dates originally in the BWM Convention. This, in effect, makes all vessels constructed before September 8, 2017 "existing vessels" and allows for the installation of a BWTS on such vessels at the first renewal survey following entry into force of the convention. In July 2017, the implementation scheme was further changed to require vessels with International Oil Pollution Prevention ("IOPP") certificates expiring between September 8, 2017 and September 8, 2019 to comply at their second IOPP renewal. Each vessel in our current fleet has been issued a Ballast Water Management Plan Statement of Compliance by the classification society with respect to the applicable IMO regulations and guidelines. In addition, we are required to install BWTS in each vessel in our fleet during the next drydocking and as of March 18, 2022 we had 35 of our vessels equipped with U.S. Coast Guard approved BWTS and plan to install BWTS on the remaining vessels of our fleet the following years.

Polar Code: In November 2014 and May 2015, the IMO's Maritime Safety Committee and MEPC, respectively, each adopted relevant parts of the International Code for Ships Operating in Polar Water (the "Polar Code"). The Polar Code entered into force on January 1, 2017. The Polar Code covers design, construction, equipment, operational, training, search and rescue as well as

environmental protection matters relevant to ships operating in the waters surrounding the two poles. It also includes mandatory measures regarding safety and pollution prevention as well as recommendatory provisions. Ships intending to operate in the applicable areas must have a Polar Ship Certificate. This requires an assessment of operating in said waters and includes operational limitations, additional safety equipment and plans or procedures, necessary to respond to incidents involving possible safety or environmental consequences. A Polar Water Operational Manual is also needed on board the ship for the owner, operator, master, and crew to have sufficient information regarding the ship to assist in their decision-making process. The Polar Code applies to new ships constructed after January 1, 2017. After January 1, 2018, ships constructed before January 1, 2017 are required to meet the relevant requirements by the earlier of their first intermediate, or renewal survey. These requirements have not had and we do not expect they will have a material effect on our operations.

Discharge of garbage: MARPOL Annex V seeks to eliminate and reduce the amount of garbage being discharged into the sea from ships. MARPOL Annex V generally prohibits the discharge of all garbage into the sea, except as provided. Under MARPOL Annex V, garbage includes all kinds of food, domestic and operational waste, all plastics, cargo residues, incinerator ashes, cooking oil, fishing gear, and animal carcasses generated during the normal operation of the ship and liable to be disposed of continuously or periodically. The IMO adopted new guidelines in 2012 under the revised Annex V to MARPOL, which prohibit discharge of garbage into the open sea, with certain exceptions, and require vessels to dispose of garbage at port garbage reception facilities. These guidelines became effective in January 2013. These requirements have not had and we do not expect they will have a material effect on our operations.

Discharges of oily substances, at sea: MARPOL Annex I covers all the fluids which contain oil and can be discharged overboard at sea. The affirmed objective of MARPOL Annex I, which entered into force on 2nd October 1983, is to protect the marine environment through the complete elimination of pollution by oil and other damaging elements and to lessen the chances of accidental discharge of any such elements.

Discharges of sewage: MARPOL Annex IV contains a set of regulations regarding the discharge of sewage into the sea from ships, including regulations regarding the ships' equipment and systems for the control of sewage discharge, the provision of port reception facilities for sewage, and requirements for survey and certification.

Bunker Convention: In 2001, the IMO adopted the International Convention on Civil Liability for Bunker Oil Pollution Damage (the "Bunker Convention"), which imposes strict liability on ship owners for pollution damage in jurisdictional waters of ratifying states caused by discharges of bunker fuel. The Bunker Convention also requires registered owners of ships over 1,000 gross tons to maintain insurance in specified amounts to cover their liability for relevant pollution damage. The Bunker Convention became effective on November 21, 2008. Liability limits under the Bunker Convention were increased as of June 2015. With respect to non-ratifying states, including the United States, liability for spills and releases of oil carried as bunker in ship's bunkers typically is determined by the national or other domestic laws in the jurisdiction where the events or damages occur. The IMO also adopted a requirement, which became effective in 2011, that vessels traveling through the Antarctic region (waters south of latitude 60 degrees south) must use lower density fuel. This requirement has not had and we do not expect that it will have a material effect on our operations, which do not involve Antarctic travel.

ISM Code: The operation of our vessels is also affected by the requirements set forth in the IMO's International Safety Management ("ISM") Code. The ISM Code requires vessel owners or any other person, such as a manager or bareboat charterer, who has assumed responsibility for the operation of a vessel from the vessel owner and on assuming such responsibility has agreed to take over all the duties and responsibilities imposed by the ISM Code, to develop and maintain an extensive SMS that includes the adoption of a safety and environmental protection policy setting forth instructions and procedures for safe operation and describing procedures for dealing with emergencies. The ISM Code requires that vessel operators obtain a "Safety Management Certificate" for each vessel they operate from the government of the vessel's flag state. The certificate verifies that the vessel operates in compliance with its approved SMS. Currently, our Managers have the requisite documents of compliance and safety management certificates are required by the IMO. Our Managers are required to renew these documents of compliance and safety management certificates every five years. Compliance is externally verified on an annual basis for the Managers and between the second and third years for each vessel by the applicable flag state.

Although all our vessels are currently ISM Code-certified, such certification may not be maintained by all our vessels at all times. Non-compliance with the ISM Code may subject such party to increased liability, invalidate existing insurance or decrease available insurance coverage for the affected vessels and result in a denial of access to, or detention in, certain ports. For example, the U.S. Coast Guard and E.U. authorities have indicated that vessels not in compliance with the ISM Code will be prohibited from trading in U.S. and E.U. ports.

The Maritime Labour Convention: The International Labour Organization's Maritime Labour Convention was adopted in 2006 ("MLC 2006"). The basic aims of the MLC 2006 are to ensure comprehensive worldwide protection of the rights of seafarers (the MLC 2006 is sometimes called the Seafarers' Bill of Rights) and, to establish a level playing field for countries and ship owners committed to providing decent working and living conditions for seafarers, protecting them from unfair competition on the part of substandard ships. The MLC 2006 was ratified on August 20, 2012, and all our vessels were certified by August 2013, as required. The MLC 2006 requirements have not had, and we do not expect that the MLC 2006 requirements will have, a material effect on our operations.

U.S. Regulations

The U.S. Oil Pollution Act of 1990: OPA 90 established an extensive regulatory and liability regime for the protection of the environment from oil spills and cleanup of oil spills. OPA 90 applies to discharges of any oil from a vessel, including discharges of fuel and lubricants. OPA 90 affects all owners and operators whose vessels trade in the U.S., its territories and possessions or whose vessels operate in U.S. waters, which includes the U.S.' territorial sea and its two hundred nautical mile exclusive economic zone. While our vessels do not carry oil as cargo, they do carry lubricants and fuel oil ("bunkers"), which subjects our vessels to the requirements of OPA 90.

Under OPA 90, vessel owners, operators and bareboat charterers are "responsible parties" and are jointly, severally and strictly liable (unless the discharge of pollutants results solely from the act or omission of a third party, an act of God or an act of war) for all containment and clean-up costs and other damages arising from discharges, or threatened discharges, of pollutants from their vessels, including bunkers.

OPA 90 preserves the right to recover damages under other existing laws, including maritime tort law.

Effective December 21, 2015, the U.S. Coast Guard adopted regulations that adjust the limits of liability of responsible parties under OPA 90 and established a procedure for adjusting the limits for inflation every three years. Effective November 12, 2019, those limits were adjusted to the greater of \$1,200 per gross ton or \$997,100 per non-tank vessel. These limits of liability do not apply if an incident was directly caused by violation of applicable U.S. safety, construction or operating regulations or by a responsible party's gross negligence or willful misconduct, or if the responsible party fails or refuses to report the incident or to cooperate and assist in connection with oil removal activities.

All owners and operators of vessels over 300 gross tons are required to establish and maintain with the U.S. Coast Guard evidence of financial responsibility sufficient to meet their potential aggregate liabilities under OPA 90 and CERCLA, which is discussed below. An owner or operator of a fleet of vessels is required only to demonstrate evidence of financial responsibility in an amount sufficient to cover the vessel in the fleet having the greatest maximum liability under OPA 90 and CERCLA. We have complied with these requirements by providing a financial guarantee evidencing sufficient self-insurance. We have satisfied these requirements and obtained a U.S. Coast Guard certificate of financial responsibility for all of our vessels.

The U.S. Coast Guard's regulations concerning certificates of financial responsibility provide, in accordance with OPA 90, that claimants may bring suit directly against an insurer or guarantor that furnishes certificates of financial responsibility and that the insurer or guarantor may only assert limited defenses. Certain organizations that had typically provided certificates of financial responsibility under pre-OPA 90 laws, including the major protection and indemnity organizations, have declined to furnish evidence of insurance for vessel owners and operators if they are subject to direct actions or required to waive insurance policy defenses. This requirement may limit the availability of coverage required by the U.S. Coast Guard and could increase our costs of obtaining this insurance for our fleet, as well as the costs of our competitors that also require such coverage.

We currently maintain, for each of our vessels, oil pollution liability coverage insurance in the amount of \$1.0 billion per incident. Although our vessels carry a relatively small amount of bunkers, a spill of oil from one of our vessels could be catastrophic under certain circumstances. We also carry hull and machinery protection and indemnity insurance to cover the risks of fire and explosion.

Losses as a result of fire or explosion could be catastrophic under some conditions. While we believe that our existing insurance coverage is adequate, not all risks can be insured and there can be no guarantee that any specific claim will be paid, or that we will always be able to obtain adequate insurance coverage at reasonable rates. If the damages from a catastrophic spill exceed our insurance coverage, the payment of those damages could have a severe, adverse effect on us and could possibly result in our insolvency.

OPA 90 requires the owner or operator of any non-tank vessel of 400 gross tons or more that carries oil of any kind as a fuel for main propulsion, including bunkers, to prepare and submit a response plan for each vessel. These vessel response plans include detailed information on actions to be taken by vessel personnel to prevent or mitigate any discharge or substantial threat of such a discharge of ore from the vessel due to operational activities or casualties. All of our vessels have U.S. Coast Guard-approved response plans.

OPA 90 specifically permits individual states to impose their own liability regimes with regard to oil pollution incidents occurring within their boundaries, and some states have enacted legislation providing for unlimited liability for oil spills. In some cases, states which have enacted such legislation have not yet issued implementing regulations defining vessels owners' responsibilities under these laws. We intend to comply with all applicable state regulations in the ports where our vessels call.

The U.S. Comprehensive Environmental Response, Compensation, and Liability Act: CERCLA applies to spills or releases of hazardous substances other than petroleum or petroleum products, whether on land or at sea. CERCLA imposes joint and several liability, without regard to fault, on the owner or operator of a ship, vehicle or facility from which there has been a release, and on other specified parties. Liability under CERCLA is generally limited to the greater of \$300 per gross ton or \$0.5 million per vessel carrying non-hazardous substances (\$5.0 million for vessels carrying hazardous substances), unless the incident is caused by gross negligence, willful misconduct or a violation of certain regulations, in which case liability is unlimited. As described above, owners and operators of vessels must establish and maintain with the U.S. Coast Guard evidence of financial responsibility sufficient to meet their potential liabilities under CERCLA.

The U.S. Clean Water Act: The CWA prohibits the discharge of oil or hazardous substances in navigable waters and imposes strict liability in the form of penalties for any unauthorized discharges. It also imposes substantial liability for the costs of removal, remediation and damages and complements the remedies available under the more recently enacted OPA 90 and CERCLA, discussed above. The U.S. Environmental Protection Agency ("EPA") regulates the discharge in U.S. ports of ballast water and other substances incidental to the normal operation of vessels. Under EPA regulations, commercial vessels greater than 79 feet in length are required to obtain coverage under the National Pollutant Discharge Elimination System ("NPDES") the VGP to discharge ballast water and other wastewater into U.S. waters by submitting a Notice of Intent (a "NOI"). The VGP requires vessel owners and operators to comply with a range of best management practices and reporting and other requirements for a number of incidental discharge types and incorporates current U.S. Coast Guard requirements for ballast water management, as well as supplemental ballast water requirements. We have submitted NOIs for our vessels operating in U.S. waters and anticipate incurring costs to meet the requirements of the VGP. In addition, various states have enacted legislation restricting ballast water discharges and the introduction of non-indigenous species considered to be invasive. These and any similar ballast water discharge restrictions enacted in the future could increase the costs of operating in the relevant waters.

The 2013 VGP became effective in December 2013 and remains in effect during the implementation of the 2018 Vessel Incident Discharge Act (the "VIDA"), as discussed below. The 2013 VGP requires most vessels to meet numeric ballast water discharge

limits on a staggered schedule based on the first dry docking after January 1, 2014, or January 1, 2016 (depending on vessel ballast capacity). The 2013 VGP also imposes more strict technology-based limits in the form of best management practices for discharges related to oil-to-sea interfaces and requires routine inspections, monitoring, reporting, and recordkeeping. The 2013 VGP also requires vessel modifications and the installation of ballast treatment equipment which will significantly increase the cost of investments to comply with such requirements.

For the first time, the 2013 VGP contains numeric ballast water discharge limits for most vessels. The 2013 VGP also contains more stringent effluent limits for oil to sea interfaces and exhaust gas scrubber washwater, which will improve environmental protection of U.S. waters. The EPA has also improved the efficiency of several of the VGP's administrative requirements, including allowing electronic recordkeeping, requiring an annual report in lieu of the one-time report and annual noncompliance report, and requiring small vessel owners and/or operators to obtain coverage under the VGP by completing and agreeing to the terms of a Permit Authorization and Record of Inspection form. The 2013 vessel general permit requires the use of an environmentally acceptable lubricant for all oil to sea interfaces for vessels or alternative seal systems, unless technically infeasible. The intent of this new requirement is to reduce the environmental impact of lubricant discharges on the aquatic ecosystem by increasing the use of environmentally acceptable lubricants for vessels operating in waters of the U.S. We believe all our vessels are in compliance with the 2013 VGP.

On December 4, 2018, the VIDA was signed into law, establishing a new framework for the regulation of vessel incidental discharges under the CWA. The VIDA requires the EPA to develop performance standards for those discharges within two years of enactment and requires the U.S. Coast Guard to develop implementation, compliance and enforcement regulations within two years of the EPA's promulgation of standards. Under the VIDA, all provisions of the 2013 VGP will remain in force and effect until the U.S. Coast Guard's regulations are finalized. On October 26, 2020, the EPA published a Notice of Proposed Rulemaking – Vessel Incident Discharge National Standards of Performance in the Federal Register for public comment. The comment period closed on November 25, 2020.

U.S. Air Emission Requirements: In 2008, the U.S. ratified the amended Annex VI of MARPOL, addressing air pollution from ships, which went into effect in 2009. In December 2009, the EPA announced its intention to publish final amendments to the emission standards for new marine diesel engines installed on ships flagged or registered in the U.S. that are consistent with standards required under recent amendments to Annex VI of MARPOL. The regulations include near-term standards that began in 2011 for newly built engines requiring more efficient use of engine technologies in use today and long-term standards that began in 2016 requiring an 80 percent reduction in nitrogen oxide emissions below current standards. The CAA also requires states to adopt State Implementation Plans ("SIPs") designed to attain air quality standards. Several SIPs regulate emissions resulting from vessel loading and unloading operations by requiring the installation of vapor control equipment.

New or more stringent air emission regulations which may be adopted could require significant capital expenditures to retrofit vessels and could otherwise increase our investment and operating costs.

Other Environmental Initiatives

The E.U. has adopted legislation that (1) requires member states to refuse access to their ports by certain substandard vessels, according to vessel type, flag and number of previous detentions; (2) obliges member states to inspect at least 25.0% of vessels using their ports annually and increase surveillance of vessels posing a high risk to maritime safety or the marine environment; (3) provides the E.U. with greater authority and control over classification societies, including the ability to seek to suspend or revoke the authority of negligent societies; and (4) requires member states to impose criminal sanctions for certain pollution events, such as the unauthorized discharge of tank washings. It is also considering legislation that will affect the operation of vessels and the liability of owners for oil pollution. While we do not believe that the costs associated with our compliance with these adopted and proposed E.U. initiatives will be material, it is difficult to predict what additional legislation, if any, may be promulgated by the E.U. or any other country or authority.

Several U.S. states, such as California, adopted more stringent legislation or regulations relating to the permitting and management of ballast water discharges compared to EPA regulations. These requirements do not currently impact our operational costs, as such technologies are not currently available. However if a decision is made to comply with such requirements, we could incur additional investment during the installation of any such ballast water treatment plants.

On June 29, 2017, the Global Industry Alliance (the "GIA") was officially inaugurated. The GIA is a program, under the Global Environmental Facility-United Nations Development Program-IMO project, which supports shipping, and related industries, as they move towards a low carbon future. Organizations including, but not limited to, ship owners, operators, classification societies, and oil companies, signed to launch the GIA.

The China Maritime Safety Administration (the "China MSA") issued the Regulation on Data Collection of Energy Consumption for Ships in November 2018. This regulation is effective as of January 1, 2019 and requires ships calling on Chinese ports to report fuel consumption and transport work details directly to the China MSA. This regulation also contains additional requirements for Chinese-flagged vessels (domestic and international) and other non-Chinese-flagged international navigating vessels.

The United States is currently experiencing changes in its environmental policy, the results of which have yet to be fully determined. For example, in April 2017, the U.S. President signed an executive order regarding the environment that targets the United States' offshore energy strategy, which affects parts of the maritime industry and may affect our business operations. In 2021, the United States announced its commitment to working with the IMO to adopt a goal of achieving zero emissions from international shipping by 2050. Additional legislation or regulation applicable to the operation of our ships that may be implemented in the future could negatively affect our profitability.

כ) ר

Inventory of Hazardous Materials

Hong Kong Convention: On May 15, 2009, the IMO adopted the Hong Kong International Convention for the Safe and Environmentally Sound Recycling of Ships, 2009 (the "Hong Kong Convention"). The Hong Kong Convention will enter into force two years after it has been ratified by 15 states representing 40% of the world fleet. The Hong Kong Convention has not yet entered into force. One of the key requirements of the Hong Kong Convention will be for ships over 500 gross tonnes operating in international waters to maintain an Inventory of Hazardous Materials (an "IHM"). Only warships, naval auxiliary and governmental. non-commercial vessels are exempt from the requirements of the Hong Kong Convention. The IHM has three parts:

- ~ Part I hazardous materials inherent in the ship's structure and fitted equipment;
- ~ Part II operationally generated wastes; and
- ~ Part III stores.

Once the Hong Kong Convention has entered into force, each new and existing ship will be required to maintain Part I of IHM.

E.U. Ship Recycling Regulation: On November 20, 2013, the E.U. adopted Regulation (EU) No 1257/2013 (the "E.U. Ship Recycling Regulation"), which seeks to facilitate the ratification of the Hong Kong Convention and sets forth rules relating to vessel recycling and management of hazardous materials on vessels. In addition to new requirements for the recycling of vessels, the E.U. Ship Recycling Regulation contains rules for the control and proper management of hazardous materials on vessels and prohibits or restricts the installation or use of certain hazardous materials on vessels. The E.U. Ship Recycling Regulation applies to vessels flying the flag of an E.U. member state and certain of its provisions apply to vessels flying the flag of a third country calling at a port or anchorage of a member state. For example, when calling at a port or anchorage of a member state, a vessel flying the flag of a third country will be required, among other things, to have on board an IHM that complies with the requirements of the E.U. Ship Recycling Regulation and the vessel must be able to submit to the relevant authorities of that member state a copy of a statement of compliance issued by the relevant authorities of the country of the vessel's flag verifying the inventory. The E.U. Ship Recycling Regulation took effect on non-E.U.-flagged vessels calling on E.U. ports of call beginning as of December 31, 2020.

Vessel Security Regulations

Several initiatives have been implemented to enhance vessel security. On November 25, 2002, the Maritime Transportation Security Act of 2002 (the "MTSA") came into effect. To implement certain portions of the MTSA, the U.S. Coast Guard issued regulations in July 2003 requiring the implementation of certain security requirements aboard vessels operating in waters subject to the jurisdiction of the U.S. Similarly, in December 2002, amendments to SOLAS created a chapter of the convention dealing specifically with maritime security. This chapter came into effect in July 2004 and imposes various detailed security obligations on vessels and port authorities, most of which are contained in the International Ship and Port Facilities Security Code (the "ISPS Code"). Among the various requirements are:

- ~ on-board installation of automatic information systems to enhance vessel-to-vessel and vessel-to-shore communications;
- ~ on-board installation of ship security alert systems;
- ~ the development of vessel security plans; and
- compliance with flag state security certification requirements.

The U.S. Coast Guard regulations, intended to align with international maritime security standards, exempt non-U.S. vessels from MTSA vessel security measures, provided such vessels have on board a valid "International Ship Security Certificate" that attests to the vessel's compliance with SOLAS security requirements and the ISPS Code. We have implemented the various security measures addressed by the IMO, SOLAS and the ISPS Code, and we have approved ISPS certificates and plans on board all our vessels, which have been certified by the applicable flag state.

Cyber Security

Recent action by the IMO's Maritime Safety Committee and U.S. agencies indicate that cyber security regulations for the maritime industry are likely to be further developed in the near future in an attempt to combat cyber security threats. The Maritime Safety Committee, at its 98th session in June 2017, adopted Resolution MSC.428(98) - Maritime Cyber Risk Management in Safety Management Systems. The resolution encouraged administrations to ensure that cyber risks are appropriately addressed in existing safety management systems (as defined in the ISM Code) no later than the first annual verification of the company's Document of Compliance after January 1, 2021. In response to the above cyber security resolution we performed a cyber security risk assessment for our vessels and implemented next generation firewall and incident reporting for the majority of the vessels in our fleet, while we are in the process of concluding such implementation for the remaining vessels. We also incorporated the cyber risk management system into the ship management system (SMS) for all vessels in our fleet.

Regulations on the Economic Substance Situation of the Marshall Islands

On January 1, 2019, the Economic Substance Regulations (ESRs), adopted by the Republic of the Marshall Islands, entered into force. ESRs apply to all non-resident entities based in the Marshall Islands and to foreign shipping entities registered in the Marshall Islands that meet the definition of "relevant entity" and derive income from "related activity". The term "relevant entity" according to the ESRs includes any non-domestic entity based in the Marshall Islands or a "foreign maritime entity" established under Marshall Islands law which is centrally managed and controlled outside the Marshall Islands and is a taxable entity of a state other than the Marshall Islands. The term "relevant activity" according to the ESRs refers to certain restrictively mentioned activities, including "shipping" and "holding business", which may apply to us and our Subsidiaries governed by the law of the Marshall Islands. According to the ESRs, for each annual reporting period, each relevant entity that earns income from a related activity should demonstrate in the context of an audit of its financial position that (i) its administration and management in relation to the relevant activity is carried out on Marshall Islands, (ii) its main business-related activity is in the Marshall Islands (although regulators understand and founding documents and dissolution. We intend to comply with all relevant ESR reporting requirements. **Coronavirus Outbreak**

As of March 2020, the outbreak of the 2019-nCoV was declared a pandemic by the World Health Organization. The 2019-nCoV has resulted in globally reduced industrial activity with lower demand for cargoes such as iron ore and coal, contributing to lower drybulk rates in 2020. The outbreak of the 2019-nCoV in China and other countries in early 2020, led to a number of countries, ports and organizations to take measures against its spread, such as guarantines and restrictions on travel. Such measures were taken initially in Chinese ports, where we conduct a large part of our operations, and gradually expanded to other countries globally covering most ports where we conduct business. These measures have and to the extent that the pandemic is not controlled may continue to cause trade disruptions due to, among other things, the unavailability of personnel, increased risks to our crew and personnel's wellbeing and operations and delays and increased expenses in substituting crew members. We operate in a sector of the economy that has been and to the extent that the pandemic is not controlled may continue to be adversely impacted by the effects of trade disruptions due to the spread of the 2019-nCoV, including the Delta variant, the Omicron variant, or other potential new 2019-nCoV variants. Such trade disruptions had adversely affected the level of imports to and exports from China and other countries, which in turn had adversely affected the demand for our services, our business and results of operations, dry bulk shipping rates and the international shipping industry as a whole. The global slowdown of manufacturing as a result of 2019nCov, also reflected in the GDP drop by 3.5% in 2020 according to the international monetary fund ("IMF") data, had an impact on the global supply chain along with a consequential impact on construction projects and other downstream industries which had an adverse effect on our business. Disruption had spread to other markets, including key dry bulk and other commodity markets (e.g., copper, iron ore, zinc, nickel and lithium). Our business and the drybulk shipping industry as a whole has been impacted not only from a reduced demand for drybulk shipping services, but also from a reduced workforce and delays of crew changes as a result of quarantines applicable in several countries and ports, delays of vessels as a result of port checks due to cases, or suspected cases, of the 2019-nCoV, and its variants, amongst crew and diversion of vessels to ports where crew changes continued to take place.

Furthermore, scheduled dry-dockings, annual and intermediate surveys and unscheduled ship repairs and upgrades, have been delayed as a result of the impact of the 2019-nCoV outbreak on the repair yard workforce and the availability and transportation ability of technical teams to attend vessels. Any such delays or any failures to conduct repairs or upgrades, drydockings or surveys in a timely manner may affect our results of operations. Difficulties have also been presented in relation to secondhand vessel acquisitions and vessel sales deliveries. The Company has also entered into agreements for the acquisition of nine newbuilds, two of which with delivery in 2022. If the pandemic continues in 2022 and similar restrictive measures are adopted for its control the following year, delays may be expected in relation to the deliveries of our newbuilds and our newbuild program, which will affect our results of operations and our financial condition.

The extent and duration to which the 2019-nCoV outbreak and measures taken in response thereto may continue to negatively impact our business, financial performance and operating results, remain largely uncertain and dependent on future developments that cannot be accurately predicted at this time, such as the severity and transmission rate of the various new 2019-nCoV types, the extent to which vaccines are available to our crew, and the effectiveness of the containment actions taken, including travel and cargo restrictions, and the impact of these and other factors on the shipping industry as a whole. As a result, it is not possible to ascertain the overall impact of the 2019-nCoV on our business. However, the occurrence of any of the foregoing events or other epidemics or an increase in the severity or duration of the 2019-nCoV and any new virus wave, could have a material adverse effect on our business, results of operations, cash flows, financial condition, value of our vessels, and our ability to pay dividends.

Disclosure of Activities Pursuant to Section 13(r) of the U.S. Securities Exchange Act of 1934

Section 219 of the Iran Threat Reduction and Syria Human Rights Act of 2012 added Section 13(r) to the Exchange Act. Section 13(r) requires an issuer to disclose whether it or any of its affiliates knowingly engaged in certain activities, transactions or dealings relating to Iran. Disclosure is required even where the activities, transactions or dealings are conducted in compliance with applicable law. Provided in this section is information concerning the activities of us and our affiliates that occurred in 2021 and which we believe may be required to be disclosed pursuant to Section 13(r) of the Exchange Act.

In 2021, our vessels did not make any port calls to Iran.

Our charter party agreements for our vessels restrict the charterers from calling in Iran in violation of E.U., U.S. or United Nation sanctions and that has not been authorized by the Office of Foreign Assets Control of the U.S. Department of the Treasury. There can be no assurance that our vessels will not, from time to time in the future on charterer's instructions, perform voyages which would require disclosure pursuant to Exchange Act Section 13(r).

On January 16, 2016, the U.S. and the E.U. lifted nuclear-related sanctions on Iran through the implementation of the Joint Comprehensive Plan of Action ("JCPOA") among the P5+1 (China, France, Germany, Russia, the U.K. and the U.S.), the E.U. and Iran to ensure that Iran's nuclear program will be exclusively peaceful. All activities, transactions and dealings reported in this section occurred after the implementation of the JCPOA. However, U.S. nuclear-related sanctions have been re-imposed effective August 7, 2018 and November 5, 2018 as a result of the withdrawal of the U.S. from the JCPOA. We may charter our vessels

21

(a) has a sufficient amount of expenditure in the Marshall Islands, (b) has a sufficient physical presence in the Marshall Islands, and (c) has a sufficient number of gualified employees in the Marshall Islands, taking into account the size of the relevant activities in the Marshall Islands. As of July 1, 2020, all non-resident entities based in the Marshall Islands and the foreign shipping entities of the Marshall Islands are required to submit a declaration of financial status within twelve (12) months of their anniversary. The statement of financial situation is submitted to the corporate register on an annual basis. If the Corporate Registry finds that an entity does not meet the financial status criteria for the relevant reporting period, it will issue a non-compliance notice and impose penalties, which will be described in the notice. Penalties can range from fines of up to \$ 100,000 and / or revocation of the entity's

to charterers and sub-charterers, including, as the case may be, Iran-related parties, who may make, or may sublet the vessels to sub-charterers who may make, port calls to Iran, so long as the activities continue to be permissible and not sanctionable under applicable U.S. and E.U. and other applicable laws.

Seasonality

We operate our vessels in markets that have historically exhibited seasonal variations in demand and, as a result, in charter rates. Seasonality is related to several factors and may result in quarter-to-quarter volatility in our results of operations, which could affect the amount of dividends, if any, that we pay to our shareholders. For example the market for marine drybulk transportation services is typically stronger in the fall months in anticipation of increased consumption of coal in the northern hemisphere during the winter months and the grain export season from North America. Similarly, the market for marine drybulk transportation services is typically stronger in the spring months in anticipation of the South American grain export season due to increased distance traveled known as ton mile effect, as well as increased coal imports in parts of Asia due to additional electricity demand for cooling during the summer months. Demand for marine drybulk transportation services is typically weaker at the beginning of the calendar year and during the summer months. In addition, unpredictable weather patterns during these periods tend to disrupt vessel scheduling and supplies of certain commodities.

C. Organizational Structure

Safe Bulkers, Inc. is a holding company with 58 subsidiaries, 23 of which are incorporated in Liberia, 34 in the Republic of the Marshall Islands and 1 in the Republic of Cyprus, each as of March 18, 2022. Our subsidiaries are wholly-owned by us. A list of our subsidiaries as of March 18, 2022 is set forth in Exhibit 8.1 to this annual report.

D. Property, Plant and Equipment

We have no freehold or material leasehold interest in any real property. We occupy office space at Apt. D11, Les Acanthes, 6, Avenue des Citronniers, MC98000 Monaco, where our principal executive office is established. We also occupy office space at 5th floor, 61 rue du Rhone, 1204, Geneva, Switzerland, where a representation office is established. Other than our vessels, we do not have any material property. Our vessels are subject to priority mortgages, which secure our obligations under our various credit facilities. For further details regarding our credit facilities, see *"Item 5. Operating and Financial Review and Prospects—B. Liquidity and Capital Resources—Credit Facilities."*

ITEM 4A. UNRESOLVED STAFF COMMENTS

None.

ITEM 5. OPERATING AND FINANCIAL REVIEW AND PROSPECTS

The following discussion of our financial condition and results of operations should be read in conjunction with the financial statements and the notes to those statements included elsewhere in this annual report. This discussion includes forward-looking statements that involve risks and uncertainties. As a result of many factors, such as those set forth under "Item 3. Key Information—D. Risk Factors" and elsewhere in this annual report, our actual results may differ materially from those anticipated in these forwardlooking statements. Please see the section "Forward-Looking Statements" at the beginning of this annual report.

Overview

Our business is to provide international marine drybulk transportation services by operating vessels in the drybulk sector of the shipping industry. We deploy our vessels on a mix of period time and spot time charters according to our assessment of market conditions, adjusting the mix of these charters to take advantage of the relatively stable cash flow and high utilization rates associated with period time charters, or to profit from attractive spot time charter rates during periods of strong charter market conditions, or to maintain employment flexibility that the spot market offers during periods of weak time charter market conditions. We believe our customers, some of which have been chartering our vessels for over 26 years, enter into period time and spot time charters with us because of the quality of our modern vessels and our record of safe and efficient operations.

Our Managers

Our operations are managed by our Managers, Safety Management and Safe Bulkers Management, under the supervision of our executive officers and our board of directors. Under our Management Agreements, our Managers provide us with technical, administrative and commercial services and our executive management. Both of our Managers are controlled by Polys Hajioannou. See *"Item 7. Major Shareholders and Related Party Transactions—B. Related Party Transactions—Management Agreements"* for more information.

Selected Financial Data

The following table presents selected consolidated financial and other data of Safe Bulkers, Inc. for each of the five years in the five year period ended December 31, 2021. The selected consolidated financial data of Safe Bulkers, Inc. is a summary of, is derived from, and is qualified by reference to, our audited consolidated financial statements and notes thereto, which have been prepared in accordance with United States (the "U.S.") generally accepted accounting principles ("U.S. GAAP").

Our audited consolidated statements of operations, shareholders' equity and cash flows for the years ended December 31, 2019, 2020 and 2021 and the consolidated balance sheets at December 31, 2020 and 2021, together with the notes thereto, are included in "Item 18. Financial Statements" and should be read in their entirety.

The historical results included below and elsewhere in this document are not necessarily indicative of our future performance.

				Yea	ar E	nded Decembe	r		
		2017		2018		2019		2020	2021
				(in thousands	of U	I.S. dollars except s	hare	e data)	
STATEMENT OF OPERATIO									
Revenues	\$	154,040	\$	201,548	\$	206,682	\$	206,035	\$ 343,475
Commissions		(6,008)	\$	(8,357)		(8,921)		(7,877)	(14,444)
Net revenues	\$	148,032	\$	193,191	\$	197,761	\$	198,158	\$ 329,031
Voyage expenses		(3,932)		(6,378)		(13,715)		(41,582)	(9,753)
Vessel operating expenses		(52,794)	\$	(63,512)	\$	(68,569)	\$	(70,086)	\$ (72,049)
Depreciation and amortization		(51,424)		(48,067)		(50,310)		(54,269)	(52,364)
General and administrative expenses									
Management fee to re- lated parties		(13,511)		(16,536)		(18,050)		(18,884)	(19,221)
Company administration expenses		(2,607)		(2,706)		(2,589)		(2,618)	(3,277)
Early redelivery (cost)/ gain, net		(1,263)		(105)		(63)		—	7,470
Other operating cost		(390)		_		(414)		(241)	
(Loss)/gain on sale of assets		(120)		_		_		_	11,579
Impairment loss		(91,293)				_		_	
Operating (loss)/income		(69,302)		55,887		44,051		10,478	191,416
Interest expense		(23,224)		(25,713)		(26,815)		(21,233)	(14,719)
Other finance income/ (costs)		7,651		(973)		(714)		(641)	(798)
Interest income		799		929		1,558		604	69
Gain/(loss) on derivatives		72		18		(121)		(1,303)	2,188
Foreign currency gain/ (loss)		1,782		(670)		(76)		916	(910)
Amortization and write- off of deferred finance charges		(2,457)		(1,794)		(1,845)		(1,726)	(2,898)
Net (loss)/income	\$	(84,679)	\$	27,684	\$	16,038	\$	(12,905)	\$ 174,348
(Loss)/earnings per share of Common Stock, basic and diluted	\$	(0.98)	\$	0.16	\$	0.04	\$	(0.25)	\$ 1.44
Cash dividends declared per share of Preferred B Shares	\$	2.00	\$	0.62	\$	_	\$	_	\$
Cash dividends declared per share of Preferred C Shares	\$	2.00	\$	2.00	\$	2.00	\$	2.00	\$ 2.00
Cash dividends declared per share of Preferred D Shares	\$	2.00	\$	2.00	\$	2.00	\$	2.00	\$ 2.00
Weighted average number of shares of Common Stock outstanding, basic and diluted	10	00,932,876	6 101,604,339 101,686,3			101,686,312		102,617,944	113,716,354

		Yea	r En	ided December		
	2017	2018		2019	2020	2021
		(in th	iousa	nds of U.S. dollars)		
OTHER FINANCIAL DATA						
Net cash provided by operating activities	\$ 50,101	\$ 85,449	\$	58,284 \$	63,376	\$ 217,208
Net cash (used in)/provid- ed by investing activities	(39,590)	(63,670)		(36,785)	(34,784)	 8,554
Net cash (used in)/provid- ed by financing activities	(47,060)	(15,580)		8,540	(9,293)	(225,906)
Net (decrease)/increase in cash and cash equivalents and restricted cash ⁽¹⁾	(36,549)	6,199		30,039	19,299	(144)

		Year	Ended December		
	2017	2018	2019	2020	2021
		(in thou	isands of U.S. dollars)		
BALANCE SHEET DATA					
Total current assets	79,086	101,262	135,989	134,734	124,116
Total fixed assets	946,529	963,887	964,000	951,290	952,813
Other non-current assets	9,482	11,050	14,654	19,605	17,391
Total assets	1,035,097	1,076,199	1,114,643	1,105,629	1,094,320
Total current liabilities	36,933	54,606	86,784	104,715	88,692
Long-term debt, net of current portion and of deferred finance charges	541,816	538,508	536,995	531,883	315,796
Total liabilities	578,749	593,367	624,701	642,770	415,080
Mezzanine equity	—	16,998	17,200	18,112	—
Common stock, \$0.001 par value	102	103	104	102	122
Total shareholders' equity	456,348	465,834	472,742	444,747	679,240
Total liabilities and shareholders' equity	1,035,097	1,076,199	1,114,643	1,105,629	1,094,320

A. Operating Results

Our operating results are largely driven by the following factors:

- ~ Ownership days. We define ownership days as the aggregate number of days in a period during which each vessel in our fleet has been owned by us. Ownership days are an indicator of the size of our fleet over a period and affect both the amount of revenues and the amount of expenses that we record during a period.
- ~ Available days. We define available days (also referred to as voyage days) as the total number of days in a period during which each vessel in our fleet was in our possession net of off-hire days associated with scheduled maintenance, which includes major repairs, drydockings, vessel upgrades or special or intermediate surveys. Available days are used to measure the number of days in a period during which vessels should be capable of generating revenues.
- ~ Operating days. We define operating days as the number of our available days in a period less the aggregate number of days that our vessels are off-hire due to any reason, excluding scheduled maintenance. Operating days are used to measure the aggregate number of days in a period during which vessels actually generate revenues.
- ~ Fleet utilization on ownership days. We calculate fleet utilization on ownership days by dividing the number of our operating days during a period by the number of our ownership days during that period. This measure demonstrates the percentage of time in the relevant period our vessels generate revenue. During the three years ended December 31, 2021, our average annual fleet utilization on ownership days rate was approximately 93.33%.
- ~ Fleet utilization on available days. We calculate fleet utilization on available days by dividing the number of operating days by the number of our available days during that period. Fleet utilization is used to measure a company's ability to efficiently find suitable employment for its vessels and minimize the number of days that its vessels are off-hire for reasons such as

scheduled repairs, vessel upgrades, drydockings or special surveys. During the three years ended December 31, 2021, our average annual fleet utilization on available days rate was approximately 96.03%.

~ Time charter equivalent rates. We define time charter equivalent rates ("TCE rates") as our revenues less commissions and rarely employed our vessels on voyage charters and, as a result, generally our TCE rates approximate our time charter rates.

The following table reflects our revenues, commissions, voyage expenses, time charter equivalent revenue, available days and time charter equivalent rate for the periods indicated:

	Year Ended December 31,					
		2020		2021		
	(in thousands of U.S. dollars except available days and time charter equivalent rate)					
Revenues	\$	206,035	\$	343,475		
Less commissions		7,877		14,444		
Less voyage expenses		41,582		9,753		
Time charter equivalent revenue	\$	156,576	\$	319,278		
Available days		14,829		14,678		
Time charter equivalent rate	Ś	10,559	Ś	21,752		

- calculated by dividing general and administrative expenses by ownership days for the relevant period.
- Daily management fees are calculated by dividing management fees by ownership days for the relevant period.
- ~ Daily company administration expenses. We define company administration expenses to include expenses incurred related ministration expenses by ownership days for the relevant period.

The following table reflects our ownership days, available days, operating days, fleet utilization, TCE rates, daily vessel operating expenses, daily vessel operating expenses excluding drydocking and pre-delivery expenses, daily general and administrative expenses and daily management fees for the periods indicated:

	Year ended Decemb	er 31,
	2020	2021
Ownership days	15,266	14,916
Available days	14,829	14,678
Operating days	13,709	14,415
Fleet utilization on ownership days	89.80 %	96.64 %

voyage expenses during a period divided by the number of our available days during the period. TCE rate is a standard shipping industry performance measure used primarily to compare daily earnings generated by vessels on period time charters and spot time charters with daily earnings generated by vessels on voyage charters, because charter rates for vessels on voyage charters are generally not expressed in per day amounts, while charter rates for vessels on period time charters and spot time charters generally are expressed in such amounts. We use TCE to compare period-to-period changes in our performance despite changes in the mix of charter types and it assists investors and our management in evaluating our financial performance. We have only

~ Daily vessel operating expenses. We define vessel operating expenses to include the costs for crewing, insurance, lubricants, spare parts, provisions, stores, repairs, maintenance, statutory and classification expense, drydocking, intermediate and special surveys, tonnage taxes and other miscellaneous items. Daily vessel operating expenses are calculated by dividing vessel operating expenses by ownership days for the relevant period. Our ability to control our fixed and variable expenses, including our daily vessel operating expenses, also affects our financial results. In addition, factors beyond our control can cause our vessel operating expenses to increase, including developments relating to market premiums for insurance, cost of lubricants and changes in the value of the U.S. dollar compared to currencies in which certain of our expenses are denominated, such as certain crew wages. Daily vessel operating expenses excluding drydocking and pre-delivery expenses. We calculate daily vessel operating expenses excluding drydocking and pre-delivery expenses by dividing vessel operating expenses excluding drydocking and pre-delivery expenses for the relevant period by ownership days for such period. This measure assists our management and investors by increasing the comparability of our performance from period to period. Drydocking expenses include costs of shipyard, paints and agent expenses, and pre-delivery expenses include initially supplied spare parts, stores, provisions and other miscellaneous items provided to a newbuild or second-hand acquisition prior to their operation, which costs may vary from period to period.

Daily general and administrative expenses. We define general and administrative expenses to include daily management fees and daily company administration expenses as defined below. Daily vessel general and administrative expenses are

~ Daily management fees. We define management fees to include the fees payable to our Managers for managing our fleet.

to the administration of our company such as legal costs, audit fees, independent directors' compensation, listing fees to NYSE and other miscellaneous expenses. Daily company administration expenses are calculated by dividing company ad-

Fleet utilization on available days	92.45 %	98.21 %
TCE rates	\$ 10,559	\$ 21,752
Daily vessel operating expenses	\$ 4,591	\$ 4,830
Daily vessel operating expenses excluding drydocking and pre-delivery expenses	\$ 4,226	\$ 4,529
Daily general and administrative expenses consisting of:	\$ 1,408	\$ 1,508
(a) Daily management fees	\$ 1,237	\$ 1,289
(b) Daily company administration expenses	\$ 171	\$ 220

Revenues

Our revenues are driven primarily by the number of vessels in our fleet, the number of days during which our vessels operate and the amount of daily charter rates that our vessels earn under our charters, which, in turn, are affected by a number of factors, including:

- ~ levels of demand and supply in the drybulk shipping industry;
- ~ the age, condition and specifications of our vessels;
- the duration of our charters:
- ~ our decisions relating to vessel acquisitions and disposals;
- the amount of time that we spend positioning our vessels;
- ~ the availability of our vessels, which is related to the amount of time that our vessels spend in drydock undergoing repairs and the amount of time required to perform necessary maintenance or upgrade work; and
- other factors affecting charter rates for drybulk vessels.

Revenue is recognized as earned on a straight-line basis over the charter period in respect of charter agreements that provide for varying rates. The difference between the revenue recognized and the actual charter rate is recorded either as unearned revenue of charter type, are always charged to us and are deferred and amortized over the related charter period and are presented as a separate line item in revenues to arrive at net revenues in the accompanying consolidated statements of operations.

Revenues are generated from time charters, period and spot, and voyage charters. Revenues from our time charters comprised 100.0%, 98.6% and 98.3%, respectively, of our revenues for the years ended December 31, 2019, 2020 and 2021, from which our period time charters comprised 67.7%, 48.7% and 75.1%, respectively, and our spot time charters comprised 32.3%, 49.9% and 23.2%, respectively, of our revenues for the years ended December 31, 2019, 2020 and 2021. Revenues of our voyage charter comprised 1.4% and 1.7% of our revenues for the years ended December 31, 2020 and 2021, respectively. There were no voyage charters during the year ended December 31, 2019.

Unearned Revenue / Accrued Revenue

Unearned revenue as of December 31, 2021 includes: (i) cash received prior to the balance sheet date relating to services to be rendered after the balance sheet date amounting to \$7.0 million and (ii) deferred revenue resulting from straight-line revenue recognition in respect of charter agreements that provide for variable charter rates amounting to \$12.0 million.

Unearned revenue as of December 31, 2020 includes: (i) cash received prior to the balance sheet date relating to services to be rendered after the balance sheet date amounting to \$4.7 million and (ii) deferred revenue resulting from straight-line revenue recognition in respect of charter agreements that provide for variable charter rates amounting to \$5.1 million.

Accrued revenue as of December 31, 2021 represents revenue in the amount of \$0.9 million earned prior to cash being received in respect of charter agreements that provide for variable charter rates.

Accrued revenue as of December 31, 2020 represents revenue in the amount of \$0.6 million earned prior to cash being received in respect of charter agreements that provide for variable charter rates.

Commissions

58

We pay commissions currently ranging up to 5.0% on our period time and spot time charters, to unaffiliated ship brokers, to brokers associated with our charterers and to our charterers. These commissions are directly related to our revenues, from which they are deducted. The amount of our total commissions to unaffiliated ship brokers and other brokers associated with our charterers and to our charterers might grow, as revenues increase due to improving market conditions and delivery of our contracted newbuild vessels, or decrease as a result of deteriorating market conditions. These commissions do not include fees we pay to our Managers, which are described under "Item 4. Information on the Company—B. Business Overview—Management of Our Fleet."

Voyage Expenses

We charter our vessels primarily through period time charters and spot time charters under which the charterer is responsible for most voyage expenses, such as the cost of bunkers, port expenses, agents' fees, canal dues, extra war risks insurance and any other expenses related to the cargo. We are responsible for the remaining voyage expenses such as draft surveys, hold cleaning, bunkers during ballast period or for vessel repositioning, courier and other minor miscellaneous expenses related to the voyage. We expect that our voyage expenses will decrease in the future if fewer vessels are employed in the spot market, in which case vessel repositioning costs should decrease. We generally do not employ our vessels on voyage charters under which we would be responsible for all voyage expenses.

Vessel Operating Expenses

Vessel operating expenses include costs for crewing, insurance, lubricants, spare parts, provisions, stores, repairs, maintenance, statutory and classification expense, drydocking, intermediate and special surveys, tonnage taxes and other minor miscellaneous items. We expect that our vessel operating expenses will slowly increase in the future as our fleet grows. Our crewing costs, which are a significant part of our vessel operating expenses, may increase in the future due to the limited supply and increase in demand for well-gualified crew. Furthermore, we expect that insurance costs, drydocking, maintenance, spare parts and stores costs will increase from the levels achieved in 2021 as our vessels age. A portion of our vessel operating expenses including crew wages paid to our Greek crew members are in currencies other than the U.S. dollar. These expenses may increase or decrease as a result of fluctuation of the U.S. dollar against these currencies.

Depreciation

We depreciate our drybulk vessels on a straight-line basis over the expected useful life of each vessel. Depreciation is based on the cost of the vessel less its estimated residual value. We estimate the useful life of our vessels to be 25 years from the date of initial delivery from the shipyard. Second-hand vessels are depreciated from the date of their acquisition through their remaining estimated useful life. Furthermore, we estimate the residual value of our vessels is equal to the product of its lightweight tonnage and estimated scrap rate, which is estimated to be \$182 per light-weight ton.

Vessels, Net

Vessels are stated at their historical cost, which consists of the contracted purchase price and any direct material expenses incurred upon acquisition (including improvements, on-site supervision expenses incurred during the construction period if the vessels are newbuilds, commissions paid, delivery expenses and other expenditures to prepare the vessel for her initial voyage), less accumulated depreciation and impairment charges, if any. Financing costs incurred during the construction period of the vessels if the vessels are newbuilds are also capitalized and included in the vessels' cost. Certain subsequent expenditures for conversions and major improvements are also capitalized if it is determined that they appreciably extend the life, increase the earning capacity or improve the efficiency or safety of the vessels.

As of December 31, 2020 and 2021, we capitalized interest amounting to \$184 thousand and \$57 thousand, respectively.

General and Administrative Expenses

General and administrative expenses consist of management fees paid to our Managers and expenses incurred relating to the administration of the Company.

Management fees paid to our Managers include services offered to us for managing our vessels (i.e., chartering, operations, technical, supply, crewing and accounting services), the services provided to us by our executive officers as well as the preparation of disclosure documents and the preparation for compliance with the Sarbanes-Oxley Act. Pursuant to the terms of the Management Agreements with our Managers, for the provision of such services, we pay a daily ship management fee of €875 per vessel and pay Safe Bulkers Management an annual ship management fee of €3.50 million.

Expenses related to the administration of our company primarily include legal costs, audit fees, independent directors' compensation, listing fees to the NYSE and other miscellaneous expenses such as director and officer liability insurance costs and public relations expenses.

Interest Expense and Other Finance Costs

We incur interest expense on outstanding indebtedness under our existing loan and credit facilities, which we include in interest expense. We also incurred financing costs in connection with establishing those facilities, which are deferred and amortized over the period of the facility. The amortization of the finance costs is included in amortization and write-off of deferred finance charges. We will incur additional interest expense in the future on our outstanding borrowings and under future borrowings.

Inflation

Inflation has only a moderate effect on our expenses given current economic conditions. In the event that significant global inflationary pressures appear, these pressures would increase our operating, voyage, administrative and financing expenses.

Early Redelivery Income/(Cost), Net

Early redelivery cost reflects amounts payable to charterers for early termination of a period time charter resulting from our request for early redelivery of a vessel. We generally request such early redelivery when we would like to take advantage of a favorable period time charter market environment and believe that an opportunity to enter into a similarly priced period time charter is not likely to be available when the relevant vessel is scheduled to be redelivered.

Early redelivery income reflects amounts payable to us for early termination of a period time charter resulting from a charterer's request for early redelivery of a vessel. We may accept such requests from charterers when we believe that we are compensated for a substantial portion of the contracted revenue, reduce our third party risk or maintain the opportunity to re-employ the vessel either in the spot market or in the period time charter market at adequate levels.

We have entered into such arrangements for early redelivery, and incurred such costs or earned such income in the past and we may continue to do so in the future, depending on market conditions.

Results of Operations

Year ended December 31, 2021 compared to year ended December 31, 2020 During the year ended December 31, 2021, we had an average of 40.9 drybulk vessels in our fleet. During the year ended De-

Annual Report

cember 31, 2020, we had an average of 41.7 drybulk vessels in our fleet.

During the year ended December 31, 2021, we acquired the second-hand Panamax vessels Paraskevi 2 and Koulitsa 2 and the second hand Post Panamax vessel Venus Harmony and we obtained a right of use asset, the second-hand Capesize vessel Stelios Y.

During the year ended December 31, 2020, we acquired Troodos Oak, a Post-Panamax newbuild vessel.

Revenues

Revenues increased by 66.7%, or \$137.5 million, to \$343.5 million during the year ended December 31, 2021 from \$206.0 million during the year ended December 31, 2020, mainly due to the increase in revenues earned during 2021 due to the higher prevailing market rates, assisted by the additional revenues earned by our scrubber fitted vessels.

Commissions

Commissions to unaffiliated ship brokers, other brokers associated with our charterers and our charterers during the year ended December 31, 2021 amounted to \$14.4 million, an increase of \$6.5 million, or 82.3%, compared to \$7.9 million during the year ended December 31, 2020. Commissions as a percentage of revenues increased to 4.2% of revenues during the year ended December 31, 2021 compared to 3.8% of revenues for the year ended December 31, 2020.

Voyage expenses

During the year ended December 31, 2021, we recorded voyage expenses of \$9.8 million, compared to \$41.6 million during the year ended December 31, 2020, a 76.4% decrease mainly due to decreased vessel repositioning expenses, increased prices of fuel sold as well as decreased quantity of bunkers consumed under certain time charters for which the Company receives variable consideration based on charterers consumption.

Vessel operating expenses

Vessel operating expenses increased by 2.7% to \$72.0 million during the year ended December 31, 2021 from \$70.1 million during the year ended December 31, 2020, despite a 2.3% decrease in ownership days from 15.266 in 2020 to 14.916 in 2021. Daily operating expenses increased by 5.2% to \$4,830 during the year ended December 31, 2021 from \$4,591 during the year ended December 31, 2020.

Vessel operating expenses increased as a net result of the following:

- (i) the increase in crew wages, repatriation and related crew costs expenses by 7.0% to \$36.8 million in 2021, compared to \$34.4 million in 2020, primary due to increased repatriation, travelling and various crew expenses mainly as a result of 2019-nCoV;
- (ii) the increase in cost of spares, stores and provisions by 4.0% to \$15.5 million in 2021 compared to \$14.9 million in 2020, primary due to increased transportation and delivery costs as a result of 2019-nCoV and to completed and forthcoming drydockings affecting costs of spares;
- (iii) the decrease in repairs, maintenance and drydocking costs by 12.9% to \$8.8 million in 2021, compared to \$10.1 million in 2020, primarily due to less vessels dry docked during 2021. During 2021, 7 drydockings were fully completed compared to 10 drydockings fully completed and two partially completed during 2020; and
- (iv) the decrease in lubricant costs by 7.3% to \$3.8 million in 2021, compared to \$4.1 million in 2020, primarily due to reduced consumption as a result of decreased ownership days in 2021 compared to 2020.

Other factors influencing vessel operating expenses, such as taxes, insurance and other miscellaneous expenses, had a minor effect on the increased operating expenses.

The Company expenses drydocking and pre-delivery costs as incurred, which costs may vary from period to period. Vessel operating expenses excluding vessel drydocking and pre-delivery costs increased by 4.8% to \$67.6 million in 2021, compared to \$64.5 million in 2020, due to increased transportation and delivery costs as a result of 2019-nCoV and to completed dry-dockings affecting costs of spares and repairs and maintenance as above. Drydocking expense is related to the number of drydockings in each period and pre-delivery expense is related to the number of vessel deliveries and second-hand acquisitions in each period. Certain other shipping companies may defer and amortize drydocking expense. Daily operating expenses, excluding vessel drydocking and pre-delivery costs, increased by 7.2% to \$4,529 during the year ended December 31, 2021 from \$4,226 during the year ended December 31, 2020.

Gain on sale of assets

50

Gain on sale of assets amounted to \$11.6 million during the year ended December 31, 2021, compared to zero during the year ended December 31, 2020, as a result of the net gain of \$11.6 million on the sale of 7 of our vessels in 2021.

Depreciation and amortization

Depreciation and amortization expense decreased by 3.5% to \$52.4 million during the year ended December 31, 2021, compared to \$54.3 million during the year ended December 31, 2020, as a result of the cessation of depreciation for the seven vessels which were sold during 2021, partially offset by the additional depreciation for the three vessels acquired during 2021 and the amortization of the right of use asset for one vessel which was acquired under a finance lease.

General and administrative expenses

General and administrative expenses increased by 4.7% to \$22.5 million during the year ended December 31, 2021, compared to \$21.5 million during the year ended December 31, 2020. The increase of \$1.0 million is mainly due to the increase in the management fees charged by our Managers of \$19.2 million in 2021 from \$18.9 million in 2020 and as a result of increased personnel expenses and third party fees of the company. Management fees in 2021 compared to 2020 increased due to the strengthening of the exchange rate of Euro versus USD partially offset by the decrease of ownership days from 15,266 in 2020 to 14,916 in 2021.

- As a result:
- ~ Daily general and administrative expenses which consist of daily management fees and daily company administration ex-December 31, 2020:
- the year ended December 31, 2020; and
- \$171 during the year ended December 31, 2020.

Interest expense

Interest expense decreased by 30.7% to \$14.7 million during the year ended December 31, 2021, compared to \$21.2 million, during the year ended December 31, 2020. This was due to the decrease in the weighted average interest rate of our outstanding indebtedness of 2.642% per annum ("p.a.") for the year ended December 31, 2021, compared to the weighted average interest rate of our outstanding indebtedness of 3.382% p.a. for the year ended December 31, 2020, and the decrease in average loans outstanding of \$548.6 million during the year ended December 31, 2021, compared to the average loans outstanding of \$621.6 million during the year ended December 31, 2020. The total principal amount of loans outstanding as of December 31, 2021 was \$360.3 million, compared to \$616.2 million as of December 31, 2020.

The discussion relating to the year ended December 31, 2020 compared to year ended December 31, 2019, can be found in the Company's 20-F for the year ended December 31, 2020 filed with the SEC on March 30, 2021, under ITEM 5. OPERATING AND FINANCIAL REVIEW AND PROSPECTS - Year ended December 31, 2020 compared to year ended December 31, 2019.

B. Liquidity and Capital Resources

As of December 31, 2021, we had liquidity of \$296.2 million consisting of cash, cash equivalents, bank time deposits and restricted cash of \$112.3 million, \$137.7 million available under our revolving credit facilities, up to \$20.0 million available under a financing agreement and \$26.2 million available under a sale and lease back agreement that one of our subsidiaries entered into in 2020. The Company had an existing fleet of 39 vessels and nine newbuild vessels in our orderbook. Our aggregate remaining contractual obligations as of December 31, 2021 were \$689.2 million of which \$128.0 payable in 2022, \$298.7 million payable in 2023 and 2024, \$206.6 million payable in 2025 and 2026 and \$55.9 million payable 2027 onwards. The aggregate remaining contractual obligations consist of:

- i) \$360.3 million of aggregate debt outstanding of which \$41.2 million relates to the current portion of long term debt payable within 2022:
- of which \$56.7 million payable in 2022;
- fees and the supervision fees, of which \$19.8 million payable in 2022:
- our interest rate swaps, of which \$10.1 million payable in 2022;
- in 2022.

As of March 18, 2022, we had liquidity of \$382.0 million consisting of cash, cash equivalents, bank time deposits and restricted cash of \$188.1 million, \$147.7 million available under the revolving credit facilities and up to \$20.0 million available under a financing agreement and \$26.2 million available under a sale and lease back agreement that one of our subsidiaries entered into in 2020. The Company had an existing fleet of 40 vessels and nine newbuild vessels in our orderbook. The aggregate remaining capital expenditure requirements for the acquisition of the nine newbuilds, amounted to \$241.5 million, of which \$52.5 million is payable in 2022, \$141.6 million payable in 2023 and \$47.4 million payable in 2024. Further we had \$427.2 million of aggregate debt outstanding, including the Bond issued in February 2022, of which \$23.3 million relates to the current portion of long term debt payable within 2022.

Our primary liquidity needs are to fund financing expenses, debt repayment or refinancing, vessel operating expenses, general and administrative expenses, capital expenditures in relation to vessel acquisitions and vessel improvements, partial redemption of preferred shares and dividend payments to our shareholders. We anticipate that our primary sources of funds will be existing cash and cash equivalents and bank time deposits which as of December 31, 2021 amounted to \$102.1 million, cash generated from operations, available amounts under our revolving credit facilities of up to \$137.7 million, committed aggregate borrowing capacity of up to \$46.2 million and, possibly, other future equity or debt financing.

In our opinion, the contracted cash flow from operations, the committed borrowing capacity and the existing cash and cash equivalents will be sufficient to fund the operations of our fleet and any other present financial requirements of the Company, including our working capital requirements, and our capital expenditure requirements at least through the end of the first guarter of 2023. However, we may seek and refinance our debt which may result in additional indebtedness and/or deferring repayments to later periods, and/or lower interest rates to maintain a strong cash position. In addition we may issue common equity including sales under our ATM Program. Future needs in relation to financing and investing activities may involve equity issuance or refinancing of existing debt and financing of any future fleet replacement and expansion program or fleet upgrades and improvements, in addition to use of

penses, increased by 7.1% to \$1,508 during the year ended December 31, 2021, from \$1,408 during the year ended

~ Daily management fees increased by 4.2% to \$1,289 during the year ended December 31, 2021, from \$1,237 during

~ Daily company administration expenses decreased by 28.1% to \$219 during the year ended December 31, 2021, from

ii) \$240.0 million of remaining capital expenditure requirements relating to the purchase consideration of the nine newbuilds,

iii) \$50.9 million of payments to our Managers which represent the daily and annual ship management fees, the acquisition

iv) \$37.7 million of interest payments consisting of estimated interest payments we expect to make with respect to our longterm debt obligations, reflecting an assumed LIBOR-based applicable interest rate of 0.339% (the six-month LIBOR rate as of December 31, 2021) plus the relevant margin of the applicable credit facility, and the estimated net settlement of

v) \$0.3 million of the remaining vessel upgrades and improvements, relating to BWTS and Scrubber investments, all payable

our existing cash and operating cash surplus. Our ability to obtain bank financing or to access the capital markets for future offerings may be limited by our financial condition at the time of any such financing or offering, including the actual or perceived credit guality of our charterers and the market value of our fleet, as well as by adverse market conditions resulting from, among other things, general economic conditions, weakness in the financial and equity markets and contingencies and uncertainties that are beyond our control. To the extent that market conditions deteriorate, charterers may default or seek to renegotiate charter contracts, and vessel valuations may decrease, resulting in a breach of our debt covenants. In addition, refinancing of our existing debt in the future may be difficult. Our contracted revenues may decrease and we may be required to make additional prepayments under existing loan facilities, resulting in additional financing needs.

A failure to fulfill our capital expenditures commitments generally results in a forfeiture of advances paid with respect to the contracted newbuild vessel and a write-off of capitalized expenses. In addition, we may also be liable for other damages for breach of contract. A failure to satisfy our financial commitments could result in the acceleration of our indebtedness and foreclosure on our vessels. Such events could adversely impact the dividends we intend to pay, and could have a material adverse effect on our business, financial condition and results of operation.

We paid dividends to our common shareholders each guarter between the date of our initial public offering in June 2008 and the second guarter of 2015. During 2021, the Company declared and paid four guarterly consecutive dividends of \$0.50 per share of Series C Preferred Shares, totaling \$4.6 million, and four guarterly consecutive dividends of \$0.50 per share of Series D Preferred Shares, totaling \$6.4 million. In January 2022, we declared and paid a dividend of \$0.50 per share for each of Series C Preferred Shares, totaling \$1.1 million, and of Series D Preferred Shares, totaling \$1.6 million.

In March 2022, we declared a cash dividend of \$0.05 per share of Common Stock which was paid on March 28, 2022 to shareholders of record on March 21, 2022. This is the first dividend we have paid on our shares of Common Stock since August 2015.

Our future liquidity needs will impact our dividend policy. The declaration and payment of dividends, if any, will always be subject to the discretion of the Board of Directors of the Company. There is no guarantee that the Company's Board of Directors will determine to issue cash dividends in the future. The timing and amount of any dividends declared will depend on, among other things: (i) the Company's earnings, fleet employment profile, financial condition and cash requirements and available sources of liquidity; (ii) decisions in relation to the Company's growth, fleet renewal and leverage strategies; (iii) provisions of Marshall Islands and Liberian law governing the payment of dividends; (iv) restrictive covenants in the Company's existing and future debt instruments; and (v) global economic and financial conditions. In addition, cash dividends on our Common Stock are subject to the priority of dividends on our Preferred Shares.

On July 13, 2020, we filed a shelf registration statement to prepare for our ATM Program. On August 7, 2020 we filed a prospectus supplement to commence our ATM Program of up to \$23.5 million of our common stock. We entered into a sales agreement with DNB Markets, Inc. ("DNB") as our sales agent, relating to the shares of our common stock, par value \$0.001 per share, offered by this prospectus supplement and the accompanying prospectus. In accordance with the terms of the sales agreement. we may, through our sales agent, offer and sell from time to time shares of our common stock having an aggregate offering price of up to \$23.5 million. On May 26, 2021, we entered into a second prospectus supplement in order to upsize our ATM Program offering to \$100.0 million. With DNB still engaged as our sales agent, we entered into Amendment No. 1 to the sales agreement to continue our ATM Program. As of December 31, 2021, we issued and sold 19,417,280 shares under the ATM program for net proceeds of approximately \$71.5 million. We have not sold any shares of common stock under the ATM Program during the fourth quarter of 2021 through to March 18, 2022.

In February 2022, Safe Bulkers Participations successfully completed a public offer in Greece of €100,000,000 of an unsecured bond that was admitted for trading in the Athens Exchange under the ticker symbol SBB1. The Bond is guaranteed by the Company, is non-amortizing, matures in February 2027, and carries a coupon of 2.95% payable semi-annually. It may be redeemed early by the Company in part or in full after February 2024, subject to the payment of premium ranging from 1.5% to 0.5% of the redeemed amount depending on the timing of the redemption. The net proceeds of the offering are intended to be used for the acquisition of vessels, redemption of preferred shares, repayment of debt and/or general corporate purposes. One of the independent members of the board of directors of the Company currently serves as the Chief Executive Officer of the financial institution that was the adviser and one of the lead underwriters in the public offer of the Bond. The transaction was evaluated and approved by the board of directors of the Company excluding that independent member of the board of directors of the Company.

As of December 31, 2021, and as of December 31, 2020, we did not have any off-balance sheet arrangements.

Cash Flows

Cash and cash equivalents increased to \$101.0 million as of December 31, 2021, compared to \$90.0 million as of December 31. 2020. We consider highly liquid investments such as time deposits and certificates of deposit with an original maturity of three months or less to be cash equivalents. Cash and cash equivalents were primarily held in U.S. dollars.

Net Cash Provided by Operating Activities

Net cash provided by operating activities amounted to \$217.2 million in 2021 and \$63.4 million in 2020, consisting of net income after non-cash items of \$210.5 million and \$44.9 million respectively plus an increase in working capital of \$6.7 million and \$18.5 million during 2021 and 2020, respectively.

The major drivers of the change of net cash provided by operating activities are the increased inflows related to net revenues of \$130.8 million in 2021 compared to 2020, the decreased cash outflows related to voyage expenses of \$31.8 million in 2021 compared to 2020, and the decreased outflows related to interest expense of \$6.5 in 2021 compared to 2020, counter balanced by the increased outflows related to the operating expenses of \$1.9 million in 2021 compared to 2020 and the increased cash outflows related to general and administrative expenses of \$1.0 million in 2021 compared to 2020. The major drivers of the

Net Cash (Used in)/ Provided by Investing Activities

Net cash flows provided from investing activities were \$8.6 million for the year ended December 31, 2021 compared to cash flows used in investing activities of \$34.8 million for the year ended December 31, 2020. The increase in cash flows provided by investing activities of \$43.3 million from 2020 is mainly attributable to the following factors: (i) an increase of \$107.1 in proceeds from sale of assets during the year ended December 31, 2021 compared to the same period of 2020 and (ii) a net decrease of \$10.7 million in time deposits during the year ended December 31, 2021, compared to a net decrease of \$15.7 million during the same period of 2020 offset by an increase of \$58.8 million in payments for vessel acquisitions, advances for vessels under construction and major improvements during the year ended December 31, 2021 compared to the same period of 2020.

Net Cash Used in Financing Activities

Net cash flows used in financing activities were \$225.9 million for the year ended December 31, 2021, compared \$9.3 million for the year ended December 31, 2020. This increase in cash flows used in financing activities of \$216.6 million, compared to the year ended December 31, 2020, is mainly attributable to an increase of \$352.7 million in long term debt principal payments, an increase of \$17.7 in redemption of preferred stock, an increase of \$9.8 in finance lease payments and an increase of \$0.7 million in the payment of deferred financing costs compared to the year ended December 31, 2020, offset by an increase in proceeds from long-term debt by \$86.4 million, a decrease in repurchases of common and preferred stock by \$6.1 million, an increase of \$71.5 in proceeds from issuance of common stock and a decrease of \$0.3 in dividend payments compared to the year ended December 31, 2020.

The discussion relating to the cash flows for the year ended December 31, 2020 compared to year ended December 31, 2019, can be found in the Company's 20-F for the year ended December 31, 2020 filed with the SEC on March 30, 2021, under ITEM 5. OPERATING AND FINANCIAL REVIEW AND PROSPECTS - B. Liquidity and Capital Resources.

Credit Facilities

We operate in a capital intensive industry which requires significant amounts of investment, and we fund a portion of this investment through long-term debt. We or our subsidiaries have generally entered into financing arrangements in order to finance the acquisition of our vessels, to refinance existing indebtedness and for general corporate purposes. In 2021, (a) two of our subsidiaries consummated sale and lease back transactions for two of our vessels, whereby the two vessels were sold to third parties and immediately leased back to us under bareboat charters for ten years with a purchase obligation for both vessels at the end of the bareboat period and with purchase options at predetermined dates and prices during the period of the bareboat charter. The proceeds from these transactions were used for general corporate purposes. In view of the purchase obligation at the end of the bareboat charters, we have assessed that these transactions are financing transactions, (b) one our subsidiaries entered into a sale and lease back transaction for one of our vessels, whereby the vessel was sold to a third party and immediately leased back to us under bareboat charter for seven years, with a purchase option five years and six months after the commencement of the bareboat charter. We have verbally committed to exercise this purchase option, and, in view of this, we have assessed that this should be recorded as a financing transaction. (d) seven of our subsidiaries entered into a credit facility which was used to refinance loan facilities secured by eight vessels, seven of which secure the new credit facility, (e) we entered into a credit facility that was used to refinance a credit facility with the same financial institution, secured by six vessels, five of which secure the new credit facility, and (f) we entered into a credit facility secured by six of our vessels, that were used to refinance loan facilities secured by five of these vessels, and the repurchase of one vessel under a sale and leaseback agreement.

During 2021, we received proceeds of \$178.8 million under our credit and financing facilities and we repaid \$434.7 million of our indebtedness. As of December 31, 2021, we had 17 outstanding financing arrangements with a combined outstanding balance of \$360.3 million. These debt facilities had maturity dates between 2024 and 2031. For a description of our debt facilities as of December 31, 2021, please see Note 8 of the consolidated financial statements included elsewhere in this annual report. During 2022, we are scheduled to repay \$41.2 million of our long-term debt outstanding as of December 31, 2021.

The term of our 17 financing arrangements outstanding as of December 31, 2021, ranged from three to 10 years. They are repaid by monthly or, quarterly principal installments and a balloon payment due on maturity. We generally pay interest at LIBOR plus a margin, except for five facilities, where a portion of the principal amounts is deemed to bear interest at a fixed rate. Please see Note 8 of the consolidated financial statements included elsewhere in this annual report.

The obligations under our financing arrangements are secured by, among other types of security, first priority mortgages over the vessels owned by the respective borrower subsidiaries, first priority assignments of all insurances and earnings of the mortgaged vessels or ownership of the vessels under sale and leaseback financing and guarantees by us. One of the credit facilities that we have entered into is presently not secured by any securities.

Refer to Note 8 of the consolidated financial statements included elsewhere in this annual report.

Covenants Under Credit Facilities

The credit facilities impose operating and financial restrictions on us. These restrictions in our existing credit facilities generally limit our subsidiaries' ability to, among other things, and subject to exceptions set forth in such credit facilities:

cash inflow of the working capital during 2021 are the decreased inventories of \$3.9 million, as a result of the decreased bunker

63

Annual Report

- ~ enter into certain long-term charters without the lenders' consent;
- incur additional indebtedness, including through the issuance of guarantees;
- ~ change the flag, class or management of the vessel mortgaged under such facility or terminate or materially amend the management agreement relating to such vessel;
- create liens on their assets;
- ~ make loans:
- ~ make investments;
- ~ make capital expenditures:
- ~ undergo a change in ownership or control or permit a change in ownership and control of our Managers;
- sell the vessel mortgaged under such facility; and
- ~ change our chief executive officer.

Our existing credit facilities also require certain of our subsidiaries to maintain financial ratios and satisfy financial covenants. Depending on the credit facility, certain of our subsidiaries are subject to financial ratios and covenants requiring that these subsidiaries:

- ~ meet the Minimum Value Covenant of 105%, 115%, 120% or 135%, as the case may be, for credit facilities outstanding;
- ~ maintain a minimum cash balance per vessel with the respective lender from \$200,000 to \$500,000 as the case may be: and
- ~ ensure that we comply with certain financial covenants under the guarantees described below.

In addition, under guarantees we have entered into with respect to certain of our subsidiaries' existing credit facilities, we are subject to financial covenants. Depending on the facility, these financial covenants include the following:

- ~ under the Consolidated Leverage Covenant, our total consolidated liabilities divided by our total consolidated assets (based on the market value of all vessels owned or leased on a finance lease taking into account their employment, and the book value of all other assets) must not exceed 85%;
- ~ under the Net Worth Covenant, our total consolidated assets (based on the market value of all vessels owned or leased on a finance lease taking into account their employment, and the book value of all other assets) less our total consolidated liabilities must not be less than \$150 million ;
- ~ under the EBITDA Covenant, the ratio of our EBITDA over consolidated interest expense must not be less than 2.0:1, on a trailing 12 months' basis;
- ~ under the Control Covenant, a minimum of 30% or 35%, as the case may be, of our shares shall remain directly or indirectly beneficially owned by the Hajioannou family for the duration of the relevant credit facilities and, in the case of one facility, Polys Hajioannou, is required to beneficially hold a minimum of 20% of the voting and ownership rights; and
- ~ payment of dividends is subject to no event of default having occurred and be continuing or would occur as a result of the payment of such dividends.

The Minimum Value Covenant, Consolidated Leverage Covenant, EBITDA Covenant, Net Worth Covenant and Control Covenant do not apply to the Pinewood and Shikokuepta loan facilities. The EBITDA Covenant does not apply to the Shikokuokto, Gloversix, Pentakomo and Maxdekatria financing agreements and the Monagrouli Ioan facility. The Minimum Value Covenant does not apply to the Maxdeka, Shikoku, Shikokutessera, Glovertwo and Maxtessera financing agreements.

As of December 31, 2021, the Company was in compliance with all debt covenants that were in effect with respect to its loan and credit facilities.

Bond

The Bond is not secured by any of our vessels or any other assets, is guaranteed by us and pays a coupon of 2.95% on a semiannual basis. It matures in February 2027, has no principal payments during its tenor and may be redeemed at our option in part or in full after February 2024, subject to the payment of a premium ranging from 1.5% to 0.5% of the redeemed amount depending on the timing of the redemption.

Covenants Under the Bond

Under the Bond, we are subject to financial covenants, including the following:

- ~ under the Consolidated Leverage Covenant, our total consolidated liabilities divided by our total consolidated assets (based on the market value of all vessels owned or leased on a finance lease taking into account their employment, and the book value of all other assets) must not exceed 85%;
- ~ under the Net Worth Covenant, our total consolidated assets (based on the market value of all vessels owned or leased on a finance lease taking into account their employment, and the book value of all other assets) less our total consolidated liabilities must not be less than \$150 million ;
- ~ under the EBITDA Covenant, the ratio of our EBITDA over consolidated net interest expense must not be less than 2.0:1, on a trailing 12 months' basis;
- ~ payment of dividends is subject to no event of default having occurred and be continuing or would occur as a result of the payment of such dividends.

C. Research and Development, Patents and Licenses

We have not incurred expenditures relating to research and development, patents or licenses for the last three years.

Our results of operations depend primarily on the charter hire rates that we are able to realize, and the demand for drybulk vessel services. During 2017, the BDI experienced significant volatility, reaching an annual low of 685 in February 2017 and an annual high of 1,743 in December 2017. During 2018, the BDI remained volatile, reaching an annual low of 948 in April 2018 and an annual high of 1,774 in July 2018. During 2019, 2020, 2021 and 2022, the BDI, remained volatile, reaching an annual low of 595 in February 2019 and a high of 2,518 in September 2019 for 2019, an annual low of 393 in May 2020 and an annual high of 2,097 in October 2020 for 2020, an annual low of 1,303 on February 10, 2021 and an annual high of 5,650 on October 7, 2021, and a low of 1,296 on January 26, 2022 and a high of 2,727 on March 14, 2022, thus far in 2022. In 2020, the BDI slumped as a result of the 2019-nCoV, in 2021 has improved as a result of improved freight market conditions and in the start of 2022 has remained stable.

As of March 18, 2022, the BDI was 2,605. During the first quarter of 2022, the BDI has increased, despite the continuing effects of the Russia-Ukraine conflict, and the Chinese New Year, where in the past a low charter market has been observed.

The charter rates during the first months of 2022 in the drybulk market reflect in part the fact that the supply of drybulk vessels in the market has been decreasing and the orderbook reached a very low point. Newbuild and second-hand vessel prices have increased during 2021, as a result of the increase in demand for drybulk vessel services influenced by global financial conditions which remain volatile, and remained stable through the first months of 2022, as a result of the Russia -Ukraine conflict during the first months of 2022. Certain events affecting the global economy could also influence the demand for dry-bulk vessels, such as the continuing effects of 2019-nCoV and the impact of the Russia -Ukraine conflict. There has been volatility in recent years in BDI affecting supply and demand equilibrium. See also "Item 3. Key Information—D. Risks Inherent in Our Industry and Our Business— The international drybulk shipping industry is cyclical and volatile, having reached historical highs in 2008 and historical lows in 2016. Charter rates improved in 2019 and declined significantly in 2021, due in part to the impact of 2019-nCoV, which resulted in relatively lower charter rates. Charter rates since significantly improved during 2021. Cyclicality and volatility may lead to reductions in the charter rates we are able to obtain, in vessel values and in our earnings, results of operations and available cash flow."

As of March 18, 2022, 27 of our 40 vessels are employed or scheduled to be employed in period time charters with outstanding duration of more than three months, 16 of which include daily charter rates linked to the BDI. Additionally, we believe we have structured our capital expenditure requirements, debt commitments and liquidity resources in a way that will provide us with financial flexibility (see "Item 5. Operating and Financial Review and Prospects - B. Liquidity and Capital Resources" for more information).

Our TCE rate for the periods ended December 31, 2019, 2020 and 2021 was \$12,805, \$10,559 and \$21,752 respectively, as a result of our increasing exposure to prevailing spot market conditions. During 2021, Viterra B.V. (ex.Glencore Agriculture B.V.) accounted for 16.08% and Cargill International S.A. accounted for 14.62% of our revenues.

During 2021, 7.1% of our revenue was derived from two vessels with long period time charters, contracted in previous years with original durations of 10 to 20 years and with a weighted average TCE rate of \$31,833. The remaining 92.9% of our revenue was derived from the employment of our remaining vessels, under voyage, spot and period time charters with original durations up to 5 years with a TCE rate of \$21,161.

During 2020, 15.9% of our revenue was derived from three vessels with long period time charters, contracted in previous years with original durations of 10 to 20 years and with a weighted average TCE rate of \$29,398. The remaining 84,1% of our revenue was derived from the employment of 39 vessels, under voyage spot and period time charters with original durations up to 5 years with a TCE rate of \$9,110.

As of March 18, 2022, we had a total of 40 vessels in our fleet. As of March 18, 2022, we have contracted 58% of our expected ownership days for the remainder of 2022. Our contracted TCE rate for the remainder of 2022, calculated on the basis of all existing contracts and customary assumptions in relation to voyage expenses, as of March 18, 2022, was \$22,598.

Our employment profile as of March 18, 2022, included one period time charter contract, contracted in previous years with original duration of 20 years, with an average expected remaining charter duration of 9.7 years and with an expected TCE rate for the remainder of 2022 of \$25,051, six period time charter contracts contracted in previous years with original durations of 5 years, with an average expected remaining charter duration of 3.4 years and with an expected TCE rate for the remainder of 2022 of \$17,138, two period time charter contracts contracted in 2021 with original durations of three years, with an average expected remaining charter duration of 2.8 years and with an expected TCE rate for the remainder of 2022 of \$23,500 and 31 spot and period time charters with an expected average remaining charter duration of 4.6 months, and an expected TCE rate of \$24,476. Vessels whose charters expire or are early redelivered or terminated within 2022 will be chartered at prevailing charter market conditions, which may substantially influence our revenues, the valuation of our vessels, our results of operations and our dividend distributions

E. Critical Accounting Estimates

Critical accounting estimates are those estimates made in accordance with generally accepted accounting principles that involve a significant level of estimation uncertainty and have had or are reasonably likely to have a material impact on our financial condition or results of operations of the registrant.

We prepared our consolidated financial statements in accordance with U.S. GAAP, which requires us to make estimates in the application of our accounting policies based on our best assumptions, judgments and opinions. We base these estimates on the information currently available to us and on various other assumptions we believe are reasonable under the circumstances. Actual results may differ from these estimates under different assumptions or conditions. Following is a discussion of the accounting policies that involve a high degree of judgment and the methods of their application. For a further description of our material accounting policies, please read Note 2 of the consolidated financial statements included elsewhere in this annual report.

D. Trend Information

Impairment of Long Lived Assets

56

The Company's long lived assets comprise its owned vessels and the right of use relating to one vessel under a finance lease entered into during 2021 for which ownership will transfer to the Company in 2022.

The Company reviews for impairment its long lived assets held and used whenever events or changes in circumstances indicate that the carrying amount of the assets may not be recoverable. When the estimate of undiscounted cash flows, excluding interest charges, expected to be generated by the use of our long lived asset is less than its carrying amount, we are required to evaluate the long lived asset for an impairment loss. Measurement of the impairment loss is based on the fair value of the long lived asset.

The carrying values of our long lived assets may not represent their fair market value at any point in time since the market prices of second-hand vessels tend to fluctuate with changes in charter rates and the cost of newbuilds. Historically, both charter rates and vessel values tend to be cyclical. Declines in the fair market value of vessels, prevailing market charter rates, vessel sale and purchase considerations, and regulatory changes in drybulk shipping industry, changes in business plans or changes in overall market conditions that may adversely affect cash flows are considered as potential impairment indicators. In the event the independent fair market value of a vessel is lower than its carrying value, we determine undiscounted projected net operating cash flow for such vessel and compare it to the vessel carrying value. Reference to vessel for purposes of this discussion refers to both our vessels and the one vessel for which we have a right of use, unless otherwise stated.

The undiscounted projected net operating cash flows for each vessel are determined by considering the charter revenues from existing time charters for the fixed vessel days and an estimated daily time charter equivalent for the unfixed days, using the twelve month budgeted rates for the unchartered period of the first twelve months, the Forward Freight Agreement ("FFA") rates for the unchartered period of the second twelve months and the most recent historical 10-year average daily rates of similar size vessels thereafter, until the end of the remaining estimated useful life of the asset, adding an estimated premium on future daily charter rates for vessels with installed Scrubbers based on an estimated price difference between the bunker fuel types, until the end of the remaining useful life of the asset, net of brokerage commissions; expected outflows for vessel operating expenses which include drydocking costs, voyage expenses and management fees. The undiscounted cash flows incorporate various factors, such as estimated future charter rates, estimated vessel operating costs, estimated vessel utilization rates, estimated remaining lives of the vessels (including our vessel under finance lease) (assumed to be 25 years from the initial delivery of each vessel from the shipyard) and estimated salvage value of the vessels based on period end ten-year historical average demolition prices per light-weight ton. In addition, the undiscounted cash flow estimates incorporate a probability weighted approach for developing estimates of future cash flows for specific vessels when alternative courses of action, including the likelihood of sale, are under consideration.

Historically, a full shipping cycle has variable duration. Since 2008, when we identified impairment indications for the first time, we have used the ten-year average of the one-year time charter rate for the computation of an estimated daily time charter rate for the unfixed days for each of our vessel types. We use the historical ten-year average, as we believe it captures on average the highs and lows of a full shipping cycle, and therefore, is considered a reasonable estimation of expected future time charter rates over the remaining useful life of our vessels.

These assumptions are based on historical trends as well as future expectations. Although management believes that the assumptions used to evaluate potential impairment are reasonable and appropriate, such assumptions are highly subjective.

Our impairment test as of December 31, 2021, on our vessels, which also involved sensitivity tests on the future time charter rates, (which is the input that is most sensitive to variations), allowing for variances of up to 16.2%, with the exception of one vessel allowing for variances of up to 1.4%, depending on the vessel type on time charter rates from our base scenario, indicated no impairment on any of our vessels. Although the variance of sensitivity tests on the future time charter rates is low, we believe that the shipping cycle has reached its trough based on the current FFA and spot rates for 2021, 2022 and 2023, and the period and spot time charter rates recently contracted by the Company and based on the increased fair values of our vessels. In particular, as of March 18, 2022, our contracted TCE rate for the remainder of 2022, calculated on the basis of all existing contracts and customary assumptions in relation to voyage expenses, was \$22,598, as compared to the lower TCE for 2019, 2020 and 2021 of \$12,805, 10,559, and of \$21,752, respectively. Furthermore from the table below it is evident that the 10 year average historic rate we have used is lower than the 3, 5 and 15 year historical averages.

Our analysis for the year ended December 31, 2020, on our vessels held and used, which also involved sensitivity tests on the future time charter rates, (which is the input that is most sensitive to variations), allowing for variances ranging from 0.7% to 10.0% for eight of our vessels. and higher variations for the remaining fleet, depending on the vessel type on time charter rates from our base scenario, indicated no impairment on any of our vessels that were held and used.

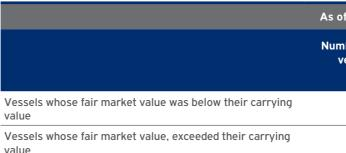
Our comparison of the actual 2021 net receipts to the forecast net receipts used in the impairment test performed for the year ended December 31, 2020 indicated a favorable variance of 139.0%, between actual net receipts during 2021 and net receipts forecast by the Company for the same period, due to improvements in the dry bulk market rates during 2021, which were not anticipated. Our comparison of the actual 2020 net receipts to the forecast net receipts used in the impairment test performed for the year ended December 31, 2019 indicated a negative variance of 42.3%, between actual net receipts during 2020 and net receipts forecast by the Company for the same period, due to the effects of 2019-nCov in the dry bulk market rates during 2020, which were not anticipated.

To assist investors in evaluating the possible impact on future results of operations, the following table shows the effect on the Company's impairment analysis of using the 3-year, 5-year and 15-year historical average daily rates as of December 31, 2021, as opposed to using the 10-year historical average daily rates.

		10-Year	3-Year	Impairme Char		5-Year	Impair Cl	ment narge	15-Year	Impair C	ment harge
	I	Historical Average Daily Rates	Historical Average Daily Rates	(in US millio		Historical Average aily Rates		USD Ilion)	Historical Average aily Rates		n USD illion)
Panamax Class Vessels	\$	11,363	\$ 14,780	-	_	\$ 13,607		—	\$ 18,607		—
Kamsarmax Class Vessels	\$	12,045	\$ 15,666	-	_	\$ 14,423		_	\$ 19,724		_
Post Panamax Class Vessels	\$	12,726	\$ 16,553	-	_	\$ 15,240		—	\$ 20,840		_
Capesize Class Vessels	\$	15,539	\$ 18,236	-	_	\$ 17,369		_	\$ 30,476		_
Total				-	_						

The Company assesses the assumptions used for performing its impairment analysis, and considers the appropriate duration of historical average charter rates to be used.

While the Company intends to continue to hold and operate its vessels as of December 31, 2021, to assist investors in evaluating the possible impact on future results of operations, the following table shows the number of vessels including our vessel for which we have a right of use asset whose estimated basic market value, exceeded their carrying value and their aggregate carrying value in each case, as of December 31, 2020 and December 31, 2021, respectively. For purposes of this calculation, we have assumed that the vessels would be sold at a price that reflects our estimate of their current basic market values. Our estimate of basic market values is determined based on valuations received from third-party independent ship brokers, approved by our banks, who determine the fair value based on recent vessel sales and purchase activity which take into account relevant sales and negotiations in progress, newbuilding prices, demolition prices, rates and trends in relevant sectors, vessel specifications and yards. The carrying value of each of our vessel's does not necessarily represent its fair market value or the amount that could be obtained if the vessel was sold. The Company's estimates of basic market values assume that the vessels are all in good and seaworthy condition without need for repair and, if inspected, would be certified as being in class without recommendations of any kind. In addition, because vessel market values are highly volatile, these estimates may not be indicative of either the current or future prices that the Company could achieve if it were to sell any of the vessels. The Company would not record impairment for any of its vessels for which the fair market value is below its carrying value unless and until the Company either determines to sell the vessel for a loss or determines that the vessel's carrying value is not recoverable.



Total Vessels

Right-of-use asset whose fair market value was below its carrying value

Right-of-use asset whose fair market value, exceeded its carrying value

Total Right-of-use asset

Total

(1) As of December 31, 2020, the aggregate carrying value of these 35 vessels was \$195.9 million more than their fair market value, based on broker quotes. (2) As of December 31, 2021, the aggregate carrying value of these 6 vessels was \$42.4 million more than their fair market value, based on broker quotes.

The decrease of \$153.5 million in the aggregate carrying value of the vessels whose fair market value was below their carrying value as of December 31, 2021, as compared to December 31, 2020, reflects the decline of the effects of 2019-nCoV, which,

s of Decen	nber :	31, 2020	As of December 31, 2021					
lumber of vessels		Aggregate Carrying Value (\$ US Million)	Number of vessels		Aggregate Carrying Value (\$ US Million)			
35	(1)	861.7	6	(2)	202.7			
6		80.5	32		661.7			
41		942.2	38		864.4			
—		—	—		_			
_		_	1		31.9			
—		_	1		31.9			
41		942.2	39		896.3			

along with the recovering shipping cycle, resulted in the increase of global demand for drybulk vessel services, higher charter rates and higher fair market values of vessels.

Recent accounting pronouncements

Refer to Note 2 of the consolidated financial statements included elsewhere in this annual report.

ITEM 6. DIRECTORS, SENIOR MANAGEMENT AND EMPLOYEES

A. Directors and Senior Management

The following table sets forth, as of March 18, 2022, information regarding our directors and executive officers.

Name	Age	Position
Polys Hajioannou	55	Chief Executive Officer, Chairman of the Board and Class I Director
Dr. Loukas Barmparis	59	President, Secretary and Class II Director
Konstantinos Adamopoulos	59	Chief Financial Officer and Class III Director
Ioannis Foteinos	63	Chief Operating Officer and Class I Director
Christos Megalou	62	Class II Director
Frank Sica	71	Class III Director
Ole Wikborg	66	Class I Director

Certain biographical information about each of these individuals is set forth below. The term of our Class I directors expires in 2021, the term of our Class II directors expires in 2022 and the term of our Class III directors expires in 2023.

Polys Haijoannou is our Chief Executive Officer and has been Chairman of our board of directors since 2008. Mr. Haijoannou also serves with Safe Bulkers Management Ltd. in Cyprus, which provides technical, commercial and administrative management services to the Company, and prior to that, with its predecessor Alassia Steamship Co., Ltd., which he joined in 1987. Mr. Hajioannou was elected as a member of the board of directors of the Union of Greek Shipowners in 2006 and served on the board until February 2009. Mr. Hajioannou is a founding member and Vice-President of the Union of Cyprus Shipowners. Mr. Hajioannou is a member of the Lloyd's Register Hellenic Advisory Committee. In 2011, Mr. Hajioannou was appointed to the board of directors of the Hellenic Mutual War Risks Association (Bermuda) Limited and in 2013 he was elected to the board of directors of the UK Mutual Steam Ship Assurance Association (Bermuda) Limited where he served until 2016. In that year, he was elected member to the newly established UK Club Bermuda Members' Committee. Mr. Hajioannou holds a Bachelor of Science degree in nautical studies from Sunderland University.

Dr. Loukas Barmparis is our President and Secretary and has been a member of our board of directors since 2008. Dr. Barmparis also serves as the technical manager of Safe Bulkers Management Ltd., which he joined in December 2016. Between 2009 and 2016, he was the technical manager of Safety Management Overseas S.A. Until 2009, he was the project development manager of the affiliated Alassia Development S.A., responsible for renewable energy projects. Prior to joining our Manager and Alassia Development S.A., from 1999 to 2005 and from 1993 to 1995, Dr. Barmparis was employed at N. Daskalantonakis Group, Grecotel, one of the largest hotel chains in Greece, as technical manager and project development general manager. During the interim period between 1995 and 1999, Dr. Barmparis was employed at Exergia S.A. as an energy consultant. Dr. Barmparis holds a master of business administration ("M.B.A.") from the Athens Laboratory of Business Administration, a doctorate from the Imperial College of Science Technology and Medicine, a master of applied science from the University of Toronto and a diploma in mechanical engineering from the Aristotle University of Thessaloniki.

Konstantinos Adamopoulos is our Chief Financial Officer and has been a member of our board of directors since 2008. Mr. Adamopoulos also serves as the finance manager of Safe Bulkers Management Ltd., which he joined in December 2016. Prior to joining us, Mr. Adamopoulos was employed at Credit Agricole CIB, a financial institution, as a senior relationship manager in shipping finance for 14 years. Prior to this, from 1990 to 1993, Mr. Adamopoulos was employed by the National Bank of Greece in London as an account officer for shipping finance and in Athens as deputy head of the export finance department. Prior to this, from 1987 to 1989, Mr. Adamopoulos served as a finance officer in the Greek Air Force. Mr. Adamopoulos holds a Bachelor of Science degree in business administration from the Athens School of Economics and Business Science and an M.B.A. in finance from the Bayes Business School, City, University of London.

Ioannis Foteinos is our Chief Operating Officer and has been a member of our board of directors since February 2009. Mr. Foteinos has over 30 years of experience in the shipping industry. After obtaining a bachelor's degree in nautical studies from Sunderland University, he joined the predecessor of Safety Management in 1987, where he served as Chartering Manager until 2017. Presently he serves as Chartering Manager with Safe Bulkers Management Ltd. in Cyprus, which he joined in May 2017.

Christos Megalou has been a member of our board of directors since 2016 and serves as a member of our audit and our corporate governance, nominating and compensation committee. Mr. Megalou has been the Chief Executive Officer of Piraeus Bank SA since 2017. Mr. Megalou has been a Distinguished Fellow of the Global Federation of Competitiveness Councils in Washington, D.C. since 2016. From 2015 to 2016, Mr. Megalou served as senior advisor to Fairfax Financial Holdings. From 2013 to 2015, Mr. Megalou served as the Chief Executive Officer and Chairman of the Executive Board of Eurobank Ergasias SA and was the Deputy Chairman of

the Hellenic Bank Association in Greece. From 2010 to 2013, Mr. Megalou served as Chairman of the Hellenic Bankers Association in the U.K. From 1997 to 2013, he was Vice-Chairman of Southern Europe, Co-head of Investment Banking for Southern Europe and Managing Director in the Investment Banking Division of Credit Suisse in London. From 1991 to 1997, he was a Director at Barclays de Zoete Wedd. From 1991 to 1996, he was Deputy Chairman of the British Hellenic Chamber of Commerce. He started his career in 1984 as an auditor in Arthur Andersen in Athens. Mr. Megalou holds a Bachelor of Science degree in economics from the University of Athens and an M.B.A. in finance from Aston University in Birmingham, United Kingdom.

21

Frank Sica has been a member of our board of directors and of our corporate governance, nominating and compensation committee, and a member and chairman of our audit committee, since 2008. Mr. Sica is also director of CSG Systems International, an account management and billing software company for communication industries, JetBlue Airways Corporation, a commercial airline, and Kohl's Corporation, an owner and operator of department stores. Mr. Sica has served as a Partner at Tailwind Capital, a private equity firm, since 2006. From 2004 to 2005, Mr. Sica was a Senior Advisor to Soros Private Funds Management. From 1998 to 2003, Mr. Sica worked at Soros Fund Management where he oversaw the direct real estate and private equity investment activities of Soros. From 1988 to 1998, Mr. Sica was a Managing Director at Morgan Stanley. Mr. Sica holds a bachelor's degree from Wesleyan University and an M.B.A. from the Tuck School of Business at Dartmouth College.

Ole Wikborg has been a member of our board of directors and of our audit committee and chairman and member of our corporate governance, nominating and compensation committee since 2008. Mr. Wikborg has been involved in the marine and shipping industry in various capacities for over 35 years. From 2002 to 2016, Mr. Wikborg has served as a member of the management team, a director and a senior underwriter of the Norwegian Hull Club, based in Oslo, Norway. In 2016, he moved to London to take up the position as the head of the London branch of Norwegian Hull Club, established that year. From 2002 to 2006, Mr. Wikborg also served as a member and chairman of the Ocean Hull Committee of the International Union of Marine Insurance ("IUMI"). Since 2006, he has served as Vice President and a member of the Executive Board of the IUMI, and he was elected as President of IUMI from 2010 to 2014. Since 1997, Mr. Wikborg has served as a board member of the Central Union of Marine Insurers, based in Oslo, and was that organization's Chairman from 2009 to 2013. From 1997 until 2002, Mr. Wikborg served as the senior vice president and manager of the marine and energy division of the Zurich Protector Insurance Company ASA. Prior to his career in marine insurance, Mr. Wikborg served in the Royal Norwegian Navy, attaining the rank of lieutenant commander.

B. Compensation of Directors and Senior Management

Our Managers, pursuant to the terms of the applicable Management Agreements, have historically provided to us our executive officers. For the year ended December 31, 2021, none of the executive officers and senior management were employed directly by us. For a discussion of the fees payable to our Managers, refer to "Item 7. Major Shareholders and Related Party Transactions—B. Related Party Transactions—Management Agreements." Also, we do not have any service contracts with any of our non-executive directors that provide for benefits upon termination of their services.

Non-executive independent directors of the Company are paid an annual fee in the amount of \$40,000 plus reimbursement for their out-of-pocket expenses.

In addition, the chairman of the audit committee, Frank Sica, receives the annual equivalent of \$60,000 in the form of shares of our Common Stock. Ole Wikborg and Christos Megalou receive the annual equivalent of \$30,000 in the form of shares of our Common Stock.

No amounts are set aside or accrued by us to provide pension, retirement or similar benefits.

included in "Item 6A. Directors, Senior Management and Employees—A. Directors and Senior Management." As of December 31, 2021, we had seven members on our board of directors. The board of directors may change the number of directors to not less than three, nor more than 15, by a vote of a majority of the entire board. Each director shall be elected to serve until the third succeeding annual meeting of shareholders and until his or her successor shall have been duly elected and gualified, except in the event of death, resignation or removal. A vacancy on the board created by death, resignation, removal (which may only be for cause), or failure of the shareholders to elect the entire class of directors to be elected at any election of directors or for any other reason, may be filled only by an affirmative vote of a majority of the remaining directors then in office, even if less than a guorum, at any special meeting called for that purpose or at any regular meeting of the board of directors. None of our directors is a party to service contracts with us providing for benefits upon termination of employment.

During the fiscal year ended December 31, 2021, the full board of directors held four meetings. Each director attended all of the meetings of committees of which the director was a member in person or electronically. Our board of directors has determined that each of Messrs. Sica, Megalou and Wikborg are independent within the current meanings of independence employed by the corporate governance rules of the NYSE and the SEC, shareholders who wish to send communications on any topic to the board of directors or to the independent directors as a group, or to the chairman of the audit committee, Mr. Frank Sica, or to the chairman of the corporate governance, nominating and compensation committee, Mr. Ole Wikborg, may do so by writing to our Secretary, Dr. Loukas Barmparis, Safe Bulkers, Inc., e-mail: directors@safebulkers.com.

Corporate Governance

The board of directors and our Company's management have engaged in an ongoing review of our corporate governance practices in order to oversee our compliance with the applicable corporate governance rules of the NYSE and the SEC.

C. Board Practices

Information regarding the period which each director served and the date of expiration of each director's current term is

We have adopted a number of key documents that are the foundation of the Company's corporate governance, including:

- ~ a Code of Business Conduct and Ethics for all officers and employees, which incorporates a Code of Ethics for directors and a Code of Conduct for corporate officers:
- ~ a Corporate Governance, Nominating and Compensation Committee Charter; and
- ~ an Audit Committee Charter.

These documents and other important information on our governance are posted on our website and may be viewed at http:// www.safebulkers.com. We will also provide a paper copy of any of these documents upon the written request of a stockholder. shareholders may direct their requests to the attention of our Secretary, Dr. Loukas Barmparis, Safe Bulkers, Inc., e-mail: directors@safebulkers.com. Our website, and the information contained on, or hyperlinked from, our website are not part of this Annual Report, other than the documents that we file with the SEC that are expressly incorporated herein or therein by reference.

Committees of the Board of Directors

Audit Committee

Our audit committee consists of Ole Wikborg, Christos Megalou and Frank Sica, as chairman. Our board of directors has determined that Frank Sica gualifies as an audit committee "financial expert," as such term is defined in Regulation S-K promulgated by the SEC. The audit committee is responsible for:

- ~ the appointment, compensation, retention and oversight of independent auditors and approving any non-audit services performed by such auditor;
- ~ assisting the board in monitoring the integrity of our financial statements, the independent auditors' gualifications and independence, the performance of the independent accountants and our internal audit function and our compliance with legal and regulatory requirements;
- ~ discussing the annual audited financial and quarterly statements with management and the independent auditors;
- ~ discussing earnings press releases, as well as financial information and earnings guidance provided to analysts and rating agencies:
- ~ discussing policies with respect to risk assessment and risk management;
- ~ meeting separately, and periodically, with management, internal auditors and the independent auditor;
- ~ reviewing with the independent auditor any audit problems or difficulties and management's responses;
- ~ setting clear hiring policies for employees or former employees of the independent auditors;
- ~ annually reviewing the adequacy of the audit committee's written charter, the internal audit charter, the scope of the annual internal audit plan and the results of internal audits;
- ~ reporting regularly to the full board of directors; and
- ~ handling such other matters that are specifically delegated to the audit committee by the board of directors from time to time.

Corporate Governance, Nominating and Compensation Committee

Our corporate governance, nominating and compensation committee consists of Christos Megalou, Frank Sica and Ole Wikborg, as chairman. The corporate governance, nominating and compensation committee is responsible for:

- ~ nominating candidates, consistent with criteria approved by the full board of directors, for the approval of the full board of directors to fill board vacancies as and when they arise, as well as putting in place plans for succession, in particular, of the chairman of the board of directors and executive officers;
- ~ selecting, or recommending that the full board of directors select, the director nominees for the next annual meeting of shareholders:
- ~ determining or administering our long-term incentive plans, including any equity based plans and grants under such plans;
- ~ developing and recommending to the full board of directors corporate governance guidelines applicable to us and keeping such guidelines under review;
- overseeing the evaluation of the board and management;
- ~ reviewing regularly the board structure, size and composition, taking into account the importance of a diverse composite mix of ethnicities, ages, gender, race, geographic locations, education and professional skills, backgrounds and experience, among other characteristics;
- ~ maintaining a commitment to supporting, valuing and leveraging diversity in the composition of the Board among other qualities that the board believes serve the best interest of the Company and its shareholders; and
- ~ handling such other matters that are specifically delegated to the corporate governance, nominating and compensation committee by the board of directors from time to time.

D. Employees

Our executive officers are provided by our Managers. As of December 31, 2021, our Managers employed approximately 790 people serving on board the vessels in our fleet, and approximately 126 people on shore.

E. Share Ownership

The Common Stock and Preferred Shares beneficially owned by our directors and executive officers and/or companies affiliated with these individuals is included in "Item 7. Major Shareholders and Related Party Transactions—A. Major Shareholders" below.

Equity Compensation Plans

We have agreed to provide the chairman of the audit committee, Mr. Frank Sica, as part of his remuneration, the annual equivalent of \$60,000 in the form of shares of our Common Stock, and our non-executive independent directors, Mr. Ole Wikborg and Mr. Christos Megalou, as part of their remuneration, the annual equivalent of \$30,000 each, in the form of shares of our Common Stock.

MAJOR SHAREHOLDERS AND RELATED PARTY

A. Major Shareholders

The following table sets forth certain information regarding the beneficial ownership of our outstanding Common Stock and Preferred Shares as of March 18, 2022 held by:

- ~ each person or entity that we know beneficially owns 5.0% or more of our Common Stock;
- our officers and directors; and
- ~ all our directors and officers as a group.

Beneficial ownership is determined in accordance with the rules of the SEC. In general, a person who has voting power or investment power with respect to securities is treated as a beneficial owner of those securities.

Beneficial ownership does not necessarily imply that the named person has the economic or other benefits of ownership. For purposes of this table, shares subject to options, warrants or rights or shares exercisable within 60 days of March 18, 2022 are considered as beneficially owned by the person holding those options, warrants or rights. Each stockholder is entitled to one vote for each share held. The applicable percentage of ownership for each stockholder is based on 121,649,103 shares of Common Stock outstanding as of March 18, 2022. Information for certain holders is based on their latest filings with the SEC or information delivered to us. Except as noted below, the address of all shareholders, officers and directors identified in the table and the accompanying footnotes below is in care of our principal executive offices.

Identity of Person or Group	Number of Shares of Common Stock Owned	Percentage of Common Stock	Number of Shares of Series C Preferred Shares	Percentage of Series C Preferred Shares	Number of Shares of Series D Preferred Shares	Percentage of Series D Preferred Shares
5% Beneficial Owners:						
Vorini Holdings Inc.(1)	19,426,015	15.97 %	—	— %	—	— %
Bellapais Maritime Inc.(1)	5,000,000	4.11 %	—	— %	_	— %
Kyperounta Maritime Inc.(1)	5,000,000	4.11 %	—	— %	_	— %
Lefkoniko Maritime Inc.(1)	5,000,000	4.11 %	_	— %	_	— %
Akamas Maritime Inc. ⁽¹⁾	8,555,412	7.03 %	_	— %	_	— %
Chalkoessa Maritime Inc.(1)	5,400,000	4.44 %	_	— %	_	— %
Officers and Directors:						
Polys Hajioannou (1)	48,381,427	39.77 %	—	— %	36,575	1.14 %
Dr. Loukas Barmparis	*	*	*	*	*	*
Konstantinos Adamopoulos	*	*	*	*	*	*
Ioannis Foteinos	*	*	_	— %	_	— %
Frank Sica (2)	*	*	*	*	*	*
Ole Wikborg	*	*	_	— %	_	— %
Christos Megalou	*	*	—	— %	_	— %
All executive officers and direc- tors as a group (7 persons)	48,965,620	40,25 %	16,000	0.70 %	55,575	1.74 %

* Less than 1%

(1) Controlled by Polys Haijoannou

(2) Partly held in a trust controlled by Frank Sica for the benefit of his family members.

In June 2008, we completed a registered public offering of our shares of Common Stock in which the selling stockholder was Vorini Holdings Inc., and our Common Stock began trading on the NYSE. Our major shareholders have the same voting rights as our other shareholders. As of March 18, 2022, we had 15 shareholders of record; three of these shareholders of record were located in the U.S. and held an aggregate 80,328,053 shares of Common Stock, representing approximately 66.03% of our outstanding shares of Common Stock. However, one of the U.S. shareholders of record is Cede & Co., a nominee of The Depository Trust Company, which holds 79,997,923 shares of our Common Stock. Accordingly, we believe that the shares held by Cede & Co. include shares of Common Stock beneficially owned by both holders in the U.S. and non-U.S. beneficial owners. We are not aware of any arrangements the operation of which may at a subsequent date result in our change of control. We are not aware of any significant changes in the percentage ownership held by any major shareholders since our initial public offering.

21

ITEM 7. **TRANSACTIONS**

Polys Hajioannou owns or controls approximately 39.77% of our outstanding Common Stock. He is able to significantly affect the outcome of matters on which our shareholders are entitled to vote, including the election of our entire board of directors and other significant corporate actions. Shares of our Common Stock held or controlled by Polys Hajioannou do not have different or unique voting rights.

B. Related Party Transactions

Management Affiliations

Our chief executive officer, Polys Hajioannou controls our Managers and one company which leases office space to us. Our Managers, along with the predecessor to Safety Management, have provided services to vessels since 1965 and continue to provide technical, administrative, commercial and certain other services which support our business, as well as comprehensive ship management services such as technical supervision and commercial management, including chartering our vessels, pursuant to our Management Agreements described below.

Management Agreements

Under our Management Agreements, our Managers are responsible for providing us with executive, technical, administrative commercial and certain other services, which include the following:

Technical Services

These services include managing day-to-day vessel operations, performing general vessel maintenance, ensuring regulatory compliance and compliance with the law of the flag state of each vessel and of the places where the vessel operates, ensuring classification society compliance, supervising the maintenance and general efficiency of vessels, arranging the hire of gualified officers and crew, training, transportation and lodging, insurance (including handling and processing all claims) of, and appropriate investigation of any charterer concerns with respect to, the crew, conducting union negotiations concerning the crew, performing normally scheduled drydocking and general and routine repairs, arranging insurance for vessels (including marine hull and machinery, protection and indemnity and risks insurance), purchasing stores, supplies, spares, lubricating oil and maintenance capital expenditures for vessels, appointing supervisors and technical consultants, providing technical support, shoreside support and shipyard supervision, and attending to all other technical matters necessary to run our business.

Commercial Services

These services include chartering the vessels that we own, assisting in our chartering, locating, purchasing, financing and negotiating the purchase and sale of our vessels, supervising the design and construction of newbuilds, and such other commercial services as we may reasonably request from time to time.

Administrative Services

These services include providing or arranging for all services necessary to the engagement, employment and compensation of certain of our employees, officers, consultants and directors, administering payroll services, assistance with the preparation of our tax returns and financial statements, assistance with corporate and regulatory compliance matters not related to our vessels, procuring legal and accounting services, assistance in complying with U.S. and other relevant securities laws, human resources (including provision of our executive officers and directors of our subsidiaries), cash management and bookkeeping services, development and monitoring of internal audit controls, disclosure controls and information technology, assistance with all regulatory and reporting functions and obligations, furnishing any reports or financial information that might be requested by us and other non-vessel related administrative services, assistance with office space, providing legal and financial compliance services, overseeing banking services (including the opening, closing, operation and management of all of our accounts, including making deposits and withdrawals reasonably necessary for the management of our business and day-to-day operations), arranging general insurance and director and officer liability insurance (at our expense), providing all administrative services required for any subsequent debt and equity financings and attending to all other administrative matters necessary to ensure the professional management of our business.

Reporting Structure

Our Managers report to us and to our board of directors through our executive officers.

Compensation of Our Managers

On May 29, 2008, Safe Bulkers signed a management agreement with Safety Management and on May 29, 2015, Safe Bulkers signed a management agreement with Safe Bulkers Management (collectively the "Old Management Agreements").

On May 29, 2018, following the expiration of the Old Management Agreements, the Company signed the Management Agreements with the Managers, which have an initial term of three years expiring on May 28, 2021 and could be extended for two additional terms of three years each. The fees provided by the Management Agreements were fixed until May 29, 2021 and upon mutual agreement with the Managers, could be adjusted for a subsequent term of three years each time in May 29, 2021 and May 29, 2024. On May 29, 2021, following the expiration of the initial three-year term, the Management Agreements were extended for an additional term of three years.

Under our Management Agreements, in return for providing executive officers and technical, commercial and administrative services, our Managers receive a ship management fee of €875 per day per managed vessel for vessels in our fleet and \$250 per managed vessel per day for bareboat charters and one of our Managers receives an annual ship management fee of €3.50 million. For the three year period from May 29, 2018 to May 28, 2021, the annual ship management fee was €3.0 million. Further, our Managers receive a commission of 1.0% based on the contract price of any vessel bought and a commission of The management fees do not cover capital expenditure, financial costs and operating expenses for our vessels and our general and administrative expenses such as directors, and officers' liability insurance, legal and accounting fees and other similar third party expenses. More specifically, we reimburse expenses incurred on our behalf by our Managers or their personnel directly related to the operation and management of our vessels, such as:

- interest, principal and other financial costs;
- voyage expenses;
- classification society fees, maintenance and repair costs, tonnage taxes and vetting expenses:
- investment bankers, insurance advisors:
- deductibles, insurance premiums and/or P&I calls; and
- ~ postage, communication, traveling, victualing and other out of pocket expenses.

Each year, our Managers prepare and submit to us a detailed draft budget for the next calendar year, which includes a statement of estimated revenue, estimated general and administrative expenses and a proposed budget for capital expenditures, repairs or alterations. Once approved by us, this draft budget becomes the approved budget.

Term and Termination Rights

Subject to the termination rights described below, the current term of the Management Agreements will expire on May 29, 2024 and is renewable for an additional three-year period. The Management Agreements will be automatically extended on a three-year basis, subject to our ability to terminate each Management Agreement upon written notice at least 24 months prior to the end of the current term. Each Management Agreement will expire on May 29, 2027 and we expect to enter into new agreements with the Managers upon their expiration. The terms of any such new agreements have not yet been determined.

Our Managers' Termination Rights

Each Manager may terminate the applicable Management Agreement prior to the end of its term if:

- days following demand by the Manager;
- solved within 20 business days after we receive written notice of such default from the Manager;
- ~ the management fee determined by arbitration in respect of any three-year period following the initial term is unsatisfacto-
- represents a higher percentage of such voting power than that held directly or indirectly by Polys Hajioannou;
- than that held directly or indirectly by Polys Hajioannou; or

~ there is a change in directors after which at least one of the members of our board of directors is not a continuing director. "Continuing directors" means, as of any date of determination, any member of our board of directors who was:

- ~ a member of our board of directors on May 29, 2018; or
- were either directors on May 29, 2018 or whose nomination or election was previously so approved.

Our Termination Rights

In addition to certain standard termination rights, we may terminate each Management Agreement prior to the end of its term if: ~ the Manager commits a willful and material breach in the performance of any material obligation under our Management Agreement and the matter is not resolved within 40 business days after the Manager receives from us written notice of

- such default:
- ment is not paid or accounted for within 10 business days following written notice by us; or
- Notice").

A "willful and material breach" means, a material breach of the applicable Management Agreement, as determined by a final, non-appealable judgment of a court or independent tribunal of competent jurisdiction, that is a consequence of a deliberate act undertaken by the breaching party, with knowledge that the taking of such act would cause a breach of the applicable Management Agreement, and which act has subjected the Company and its subsidiaries, taken as a whole, to uninsured liability, individually or in the aggregate, in an amount in excess of \$100,000,000.

1.0% based on the contract price of any vessel sold by it on our behalf, including any contracted newbuild. We also pay our sion of all newbuilds we have agreed to acquire pursuant to shipbuilding contracts, memoranda of agreement, or otherwise.

~ vessel operating expenses including crewing costs, surveyor's attendance fees, bunkers, lubricant oils, spares, survey fees,

~ commissions, remuneration or disbursements due to lawyers, brokers, agents, surveyors, consultants, financial advisors,

21

~ an aggregate amount in excess of \$100,000 payable by us is not paid when due or if due on demand, within 20 business

~ we default in the performance of any other material obligation under the Management Agreement and the matter is unre-

ry to the Manager, in which case the Manager may terminate the Management Agreement effective at the end of such term; ~ any acquisition of our shares or a merger, consolidation or similar transaction results in any "person" or "group" acquiring 40.0% or more of the total voting power of our or the resulting entity's outstanding voting securities, and such percentage

~ the approval by our shareholders of a proposed merger, consolidation, recapitalization or similar transaction, as a result of which any person acquiring our shares of Common Stock becomes the "beneficial owner" (as defined in Rule 13d-3 under the Exchange Act), directly or indirectly, of 40.0% or more of the total voting power of the outstanding voting securities of the resulting entity following such transaction, and such percentage represents a higher percentage of such voting power

~ nominated for election or elected to our board of directors with the approval of a majority of the directors then in office who

~ an aggregate amount in excess of \$100,000 payable by the Manager to us or third parties under our Management Agree-

~ any time after May 29, 2024, upon our delivery of 12 months' written notice to the Manager (a "Third Term Termination

Termination Fees

In the event that either Management Agreement is terminated prior to the fully-extended expiration date other than pursuant to (a) the Company's termination of the applicable Management Agreement due to the Manager's ceasing to conduct business, insolvency or force majeure, (b) a termination resulting from the Manager's willful and material breach of the applicable Management Agreement or (c) a termination pursuant to a validly-delivered termination notice by the Company to the Manager (other than a Third Term Termination Notice), then, within three business days of such termination, the Company shall pay to Safe Bulkers Management an amount in cash equal to the Management Fees paid or payable to each Manager, in the aggregate, during the 36 months preceding the applicable termination.

Non-Competition

Each Manager has agreed that, during the term of our Management Agreement and for one year after its termination, such Manager will not provide any management services to, or with respect to, any drybulk vessels, other than in the following circumstances:

- (a) pursuant to its involvement with us; or
- (b) with respect to drybulk vessels that are owned or operated by companies affiliated with our chief executive officer or his family members, subject in each case to compliance with, or waivers of, the restrictive covenant agreements entered into between us and companies affiliated with our chief executive officer.

Each Manager has also agreed that if one of our drybulk vessels and a drybulk vessel owned or operated by a company affiliated with our chief executive officer are both available and meet the criteria for a charter being fixed by such Manager, our drybulk vessel will receive such charter.

Sale of Our Manager

Each Manager has agreed that, during the term of the Management Agreement and for one year after its termination, each Manager will not transfer, assign, sell or dispose of all or substantially all of its business that is necessary for the performance of its services under the Management Agreement without the prior written consent of our board of directors. Furthermore, during such period, in the event of any proposed change in control of the Manager, we have a 30-day right of first offer to purchase such Manager. Each Management Agreement defines a "proposed change in control of the Manager" to mean (a) the approval by the board of directors of the Manager or the shareholders of the Manager of a proposed sale of all or substantially all of the assets or property of the Manager necessary for the performance of its services under the Management Agreement; or (b) the approval of any transaction that would result in: (i) Polys Hajioannou or Vorini Holdings Inc., or any entity controlled by, or under common control with, any of the above, beneficially owning, directly or indirectly, less than 60.0% of the outstanding voting securities or voting power of the Manager or Machairiotissa Holdings Inc. (the sole shareholder of the Manager), respectively, or (ii) Polys Hajioannou or Vorini Holdings Inc., or any entity control with, any of the above, together with all directors, officers and employees of the Manager or Machairiotissa Holdings Inc., respectively, less than 80.0% of the outstanding voting securities or voting power of the Manager or Machairiotissa Holdings Inc., respectively.

Each Management Agreement also provides us the right to obtain certain information about the ownership of the Manager.

The foregoing description of the Management Agreements does not purport to be complete and is qualified in its entirety by reference to the Management Agreements, copies of which are attached as Exhibit 4.1 and Exhibit 4.2 and incorporated herein by reference.

Restrictive Covenant Agreements

Under the restrictive covenant agreements entered into with us, Polys Hajioannou, Vorini Holdings Inc., Machairiotissa Holdings Inc., or any entity controlled by, or under common control with, any of the above (together, the "Hajioannou Entities"), have agreed to restrictions on their ownership or operation of any drybulk vessels or the acquisition, investment in or control of any business involved in the ownership or operation of drybulk vessels, subject to the exceptions described below.

In the case of Polys Hajioannou, the restricted period continues until the later of (a) one year following the termination of his service as our director and (b) one year following the termination of his employment with us. In the case of the Hajioannou Entities, the restricted period continues until one year following the termination of both Management Agreements. Notwithstanding these restrictions, Polys Hajioannou and the Hajioannou Entities are permitted to engage in the restricted activities during the restricted periods in the following circumstances:

(a) pursuant to their involvement with us;

- (b) pursuant to their involvement with a Manager, subject to compliance with, or waivers of, the applicable Management Agreement;
- (c) with respect to certain permitted acquisitions (as defined below), provided that (i) any commercial management of drybulk vessels controlled by the restricted individuals and entities in connection with such permitted acquisition is performed by either of the Managers and (ii) the restricted individuals and entities comply with the requirements for permitted acquisitions described below;
- (d) with respect to the direct or indirect ownership, operation or financing by our chief executive officer of a maximum of eight drybulk vessels on the water at any one time and an unlimited number of contracts with shipyards for newbuild drybulk vessels as part of his estate or family planning, provided that (i) such drybulk vessels or newbuilding contracts have been first offered to us and refused by the majority of our independent directors and (ii) such vessels have been acquired on pricing terms and conditions that are not more favorable than those offered to us; and
- (e) pursuant to their passive ownership of up to 9.99% of the outstanding voting securities of any publicly traded company that is engaged in the business of owning or operating drybulk vessels.

As noted above, Polys Hajioannou and the Hajioannou Entities are permitted to engage in restricted activities with respect to two types of permitted acquisitions. One such permitted acquisition is an acquisition of a drybulk vessel or an acquisition or investment in a drybulk vessel business on terms and conditions as to price that are not more favorable, and on such other terms and conditions that are not materially more favorable, than those first offered to us and refused by a majority of our independent directors. The second type of permitted acquisition is an acquisition of a group of vessels or a business that includes non-drybulk vessels and non-drybulk vessel businesses, provided that less than 50.0% of the fair market value of the acquisition is attributable to drybulk vessels or drybulk vessel businesses. Under this second type of permitted acquisition for their fair market value plus certain break-up costs. Both types of permitted acquisitions require that the commercial management of any drybulk vessel or contract for a newbuild drybulk vessel owned, operated or financed by Polys Hajioannou and entities affiliated with him for his estate or family planning purposes is not required to be managed by either of our Managers.

Polys Hajioannou and the Hajioannou Entities have also agreed that if one of our drybulk vessels and a drybulk vessel owned or operated by any of the Hajioannou Entities are both available and meet the criteria for a charter being fixed by either of our Managers, our drybulk vessels will receive such charter.

The restrictive covenant agreements further provide that for each drybulk vessel or contract for a newbuild drybulk vessel owned, operated or financed by Polys Hajioannou or a Hajioannou Entity other than through us, Polys Hajioannou or the applicable Hajioannou entity is required to deliver to us a written report with respect to such vessel or newbuild within the first quarter of each fiscal year. The report for any drybulk vessel is required to include certain information, such as charter information with respect to charters arranged or in place during the period between the first day of the previous fiscal year and the date of the report, including the type of charter employment (e.g., time or voyage charters), the charter rate, commissions paid to brokers or other third parties, the charter period and the total revenues earned with respect to charters conducted during such period, running costs with respect to such drybulk vessel in the previous fiscal year, expected date of next drydocking and the estimated cost of such drydocking, and date of the next special survey. The report for any contracted newbuild drybulk vessel is required to include charter information, if any, with respect to charters arranged as of the date of the report, including the type of charter employment, the charter rate, commissions paid to brokers or other third parties and the charter rate information, if any with respect to charters arranged as of the date of the report, including the type of charter employment, the charter rate, commissions paid to brokers or other third parties and the charter period.

The foregoing description of the restrictive covenant agreements does not purport to be complete and is qualified in its entirety by reference to the restrictive covenant agreements, copies of which are attached as Exhibit 4.3 and Exhibit 4.4 and incorporated herein by reference.

Registration Rights Agreement

In connection with the closing of our initial public offering, we entered into a registration rights agreement with Vorini Holdings Inc., one of our principal shareholders, pursuant to which we have granted it and certain of its transferees the right, under certain circumstances and subject to certain restrictions, to require us to register under the Securities Act shares of our Common Stock held by those persons. Under the registration rights agreement, Vorini Holdings Inc. and certain of its transferees have the right to request us to register the sale of shares held by them on their behalf and may require us to make available shelf registration statements permitting sales of shares into the market from time to time over an extended period. In addition, those persons have the ability to exercise certain piggyback registration rights in connection with registered offerings initiated by us. Vorini Holdings Inc. currently owns 19,426,015 shares entitled to these registration rights.

75

Principal executive office lease

The Company leases office space from a company controlled by Polys Hajioannou, at Apt. D11, Les Acanthes, 6, Avenue des Citronniers, MC98000 Monaco, where our principal executive office is established. The office space lease contract has a remaining duration of three years up to February 2023 with an annual lease payment in the amount of $63,000 \in$ equivalent to about \$71,000 as of December 31, 2021.

Interest Rate Swap Facility - Credit Facilities

During 2020, the Company entered into an interest rate swap facility with a financial institution for a notional amount of up to \$80.0 million and agreed with the same financial institution to the increase of \$10.0 million and to the extension of the tenor by up to two years of an existing revolving credit facility that had been signed in 2019 for an original amount of \$20.0 million, and the arrangement of another secured facility for an amount up to \$20.0 million, which will be available for drawing in 2022 upon delivery of the respective newbuild vessel that will secure such credit facility.

During 2021, the Company entered into a credit facility with the same financial institution for an amount up to \$70.0 million, secured by seven vessels owned by respective subsidiaries of the Company.

One of the independent members of the board of directors of the Company currently serves as the Chief Executive Officer of this financial institution. The transactions was unanimously approved by the board of directors of the Company. Mr Megalou recused himself from any consideration of, and voting on, the transactions by the board of directors of the Company.

Bond issuance

In February 2022, a subsidiary of the Company successfully completed a public offer in Greece of €100,000,000 of an unse-

Annual Report

21

cured bond that was admitted for trading in the Athens Exchange under the ticker symbol SBB1. See "Item 5. OPERATING AND FINANCIAL REVIEW AND PROSPECTS--B. Liquidity and Capital Resources-Bond" for more information. One of the independent members of the board of directors of the Company currently serves as the Chief Executive Officer of the financial institution that was the adviser and one of the lead underwriters in the public offer of the Bond. The transaction was evaluated and approved by the board of directors of the Company excluding that independent member of the board of directors of the Company.

C. Interests of Experts and Counsel

Not applicable.

ITEM 8. **FINANCIAL INFORMATION**

A. Consolidated Statements and Other Financial Information

See "Item 18. Financial Statements" below for more information.

Legal Proceedings

We are not involved in any legal proceedings which may have, or have had, a significant effect on our business, financial position, results of operations or liquidity, nor are we aware of any other proceedings that are pending or threatened which may have a significant effect on our business, financial position, results of operations or liquidity.

The nature of our business exposes us to the risk of lawsuits for damages or penalties relating to, among other things, personal injury, property casualty and environmental contamination. From time to time, we may be subject to legal proceedings and claims in the ordinary course of business, principally personal injury and property casualty claims. We expect that these claims would be covered by insurance, subject to customary deductibles. However, such claims, even if lacking merit, could result in the expenditure of significant financial and managerial resources.

Dividend Policy

During 2019, we declared and paid four quarterly consecutive dividends of \$0.50 per share, of Series C Preferred Shares, totaling \$4.6 million, and of Series D Preferred Shares, totaling \$6.4 million. During 2020, we declared and paid four guarterly consecutive dividends of \$0.50 per share, of Series C Preferred Shares, totaling \$4.6 million, and of Series D Preferred Shares, totaling \$6.4 million.

During 2021, the Company declared and paid four quarterly consecutive dividends of \$0.50 per share of Series C Preferred Shares, totaling \$4.6 million, and four guarterly consecutive dividends of \$0.50 per share of Series D Preferred Shares, totaling \$6.4 million. In January 2022, we declared and paid a guarterly dividend of \$0.50 per share, of Series C Preferred Shares, totaling \$1.1 million, and of Series D Preferred Shares, totaling \$1.6 million.

On March 4, 2022, we announced a dividend on the Company's common stock of \$0.05 per share, totaling \$6.1 million, payable on or about March 28, 2022 to shareholders of record at the close of trading of the Company's common stock on the NYSE on March 21, 2022. This is the first dividend we have paid on our shares of common stock since August 2015.

Our future liquidity needs will impact our dividend policy. The declaration and payment of future dividends, if any, will always be subject to the discretion of the Board of Directors of the Company. There is no guarantee that the Company's Board of Directors will determine to issue cash dividends in the future. The timing and amount of any dividends declared will depend on, among other things: (i) the Company's earnings, fleet employment profile, financial condition and cash requirements and available sources of liquidity; (ii) decisions in relation to the Company's growth, fleet renewal and leverage strategies; (iii) provisions of Marshall Islands and Liberian law governing the payment of dividends; (iv) restrictive covenants in the Company's existing and future debt instruments; and (v) global economic and financial conditions. Our ability to pay dividends may be limited by the amount of cash we can generate from operations following the payment of fees and expenses and the establishment of any reserves, as well as additional factors unrelated to our profitability. In addition, cash dividends on our Common Stock are subject to the priority of dividends on our Preferred Shares. We are a holding company and we depend on the ability of our subsidiaries to distribute funds to us in order to satisfy our financial obligations and to make dividend payments. See "Item 3. Key Information-D. Risk Factors-Risks Relating to Our Common Stock and Preferred Shares" for a discussion of the risks related to our ability to pay dividends.

B. Significant Changes

No significant change has occurred since the date of the annual financial statements included in this annual report on Form 20-F. other than as described in Note 23 - Subsequent Events to our consolidated financial statements included herein.

ITEM 9. THE OFFER AND LISTING

Trading on the NYSE

Since our initial public offering in the U.S. on May 29, 2008, our Common Stock has been listed on the NYSE under the symbol "SB" Since May 7, 2014, our Series C Preferred Shares have been listed on the NYSE under the symbol "SB. PR. C." Since June 30, 2014, our Series D Preferred Shares have been listed on the NYSE under the symbol "SB. PR. D."

ITEM 10. ADDITIONAL INFORMATION

Under our articles of incorporation, our authorized capital stock consists of 200,000,000 shares of Common Stock, par value \$0.001 per share, of which, as of December 31, 2021 and March 18, 2022, 121,640,839 and 121,649,103 shares were issued and outstanding, respectively, and 20,000,000 shares of blank check preferred stock, par value \$0.01 per share, of which, as of December 31, 2021 and March 18, 2022, 2,297,504 shares of Series C Preferred Shares and 3,195,050 shares of Series D Preferred Shares were issued and outstanding. Of this blank check preferred stock, 1,000,000 shares have been designated Series A Participating Preferred Stock in connection with our adoption of a shareholders rights plan as described below under "---Shareholders Rights Plan." All of our shares of stock are in registered form. Please see Note 9 of the consolidated financial statements included elsewhere in this annual report for a discussion of the history of our share capital.

B. Articles of Incorporation and Bylaws

Our purpose, as stated in our articles of incorporation, is to engage in any lawful act or activity for which corporations may now or hereafter be organized under the BCA. Our articles of incorporation and bylaws do not impose any limitations on the ownership rights of our shareholders.

The rights of our shareholders are set forth in our articles of incorporation and bylaws, as well as the BCA. Amendments to our articles of incorporation require the affirmative vote of the holders of a majority of all outstanding shares entitled to vote, except that amendments to certain provisions of our articles of incorporation dealing with the rights of shareholders, the board of directors, our bylaws and amendments to the articles of incorporation require the affirmative vote of at least 75.0% of all outstanding shares entitled to vote. Amendments to our bylaws require the affirmative vote of at least 75.0% of all outstanding shares entitled to vote.

Under our bylaws, annual shareholder meetings will be held at a time and place selected by our board of directors. The meetings may be held inside or outside of the Republic of the Marshall Islands. Special meetings may be called by the chairman of the board of directors, the chief executive officer or by the chief executive officer or secretary at the request of a majority of the board of directors. Our board of directors may set a record date between 15 and 60 days before the date of any meeting to determine the shareholders that will be eligible to receive notice and vote at the meeting. Our bylaws permit shareholder action by unanimous written consent.

We are registered with the Registrar of Corporations of the Marshall Islands under registration number 27394.

Directors

Under our articles of incorporation and bylaws, our directors are elected by a plurality of the votes cast at each annual meeting of the shareholders by the holders of shares entitled to vote in the election. There is no provision for cumulative voting. Our articles of incorporation and bylaws provide for a staggered board of directors whereby directors shall be divided into three classes: Class I, Class II and Class III. The term of our Class I directors expires in 2024, the term of our Class II directors expires in 2022 and the term of our Class III directors expires in 2023. At each annual meeting, individuals elected as directors are elected to hold office until the third succeeding annual meeting.

Pursuant to the provisions of our bylaws, the board of directors may change the number of directors to not less than three, nor more than 15, by a vote of a majority of the entire board. Each director shall be elected to serve until the third succeeding annual meeting of shareholders and until his or her successor shall have been duly elected and qualified, except in the event of death, resignation or removal. A vacancy on the board created by death, resignation, removal (which may only be for cause), or failure of the shareholders to elect the entire class of directors to be elected at any election of directors or for any other reason may be filled only by an affirmative vote of a majority of the remaining directors then in office, even if less than a guorum, at any special meeting called for that purpose or at any regular meeting of the board of directors. The board of directors has the authority to fix the amounts which shall be payable to the non-employee members of our board of directors for attendance at any meeting or for services rendered to us.

Common Stock

Each outstanding share of Common Stock entitles the holder to one vote on all matters submitted to a vote of shareholders. Subject to preferences that may be applicable to any outstanding shares of preferred stock, holders of shares of Common Stock are entitled to receive ratably all dividends, if any, declared thereon by our board of directors out of funds legally available for dividends. Upon our dissolution or liquidation or the sale of all or substantially all of our assets, after payment in full of all amounts required to be paid to creditors and to the holders of preferred stock having liquidation preferences, if any, the holders of our Common Stock will be entitled to receive pro rata our remaining assets available for distribution. Holders of Common Stock do not have conversion, redemption or preemptive rights to subscribe to any of our securities. All outstanding shares of Common Stock are fully paid and non-assessable. The rights, preferences and privileges of holders of Common Stock are subject to the rights of the holders of any shares of preferred stock which we may issue in the future. Our Common Stock is not subject to any sinking fund provisions and no holder of any shares will be required to make additional contributions of capital with respect to our shares in the future. There are no provisions in our articles of incorporation or bylaws discriminating against a shareholder because of his or her ownership of a particular number of shares.

A. Share Capital

On August 3, 2020, our shareholders granted discretionary authority to the Company's board of directors to effect one or more reverse stock splits of the issued and outstanding shares of common stock of the Company, at ratios within the range from 1-for-2 up to 1-for-5 in the aggregate. Our board of directors has not elected to implement the reverse stock split. If our board of directors determines to implement a reverse stock split, depending on the ratio for such reverse stock split determined by our board of directors, no less than two and no more than five shares of our existing common stock will be combined into one share of common stock. Our board of directors may implement a reverse stock split at any time on or before the day immediately preceding the company's annual meeting of shareholders in 2021. Our board may, in its discretion, elect not to implement any reverse stock split if it determines that a reverse stock split would not be in the best interests of the Company and our shareholders.

We are not aware of any limitations on the rights to own our Common Stock, including rights of non-resident or foreign shareholders to hold or exercise voting rights on our Common Stock, imposed by foreign law or by our articles of incorporation or bylaws.

Preferred Stock

Our articles of incorporation authorize our board of directors, without any further vote or action by our shareholders, to issue up to 20,000,000 shares of blank check preferred stock, of which 1,000,000 shares have been designated Series A Participating Preferred Stock, in connection with our adoption of a shareholder rights plan as described below under "-Shareholders Rights Plan," and as of December 31, 2021 and March 18, 2022, 2,297,504 have been designated as Series C Preferred Shares and 3,195,050 have been designated as Series D Preferred Shares, and to determine, with respect to any series of preferred stock established by our board of directors, the terms and rights of that series, including:

- the designation of the series;
- the number of shares of the series;
- ~ the preferences and relative, participating, option or other special rights, if any, and any qualifications, limitations or restrictions of such series; and
- ~ the voting rights, if any, of the holders of the series.

Shareholders Rights Plan

General

Our board of directors declared a dividend of one right for each outstanding share of Safe Bulkers' common stock. The dividend was paid on August 20, 2020 to the shareholders of record on August 17, 2020. As a result, each share of our Common Stock includes a right that entitles the holder to purchase from us a unit consisting of one-thousandth of a share of our Series A Participating Preferred Stock at a purchase price of \$5.20 per unit, subject to specified adjustments. The rights are issued pursuant to a shareholders rights agreement between us and American Stock Transfer & Trust Company, LLC as rights agent. Until a right is exercised, the holder of a right will have no rights to vote or receive dividends or any other shareholders rights.

The rights may have anti-takeover effects. The rights will cause substantial dilution to any person or group that attempts to acquire us without the approval of our board of directors. As a result, the overall effect of the rights may be to render more difficult or discourage a merger, tender offer or other business combination involving the Company that is not supported by our board of directors. Because our board of directors can approve a redemption of the rights or a permitted offer, the rights should not interfere with a merger or other business combination approved by our board of directors. The adoption of the rights agreement was approved by our board of directors on August 6, 2020.

We have summarized the material terms and conditions of the rights agreement and the rights below. For a complete description of the rights, we encourage you to read the shareholder rights agreement, which we have filed as an exhibit to this annual report.

Detachment of the Rights

The rights are attached to all certificates representing our outstanding common stock and will attach to all common stock certificates we issue prior to the rights distribution date that we describe below. The rights are not exercisable until after the rights distribution date and will expire at the close of business on August 5, 2030, unless we redeem or exchange them earlier as described below. The rights will separate from the common stock and a rights distribution date will occur, subject to specified exceptions, on the earlier of the following two dates:

- (i). ten days following the first public announcement that a person or group of affiliated or associated persons or an "acquiring person" has acquired or obtained the right to acquire beneficial ownership of 10% or more of our outstanding common stock; or
- (ii). ten business days following the start of a tender or exchange offer that would result, if closed, in a person becoming an "acquiring person."

Derivative positions are included for purposes of determining beneficial ownership.

Shares owned by Polys Hajioannou, the Company's Chairman and Chief Executive Officer, or Nicolaos Hadjioannou and entities controlled by and/or affiliated or associated with Mr. Hajioannou or Mr. Hadjioannou or members or their respective families are not subject to the restrictions of the Rights Plan and shareholders who beneficially owned 10% or more of Safe Bulkers' outstanding common stock prior to the first public announcement by the Company of the adoption of the Rights Plan will not trigger any penalties under the rights plan so long as they do not acquire beneficial ownership of any additional shares of common stock at a time when they still beneficially own 10% or more of such common stock.

Until the rights distribution date:

- ~ our common stock certificates will evidence the rights, and the rights will be transferable only with those certificates; and
- ~ any new shares of common stock will be issued with rights, and new certificates will contain a notation incorporating the rights agreement by reference.

As soon as practicable after the rights distribution date, the rights agent will mail certificates representing the rights to holders of record of common stock at the close of business on that date. As of the rights distribution date, only separate rights certificates will represent the rights.

We will not issue rights with any shares of common stock we issue after the rights distribution date, except as our board of directors may otherwise determine.

Flip-In Event

A "flip-in event" will occur under the shareholders rights agreement when a person becomes an acquiring person. If a flip-in event occurs and we do not redeem the rights as described under the heading "-Redemption of Rights" below, each right, other than any right that has become void, as described below, will become exercisable at the time it is no longer redeemable for the number of shares of common stock, or, in some cases, cash, property or other of our securities, having a current market price equal to two times the exercise price of such right.

If a flip-in event occurs, all rights that then are, or in some circumstances that were, beneficially owned by or transferred to an acquiring person or specified related parties will become void in the circumstances which the shareholder rights agreement specifies.

Flip-Over Event

A "flip-over event" will occur under the shareholder rights agreement when, at any time after a person has become an acquiring person:

- ~ we are acquired in a merger or other business combination transaction; or
- ~ 50% or more of our assets, cash flows or earning power is sold or transferred.

If a flip-over event occurs, each holder of a right, other than any right that has become void as we describe under the heading "-Flip-in event" above, will have the right to receive the number of shares of common stock of the acquiring company having a current market price equal to two times the exercise price of such right.

Antidilution

The number of outstanding rights associated with our common stock is subject to adjustment for any stock split, stock dividend or subdivision, combination or reclassification of our common stock occurring prior to the rights distribution date. With some exceptions, the shareholders rights agreement does not require us to adjust the exercise price of the rights until cumulative adjustments amount to at least 1% of the exercise price. It also does not require us to issue fractional shares of our preferred stock that are not integral multiples of one one-hundredth of a share, and, instead, we may make a cash adjustment based on the market price of the common stock on the last trading date prior to the date of exercise. The rights agreement reserves us the right to require, prior to the occurrence of any flip-in event or flip-over event, that, on any exercise of rights, that a number of rights must be exercised so that we will issue only whole shares of stock.

Redemption of Rights

At any time until ten days after the date on which the occurrence of a flip-in event is first publicly announced, we may redeem the rights in whole, but not in part, at a redemption price of \$0.01 per right. The redemption price is subject to adjustment for any stock split, stock dividend or similar transaction occurring before the date of redemption. At our option, we may pay that redemption price in cash, shares of common stock or any other consideration our board of directors may select. The rights are not exercisable after a flip-in event until they are no longer redeemable. If our board of directors timely orders the redemption of the rights, the rights will terminate on the effectiveness of that action.

Exchange of Rights

We may, at our option, exchange the rights (other than rights owned by an acquiring person or an affiliate or an associate of an acquiring person, which have become void), in whole or in part. The exchange must be at an exchange ratio of one share of common stock per right, subject to specified adjustments at any time after the occurrence of a flip-in event and prior to:

- ~ the occurrence of a flip-over event.

Amendment of Terms of Rights

While the rights are outstanding, we may amend the provisions of the shareholders rights agreement only as follows:

- ~ to cure any ambiguity, omission, defect or inconsistency;
- person: or
- ~ to shorten or lengthen any time period under the shareholders rights agreement, except that we cannot change the time the benefits of holders of rights other than an acquiring person.

At any time when no rights are outstanding, we may amend any of the provisions of the shareholders rights agreement, other than decreasing the redemption price.

Dissenters' rights of appraisal and payment

Under the BCA, our shareholders have the right to dissent from various corporate actions, including any merger or sale of all, or substantially all, of our assets not made in the usual course of our business, and receive payment of the fair value of their shares as designated in the BCA. In the event of any amendment of our articles of incorporation, a stockholder also has the right to dis-

 \sim any person other than our existing shareholder becoming the beneficial owner of common stock with voting power equal to 50% or more of the total voting power of all shares of common stock entitled to vote in the election of directors; or

~ to make changes that do not adversely affect the interests of holders of rights, excluding the interests of any acquiring

period when rights may be redeemed or lengthen any time period, unless such lengthening protects, enhances or clarifies

sent and receive payment for his or her shares if the amendment alters certain rights in respect of those shares. The dissenting stockholder must follow the procedures set forth in the BCA to receive payment. In the event that we and any dissenting stockholder fail to agree on a price for the shares, the BCA procedures involve, among other things, the institution of proceedings in the high court of the Republic of the Marshall Islands or in any appropriate court in any jurisdiction in which our shares are primarily traded on a local or national securities exchange. The value of the shares of the dissenting stockholder is fixed by the court after reference, if the court so elects, to the recommendations of a court-appointed appraiser.

Shareholders' Derivative Actions

Under the BCA, any of our shareholders may bring an action in our name to procure a judgment in our favor, also known as a derivative action, provided that the stockholder bringing the action is a holder of common stock of our shares both at the time the derivative action is commenced and at the time of the transaction to which the action relates. The action must set forth with particularity the stockholder's efforts to have the Board initiate such action or the reason for not making any such effort.

Limitations on Liability and Indemnification of Officers and Directors

The BCA authorizes corporations to limit or eliminate the personal liability of directors and officers to corporations and their shareholders for monetary damages for breaches of directors' fiduciary duties. Our articles of incorporation include a provision that eliminates the personal liability of directors for monetary damages for actions taken as a director to the fullest extent permitted by law.

Our bylaws provide that we must indemnify our directors and officers to the fullest extent authorized by law. We are also expressly authorized to advance certain expenses (including attorneys' fees and disbursements and court costs) to our directors and officers and carry directors' and officers' insurance providing indemnification for our directors, officers and certain employees for some liabilities. We believe that these indemnification provisions and insurance are useful to attract and retain gualified directors and executive officers.

The limitation of liability and indemnification provisions in our articles of incorporation and bylaws may discourage shareholders from bringing a lawsuit against directors for breach of their fiduciary duty. These provisions may also have the effect of reducing the likelihood of derivative litigation against directors and officers, even though such an action, if successful, might otherwise benefit us and our shareholders. In addition, shareholders' investments may be adversely affected to the extent we pay the costs of settlement and damage awards against directors and officers pursuant to these indemnification provisions.

There is currently no pending material litigation or proceeding involving any of our directors, officers or employees for which indemnification is sought.

Anti-Takeover Effect of Certain Provisions of our Articles of Incorporation and Bylaws

Several provisions of our articles of incorporation and bylaws, which are summarized in the following paragraphs, may have antitakeover effects. These provisions are intended to avoid costly takeover battles, lessen our vulnerability to a hostile change of control and enhance the ability of our board of directors to maximize stockholder value in connection with any unsolicited offer to acquire us. However, these anti-takeover provisions could also delay, defer or prevent (a) the merger or acquisition of our company by means of a tender offer, a proxy contest or otherwise that a stockholder might consider in its best interest, including attempts that may result in a premium over the market price for the shares held by the shareholders, and (b) the removal of incumbent officers and directors.

Blank Check Preferred Stock

Under the terms of our articles of incorporation, our board of directors has authority, without any further vote or action by our shareholders, to issue up to 20,000,000 shares of blank check preferred stock, of which 1,000,000 shares have been designated Series A Participating Preferred Stock, in connection with our adoption of a shareholder rights plan as described above under "-Shareholder Rights Plan" and as of December 31, 2021 and March 18, 2022, 2,297,504 have been designated as Series C Preferred Shares and 3,195,050 have been designated as Series D Preferred Shares. As of the Redemption Date, no shares of Series B Preferred Shares remained outstanding. Our board of directors may issue shares of preferred stock on terms calculated to discourage, delay or prevent a change of control of our company or the removal of our management.

Classified Board of Directors

Our articles of incorporation provide for a board of directors serving staggered, three-year terms. Approximately one-third of our board of directors will be elected each year. This classified board provision could discourage a third party from making a tender offer for our shares or attempting to obtain control of our company. It could also delay shareholders who do not agree with the policies of the board of directors from removing a majority of the board of directors for two years.

Election and Removal of Directors

Our articles of incorporation prohibit cumulative voting in the election of directors. Our bylaws require parties other than the board of directors to give advance written notice of nominations for the election of directors. Our articles of incorporation and bylaws also provide that our directors may be removed only for cause. These provisions may discourage, delay or prevent the removal of incumbent officers and directors.

Calling of Special Meeting of Shareholders

Our articles of incorporation and bylaws provide that special meetings of our shareholders may only be called by our Chairman of the board of directors, chief executive officer or secretary of the Company, at the request of a majority of our board of directors.

Advance Notice Requirements for Stockholder Proposals and Director Nominations

Our bylaws provide that shareholders seeking to nominate candidates for election as directors or to bring business before an annual meeting of shareholders must provide timely notice of their proposal in writing to the corporate secretary.

Generally, to be timely, a stockholder's notice must be received at our offices not less than 90 days nor more than 120 days prior to the first anniversary date of the previous year's annual meeting. Our bylaws also specify requirements as to the form and content of a stockholder's notice. These provisions may impede shareholders' ability to bring matters before an annual meeting of shareholders or to make nominations for directors at an annual meeting of shareholders.

D. Exchange Controls and Other Limitations

Under Marshall Islands law, there are currently no restrictions on the export or import of capital, including foreign exchange controls or restrictions that affect the remittance of dividends, interest or other payments to non-resident and non-Marshall Islands. citizen holders of our Common Stock.

Marshall Islands Tax Considerations

We are a non-resident domestic Marshall Islands corporation. Because we do not, and we do not expect that we will, conduct business or operations in the Republic of the Marshall Islands, under current Marshall Islands law we are not subject to tax on income or capital gains and our shareholders (so long as they are not citizens or residents of the Republic of the Marshall Islands) will not be subject to Marshall Islands taxation or withholding on dividends and other distributions (including upon a return of capital) we make to our shareholders. In addition, so long as our shareholders are not citizens or residents of the Republic of the Marshall Islands, our shareholders will not be subject to Marshall Islands stamp, capital gains or other taxes on the purchase, holding or disposition of our Common Stock or Preferred Shares, and our shareholders will not be required by the Republic of the Marshall Islands to file a tax return relating to our Common Stock or Preferred Shares.

Each stockholder is urged to consult its tax counselor or other advisor with regard to the legal and tax consequences, under the laws of pertinent jurisdictions, including the Republic of the Marshall Islands, of its investment in us. Further, it is the responsibility of each stockholder to file all state, local and non-U.S., as well as U.S. federal tax returns that may be required of it.

Liberian Tax Considerations

Some of our vessel-owning subsidiaries are incorporated under the laws of the Republic of Liberia. The Republic of Liberia enacted a new income tax act effective as of January 1, 2001 (the "New Act") which did not distinguish between the taxation of "non-resident" Liberian corporations, such as our subsidiaries, which conduct no business in Liberia and were wholly exempt from taxation under the income tax law previously in effect since 1977, and "resident" Liberian corporations which conduct business in Liberia and are, and were under the prior law, subject to taxation. The New Act was amended by the Consolidated Tax Amendments Act of 2011 which was published and became effective on November 1, 2011 (the "Amended Act"). The Amended Act specifically exempts from taxation non-resident Liberian corporations such as our Liberian subsidiaries that engage in international shipping (and not exclusively in Liberia) and that do not engage in other business or activities in Liberia other than as specifically enumerated in the Amended Act. In addition, the Amended Act made such exemption from taxation retroactive to the effective date of the New Act.

United States Federal Income Tax Considerations

The following discussion of United States federal income tax matters is based on the Code, judicial decisions, administrative pronouncements, and existing and proposed regulations issued by the United States Department of the Treasury as of the date hereof, all of which are subject to change, possibly with retroactive effect. This discussion does not address any United States state or local taxes, any United States federal tax other than federal income tax or the tax on net investment income imposed by Section 1411 of the Code. This discussion does not purport to address the tax consequences of owning our stock to all categories of investors, some of which (such as financial institutions, regulated investment companies, real estate investment trusts, taxexempt organizations, insurance companies, United States expatriates, persons holding our stock as part of a hedging, integrated, conversion or constructive sale transaction or a straddle, persons liable for alternative minimum tax, pass-through entities and investors therein, persons who own, actually or under applicable constructive ownership rules, 10% or more of the vote or value of our stock, traders or dealers in securities or currencies and United States holders whose functional currency is not the United States dollar) may be subject to special rules. This discussion only addresses holders that hold the stock as a capital asset. This discussion is based upon our beliefs and expectations concerning our past, current and anticipated activities, income and assets and those of our subsidiaries, the direct, indirect and constructive ownership of our stock and the trading and quotation of our stock. Should any such beliefs or expectations prove to be incorrect, the conclusions described herein could be adversely affected. You are encouraged to consult your own tax advisors concerning the overall tax consequences of the ownership of our stock arising in your own particular situation under United States federal, state, local or foreign law.

C. Material Contracts

Not applicable.

Affecting Security Holders

E. Tax Considerations

If a partnership holds our stock, the tax treatment of a partner will generally depend upon the status of the partner and upon the activities of the partnership. Partners in a partnership holding our stock are encouraged to consult their tax advisors.

United States Federal Income Tax Consequences

Taxation of Operating Income in General

General

Unless exempt from United States federal income taxation under the rules discussed below, a foreign corporation is subject to United States federal income taxation in respect of any income that is derived from the use of vessels, from the hiring or leasing of vessels for use on a time, voyage or bareboat charter basis, from the participation in a shipping pool, partnership, strategic alliance, joint operating agreement, code sharing arrangements or other joint venture it directly or indirectly owns or participates in that generates such income, or from the performance of services directly related to those uses, which we refer to as "shipping income", to the extent that the shipping income is derived from sources within the United States. For these purposes, 50% of the gross shipping income that is attributable to transportation that begins or ends, but that does not both begin and end, in the United States, exclusive of certain U.S. territories and possessions, constitutes income from sources within the United States, which we refer to as "U.S. source gross shipping income".

Shipping income attributable to transportation that both begins and ends in the United States is considered to be 100% from sources within the United States. We are prohibited by law from engaging in transportation that produces income considered to be 100% from sources within the United States.

Shipping income attributable to transportation exclusively between non-U.S. ports will be considered to be 100% derived from sources outside the United States. Shipping income derived from sources outside the United States will not be subject to any United States federal income tax.

We are subject to a 4% tax imposed without allowance for deductions for such taxable year, as described in "Taxation in the Absence of Exemption", unless we qualify for exemption from tax under Section 883 of the Code, the requirements of which are described in detail below. For our 2020 taxable year, we were exempt from U.S federal tax on our U.S. source gross shipping income.

Exemption of Operating Income from United States Federal Income Taxation

Under Section 883 of the Code and the regulations thereunder, we will be exempt from United States federal income taxation on our U.S.-source shipping income if:

- ~ we are organized in a foreign country (our "country of organization") that grants an "equivalent exemption" to corporations organized in the United States one of the following is true; and
- ~ more than 50% of the value of our stock is owned, directly or indirectly, by "gualified shareholders", that are persons (i) who are "residents" of our country of organization or of another foreign country that grants an "equivalent exemption" to corporations organized in the United States, and (ii) we satisfy certain substantiation requirements, which we refer to as the "50% Ownership Test"; or
- ~ our stock is "primarily" and "regularly" traded on one or more established securities markets in our country of organization, in another country that grants an "equivalent exemption" to United States corporations, or in the United States, which we refer to as the "Publicly-Traded Test".

The jurisdictions where we and our shipowning subsidiaries are incorporated grant "equivalent exemptions" to United States corporations. Therefore, we will be exempt from United States federal income taxation with respect to our U.S. source shipping income if we satisfy either the 50% Ownership Test or the Publicly-Traded Test.

50% Ownership Test

Under the regulations, a foreign corporation will satisfy the 50% Ownership Test for a taxable year if (i) for at least half of the number of days in the taxable year, more than 50% of the value of its stock is owned, directly or constructively through the application of certain attribution rules prescribed by the regulations, by one or more shareholders who are residents of foreign countries that grant "equivalent exemption" to corporations organized in the United States and (ii) the foreign corporation satisfies certain substantiation and reporting requirements with respect to such shareholders. Holders of warrants will not be treated as constructive owners of shares for purposes of the 50% Ownership Test.

We satisfied the 50% Ownership Test for our 2020 taxable year, and expect that we will be able to satisfy that test going forward.

Publicly-Traded Test

The regulations provide that the stock of a foreign corporation will be considered to be "primarily traded" on an established securities market in a country if the number of shares of each class of stock used to satisfy the Publicly Traded Test that is traded during the taxable year on all established securities markets in that country exceeds the number of shares in each such class that is traded during that year on established securities markets in any other single country.

Under the regulations, the stock of a foreign corporation will be considered "regularly traded" if one or more classes of its stock representing 50% or more of its outstanding shares, by total combined voting power of all classes of stock entitled to vote and by total combined value of all classes of stock, are listed on one or more established securities markets (such as NASDAQ Capital Market), which we refer to as the "listing threshold".

The regulations further require that with respect to each class of stock relied upon to meet the listing requirement: (i) such class of the stock is traded on the market, other than in minimal quantities, on at least sixty (60) days during the taxable year or one-sixth at least 10% of the average number of shares of such class of stock outstanding during such year or as appropriately adjusted in the case of a short taxable year. Even if a foreign corporation does not satisfy both tests, the regulations provide that the trading frequency and trading volume tests will be deemed satisfied by a class of stock if such class of stock is traded on an established market in the United States and such class of stock is regularly quoted by dealers making a market in such stock.

Notwithstanding the foregoing, the regulations provide, in pertinent part, that a class of stock will not be considered to be "regularly traded" on an established securities market for any taxable year in which 50% or more of the vote and value of the outstanding shares of such class of stock are owned, actually or constructively under specified attribution rules, on more than half the days during the taxable year by persons who each own directly or indirectly 5% or more of the vote and value of such class of stock, whom we refer to as "5% Shareholders". We refer to this restriction in the regulations as the "Closely-Held Rule".

For purposes of being able to determine our 5% Shareholders, the regulations permit a foreign corporation to rely on Schedule 13G and Schedule 13D filings with the Commission. The regulations further provide that an investment company that is registered under the Investment Company Act of 1940, as amended, will not be treated as a 5% Shareholder for such purposes.

Additionally, holders of warrants will not be treated as constructive owners of shares for purposes of the Closely Held Rule.

The Closely-Held Rule will not disgualify a foreign corporation, however, if it can establish and substantiate that qualified shareholders own, actually or constructively under specified attribution rules, sufficient shares in the closely-held block of stock to preclude the shares in the closely-held block that are owned by non-qualified 5% Shareholders from representing 50% or more of the value of such class of stock for more than half of the days during the tax year. An analysis of our shareholding in 2020 confirmed that we can satisfy that more than 50% of our shares were held for more than half of the days in the 2020 taxable year by gualified 5% Shareholders in combination with the shares held by less than 5% shareholders.

Due to the factual nature of the issues involved, there can be no assurance that we or any of our subsidiaries will qualify for the benefits of Section 883 of the Code for our subsequent taxable years.

Taxation in Absence of Exemption

To the extent the benefits of Section 883 are unavailable, our U.S. source gross shipping income, to the extent not considered to be "effectively connected" with the conduct of a U.S. trade or business, as described below, would be subject to a 4% tax imposed by Section 887 of the Code on a gross basis, without the benefit of deductions, otherwise referred to as the "4% Tax". Since under the sourcing rules described above, no more than 50% of our shipping income would be treated as being derived from U.S. sources, the maximum effective rate of U.S. federal income tax on our shipping income would never exceed 2% under the 4% Tax.

To the extent the benefits of the Section 883 exemption are unavailable and our U.S. source gross shipping income is considered to be "effectively connected" with the conduct of a U.S. trade or business, as described below, any such "effectively connected" U.S. source gross shipping income, net of applicable deductions, would be subject to the U.S. federal corporate income tax currently imposed at a rate of 21%. In addition, we may be subject to the 30% "branch profits" tax on earnings effectively connected with the conduct of such trade or business, as determined after allowance for certain adjustments, and on certain interest paid or deemed paid attributable to the conduct of our U.S. trade or business.

Our U.S. source gross shipping income would be considered "effectively connected" with the conduct of a U.S. trade or business only if:

- and
- a fixed place of business in the United States.

We do not intend to have, or permit circumstances that would result in having, any vessel operating to the United States on a reqularly scheduled basis, or earning income from the leasing of a vessel attributable to a fixed place of business in the United States. Based on the foregoing and on the expected mode of our shipping operations and other activities, we believe that none of our U.S. source gross shipping income will be "effectively connected" with the conduct of a U.S. trade or business.

Taxation of Gain on Sale of Assets

Regardless of whether we qualify for the exemption under Section 883 of the Code, we will not be subject to United States income taxation with respect to gain realized on a sale of a vessel, provided the sale is considered to occur outside of the United States (as determined under United States tax principles). In general, a sale of a vessel will be considered to occur outside of the United States for this purpose if title to the vessel (and risk of loss with respect to the vessel) passes to the buyer outside of the United States. We expect that any sale of a vessel will be so structured that it will be considered to occur outside of the United States.

United States Federal Income Taxation of United States Holders

You are a "United States holder" if you are a beneficial owner of our stock and you are a United States citizen or resident, a United States corporation (or other United States entity taxable as a corporation), an estate the income of which is subject to United States federal income taxation regardless of its source, or a trust if a court within the United States is able to exercise primary jurisdiction over the administration of the trust and one or more United States persons have the authority to control all substantial decisions of that trust.

21

~ we have, or are considered to have, a fixed place of business in the United States involved in the earning of shipping income;

~ substantially all of our U.S. source gross shipping income is attributable to regularly scheduled transportation, such as the operation of a vessel that follows a published schedule with repeated sailings at regular intervals between the same points for voyages that begin or end in the United States, or, in the case of income from the leasing of a vessel, is attributable to 87

Distributions on Our Stock

Subject to the discussion of PFICs (as defined below), any distributions with respect to our stock that you receive from us, other than distributions in liquidation and distributions in redemption of our stock that are treated as exchanges, will generally constitute dividends, which may be taxable as ordinary income or "qualified dividend income" as described below, to the extent of our current or accumulated earnings and profits (as determined under United States tax principles). Distributions in excess of our earnings and profits will be treated first as a nontaxable return of capital to the extent of your tax basis in our stock (on a dollar-for-dollar basis) and thereafter as capital gain. Because we do not intend to determine our earnings and profits on the basis of United States federal income tax principles, any distribution paid will generally be reported as a "dividend" for United States federal income tax purposes.

Because we are not a United States corporation, if you are a United States corporation (or a United States entity taxable as a corporation), you will not be entitled to claim a dividends-received deduction with respect to any distributions you receive from us.

Dividends paid with respect to our stock will generally be treated as "passive category income" for purposes of computing allowable foreign tax credits for United States foreign tax credit purposes.

If you are an individual, trust or estate, dividends you receive from us should be treated as "gualified dividend income" taxed at preferential rates, provided that:

- (a) the Common Stock or Preferred Shares on which the dividends are paid are readily tradable on an established securities market in the United States (such as the NYSE):
- (b) we are not a PFIC for the taxable year during which the dividend is paid or the immediately preceding taxable year (see the discussion below under "-PFIC Status"):
- (c) you own our stock for more than (x) in the cases where the dividends on the Preferred Shares are attributable to a period or periods aggregating in excess of 366 days, 90 days in the 181-day period beginning 90 days before the date on which the Preferred Shares become ex-dividend or (y) in all other cases, 60 days in the 121-day period beginning 60 days before the date on which the stock becomes ex-dividend:
- (d) you are not under an obligation to make related payments with respect to positions in substantially similar or related property; and
- (e) certain other conditions are met.

Special rules may apply to any "extraordinary dividend." Generally, an extraordinary dividend is: (i) a dividend in an amount that is equal to (or in excess of) (x) 10%, in the case of Common Stock, or (y) 5%, in the case of the Preferred Shares, of your adjusted tax basis in (or the fair market value of, in certain circumstances) a share of our stock or (ii) dividends received within a one-year period that, in the aggregate, equal or exceed 20% of your adjusted tax basis in (or fair market value of in certain circumstances) a share of our stock. If we pay an "extraordinary dividend" on our stock that is treated as "gualified dividend income" and if you are an individual, estate or trust, then any loss you derive from a subsequent sale or exchange of such stock will be treated as long-term capital loss to the extent of such dividend.

There is no assurance that dividends you receive from us will be eligible for preferential rates. Dividends you receive from us that are not eligible for any preferential rate will be taxed at the ordinary income rates.

Sale, Exchange or Other Disposition of Stock

Provided that we are not a PFIC for any taxable year and except as provided in the discussion under "Redemption of Stock," you generally will recognize taxable gain or loss upon a sale, exchange or other disposition of our stock, in an amount equal to the difference between the amount realized by you from such sale, exchange or other disposition and your tax basis in such stock. Such gain or loss will be treated as long-term capital gain or loss if your holding period is greater than one year at the time of the sale, exchange or other disposition. Such capital gain or loss will generally be treated as United States source income or loss, as applicable, for United States foreign tax credit purposes. Your ability to deduct capital losses against ordinary income is subject to limitations.

Redemption of Stock

In the case of a redemption of stock (including a disposition of stock to us or persons related to us), unless the redemption satisfies one of the tests set forth in Section 302(b) of the Code for treating the redemption as a sale or exchange, the redemption will be treated under Section 302 of the Code as a distribution. If the redemption is treated as a sale or exchange of the United States holder's stock, the United States holder's treatment will be as discussed above in "-Sale, Exchange or Other Disposition of Stock." The redemption will be treated as a sale or exchange only if it (i) is "substantially disproportionate," (ii) constitutes a "complete termination of the holder's stock interest" in us or (iii) is not "essentially equivalent to a dividend," each within the meaning of Section 302(b) of the Code. In determining whether any of the alternative tests of Section 302(b) of the Code is met, shares of our capital stock actually owned, as well as shares considered to be owned by the United States holder by reason of certain constructive ownership rules, must be taken into account. Because the determination as to whether any of the alternative tests of Section 302(b) of the Code is satisfied with respect to a particular holder of the stock will depend on that holder's particular facts and circumstances as of the time the determination is made, United States holders should consult their own tax advisors to determine their tax treatment of a redemption of stock in light of their own particular investment circumstances.

PFIC Status

Special United States income tax rules apply to you if you hold stock in a non-United States corporation that is classified as a"passive foreign investment company" (or "PFIC") for United States income tax purposes. In general, we will be treated as a PFIC in any taxable year in which, after applying certain look-through rules, either:

(a) at least 75% of our gross income for such taxable year consists of "passive income" (e.g., dividends, interest, capital gains

and rents derived other than in the active conduct of a rental business); or (b) at least 50% of the average value of our assets during such taxable year consists of "passive assets" (i.e., assets that produce, or are held for the production of, passive income).

For purposes of determining whether we are a PFIC, we will be treated as earning and owning our proportionate share of the income and assets, respectively, of any of our subsidiary corporations in which we own at least 25% of the value of the subsidiary's stock. Income we earn, or are deemed to earn, in connection with the performance of services will not constitute passive income. By contrast, rental income will generally constitute passive income (unless we are treated under certain special rules as deriving our rental income in the active conduct of a trade or business).

Because we have chartered all of our vessels to unrelated charterers on the basis of period time and spot time charter contracts (and not on the basis of bareboat charters) and because we expect to continue to do so, we believe that currently we should not be treated as being and should not become a PFIC. We believe it is more likely than not that our gross income derived from our time charter activities constitutes active service income (as opposed to passive rental income) and, as a result, our vessels constitute active assets (as opposed to passive assets) for purposes of determining whether we are a PFIC. We believe there is legal authority supporting this position, consisting of case law and United States Internal Revenue Service ("IRS") pronouncements concerning the characterization of income derived from time charters as service income for other tax purposes. However, there is no legal authority specifically relating to the statutory provisions governing PFICs or relating to circumstances substantially similar to ours. Moreover, in Tidewater Inc. v. United States, 565 F.3d 299 (5th Cir. 2009), the United States Court of Appeals for the Fifth Circuit held that, contrary to the position of the IRS in that case, and for purposes of a different set of rules under the Code, income received under a time charter of vessels should be treated as rental income rather than services income. If the reasoning of the Fifth Circuit case were extended to the PFIC context, the gross income we derive or are deemed to derive from our time chartering activities would be treated as rental income, and we would probably be a PFIC. The IRS has stated that it disagrees with the holding in Tidewater and has specified that income from period time charters should be treated as services income. However, the IRS' statement with respect to the Tidewater decision was an administrative action that cannot be relied upon or otherwise cited as precedent by taxpayers.

We have not sought, and we do not expect to seek, an IRS ruling on this matter. As a result, the IRS or a court could disagree with our position that we are not currently a PFIC. No assurance can be given that this result will not occur. In addition, although we intend to conduct our affairs in a manner to avoid, to the extent possible, being classified as a PFIC with respect to any taxable year, we cannot assure you that the nature of our operations will not change in the future, or that we can avoid PFIC status in the future.

As discussed below, if we were to be treated as a PFIC for any taxable year, you generally would be subject to one of three different United States income tax regimes, depending on whether or not you make certain elections. Additionally, you would be required to file annual information returns with the IRS.

Taxation of United States Holders That Make a Timely QEF Election

If we were treated as a PFIC, and if you make a timely election to treat us as a "Qualified Electing Fund" for United States tax purposes (a "QEF Election"), you would be required to report each year your allocable share of our ordinary earnings and our net capital gain for our taxable year that ends with or within your taxable year, regardless of whether we make any distributions to you. Such income inclusions would not be eligible for the preferential tax rates applicable to "gualified dividend income." Your adjusted tax basis in our stock would be increased to reflect such taxed but undistributed earnings and profits. Distributions of earnings and profits that had previously been taxed would result in a corresponding reduction in your adjusted tax basis in our stock and would not be taxed again once distributed. You would generally recognize capital gain or loss on the sale, exchange or other disposition of our stock. Even if you make a QEF Election for one of our taxable years, if we were a PFIC for a prior taxable year during which you held our stock and for which you did not make a timely QEF Election, you would also be subject to the more adverse rules described below under "-Taxation of United States Holders That Make No Election."

You would make a QEF Election with respect to any year that our company is treated as a PFIC by completing and filing IRS Form 8621 with your United States income tax return in accordance with the relevant instructions. If we were to become aware that we were to be treated as a PFIC for any taxable year, we would notify all United States holders of such treatment and would provide all necessary information to any United States holder who requests such information in order to make the QEF election described above.

Taxation of United States Holders That Make a Timely "Mark-to-Market" Election

Alternatively, if we were to be treated as a PFIC for any taxable year and, as we expect, our stock is treated as "marketable stock," vou would be allowed to make a "mark-to-market" election with respect to our stock, provided that you complete and file IRS Form 8621 in accordance with the relevant instructions. If that election is made, you generally would include as ordinary income in each taxable year the excess, if any, of the fair market value of our stock at the end of the taxable year over your adjusted tax basis in our stock. You also would be permitted an ordinary loss in respect of the excess, if any, of your adjusted tax basis in our stock over its fair market value at the end of the taxable year (but only to the extent of the net amount previously included in income as a result of the mark-to-market election). Your tax basis in our stock would be adjusted to reflect any such income or loss amount. Gain realized on the sale, exchange or other disposition of our stock would be treated as ordinary income, and any loss realized on the sale, exchange or other disposition of the stock would be treated as ordinary loss to the extent that such loss does not exceed the net mark-to-market gains previously included by you.

Taxation of United States Holders That Make No Election

Finally, if we were treated as a PFIC for any taxable year and if you did not make either a QEF Election or a "mark-to-market" election for that year, you would be subject to special rules with respect to (a) any excess distribution (that is, the portion of any

21

distributions received by you on our stock in a taxable year in excess of 125% of the average annual distributions received by you in the three preceding taxable years, or, if shorter, your holding period for our stock) and (b) any gain realized on the sale, exchange or other disposition of our stock. Under these special rules:

- (1) the excess distribution or gain would be allocated ratably over your aggregate holding period for our Common Stock;
- (2) the amount allocated to the current taxable year would be taxed as ordinary income; and
- (3) the amount allocated to each of the other taxable years would be subject to tax at the highest rate of tax in effect for the applicable class of taxpayer for that year, and an interest charge for the deemed deferral benefit would be imposed with respect to the resulting tax attributable to each such other taxable year.

If an individual dies while owning our stock, the individual's successor generally would not receive a step-up in tax basis with respect to such stock for United States tax purposes.

United States Federal Income Taxation of Non-United States Holders

You are a "non-United States holder" if you are a beneficial owner of our stock (other than a partnership for United States tax purposes) and you are not a United States holder.

Distributions on Our Stock

You generally will not be subject to United States income or withholding taxes on dividends you receive from us with respect to our stock, unless that income is effectively connected with your conduct of a trade or business in the United States. If you are entitled to the benefits of an applicable income tax treaty with respect to those dividends, that income generally is taxable in the United States only if it is attributable to a permanent establishment maintained by you in the United States.

Sale, Exchange or Other Disposition of Our Stock

You generally will not be subject to United States income tax or withholding tax on any gain realized upon the sale, exchange or other disposition of our stock, unless:

- (a) the gain is effectively connected with your conduct of a trade or business in the United States. If you are entitled to the benefits of an applicable income tax treaty with respect to that gain, that gain generally is taxable in the United States only if it is attributable to a permanent establishment maintained by you in the United States; or
- (b) you are an individual who is present in the United States for 183 days or more during the taxable year of disposition and certain other conditions are met.

If you are engaged in a United States trade or business for United States tax purposes, you will be subject to United States tax with respect to your income from our stock (including dividends and the gain from the sale, exchange or other disposition of the stock) that is effectively connected with the conduct of that trade or business in the same manner as if you were a United States holder. In addition, if you are a corporate non-United States holder, your earnings and profits that are attributable to the effectively connected income (subject to certain adjustments) may be subject to an additional United States branch profits tax at a rate of 30%, or at a lower rate as may be specified by an applicable income tax treaty.

United States Backup Withholding and Information Reporting

In general, if you are a non-corporate United States holder, dividend payments (or other taxable distributions) made within the United States will be subject to information reporting requirements and backup withholding tax if you:

- (1) fail to provide us with an accurate taxpayer identification number;
- (2) are notified by the IRS that you have failed to report all interest or dividends required to be shown on your federal income tax returns: or
- (3) in certain circumstances, fail to comply with applicable certification requirements.

United States holders who are individuals generally will be required to report certain information with respect to an interest in our stock by attaching a completed IRS Form 8938, Statement of Specified Foreign Financial Assets, with their tax return for each year in which they hold an interest in our stock. These requirements are subject to exceptions, including an exception for shares held in accounts maintained by certain financial institutions and an exception applicable if the aggregate value of all "specified foreign financial assets" (as defined in the Code) held by the United States holder (and, as applicable, by his or her spouse) does not exceed a specified minimum amount.

If you are a non-United States holder, you may be required to establish your exemption from information reporting and backup withholding by certifying your status on IRS Form W-8BEN, W-8BEN-E, W-8ECI or W-8IMY, as applicable. If you sell our stock to or through a United States office or broker, the payment of the sales proceeds is subject to both United States backup withholding and information reporting unless you certify that you are a non-United States person, under penalties of perjury, or you otherwise establish an exemption. If you sell our stock through a non-United States office of a non-United States broker and the sales proceeds are paid to you outside the United States, then information reporting and backup withholding generally will not apply to that payment. However, United States information reporting requirements (but not backup withholding) will apply to a payment of sales proceeds, even if that payment is made outside the United States, if you sell our stock through a non-United States office of a broker that is a United States person or has certain other connections with the United States.

Backup withholding tax is not an additional tax. Rather, you generally may obtain a refund of any amounts withheld under backup withholding rules that exceed your income tax liability by accurately completing and timely filing a refund claim with the IRS. You should consult your own tax advisor regarding the application of the backup withholding and information reporting rules.

F. Dividends and Paying Agents

We are subject to the informational requirements of the Exchange Act. In accordance with these requirements, we file reports and other information as a foreign private issuer with the SEC. You may inspect reports and other information regarding registrants, such as us, that file electronically with the SEC without charge at a web site maintained by the SEC at http://www.sec.gov.

QUANTITATIVE AND QUALITATIVE DISCLOSURES ABOUT

A. Quantitative Information About Market Risk

Interest Rate Risk

We are subject to market risks relating to changes in interest rates because we have floating rate debt outstanding, which is based on U.S. dollar LIBOR plus, in the case of each credit facility, a specified margin. Our objective is to manage the impact of interest rate changes on our earnings and cash flow in relation to our borrowings and to this effect, when we deem appropriate, we use derivative financial instruments.

During 2020 we entered into several interest rate derivative contracts. The total notional principal amount of these swaps as of December 31, 2020 was \$244.3 million. During 2021 we entered into additional interest rate derivative contracts and we terminated certain interest rate derivative contracts that we had entered into during 2020. The total notional principal amount of the swaps as of December 31, 2021 was \$300.0 million. The swaps had specified rates and durations. Refer to the table in Note 14 of the consolidated financial statements included elsewhere in this annual report which summarizes the interest rate swaps in place as of December 31, 2021. In January 2022 we terminated certain of these interest rate derivative contracts for which we received an aggregate payment of \$8.34 million and entered into new contracts with shorter maturities. In February 2022, we terminated all outstanding interest rate derivative contracts transactions and received an aggregate payment of \$2.78 million.

The following table sets forth the sensitivity of our existing loans as of December 31, 2021, as to a 100 basis point increase in LIBOR, without taking into account our interest rate swap agreements that were in place as of December 31, 2021, during the next five years, and reflects the additional interest expense.

Year		Amount
2022	\$2.	2 million
2023	2.	0 million
2024	1.	7 million
2025	1.	1 million
2026	0.	6 million

21

Not applicable.

G. Statement by Experts

Not applicable.

H. Documents on Display

I. Subsidiary Information

Not applicable



ITEM 11. MARKET RISK

Freight Derivatives and Bunker Swaps

We are subject to markets risks relating to changes in charter rates because we have entered into a certain number of FFA's on the Panamax index maturing in 2022 and 2023. Generally freight derivatives may be used to hedge a vessel owner's exposure to the charter market for a specified vessel size and period of time. Upon settlement, if the contracted charter rate is less than the average of the rates reported on an identified index for the specified vessel size and time period, the seller of the FFA is required to pay the buyer the settlement sum, being an amount equal to the difference between the contracted rate and the settlement rate, multiplied by the number of days of the specified period. Conversely, if the contracted rate is greater than the settlement rate, the buyer is required to pay the seller the settlement sum. If we take positions in FFAs or other derivative instruments we could suffer losses in the settling or termination of these agreements. This could adversely affect our results of operations and cash flow.

Our FFA derivatives do not qualify as cash flow hedges for accounting purposes and therefore gains or losses are recognized in earnings. For the years ended December 31, 2020 and 2021, we incurred net unrealized losses on FFAs of \$0.2 million and \$3.2 million respectively. As of December 31, 2020 and 2021 the fair value of our outstanding FFA derivatives was a liability of \$0.2 million and a net asset of \$1.0 million, respectively.

A hypothetical 10.0% immediate and uniform increase in all charter rates from the rates in effect as of December 31, 2021, would have increased our loss and decreased the fair value of our outstanding FFA derivatives by approximately \$2.1 million, resulting to FFA derivatives liability of \$1.1 million.

We are also subject to markets risks relating to changes in the prices of bunkers prices because we have entered into a certain number of bunker swap contracts to manage our exposure to fluctuations of bunker price differentials associated with the consumption of bunkers by our vessels. Bunker swaps are agreements between two parties to exchange cash flows at a fixed price on bunkers, where volume, time period and price are agreed in advance. If we take positions in bunker swaps or other derivative instruments we could suffer losses in the settling or termination of these agreements. This could adversely affect our results of operations and cash flow.

We used these bunker swaps as an economic hedge to reduce the risk on bunker price differentials. Our bunker swaps do not qualify as cash flow hedges for accounting purposes and therefore gains or losses are recognized in earnings. Bunker swaps are treated as assets/liabilities until they are settled. During the years ended December 31, 2020 and 2021, we entered into a number of bunker swaps. For the year ended December 31, 2021, we incurred a loss of \$1.0 million, whereas for the year ended December 31, 2020, we incurred a gain on bunkers swaps of \$0.2 million. As of December 31, 2020 and 2021, the fair value of our outstanding bunker swaps was a liability of \$0.5 million and a net liability of \$0.2 million, respectively.

A hypothetical 10.0% immediate and uniform increase in all bunker prices from the prices in effect as of December 31, 2021, would have increased our loss and the fair value of our outstanding bunker swaps by approximately \$0.4 million.

Foreign Currency Exchange Risk

We generate all of our revenues in U.S. dollars, but for the year ended December 31, 2021 we incurred approximately 27.3% of our vessel operating expenses in currencies other than the U.S. dollar and the vast majority of our management fees to our Managers in currencies other than the U.S. dollar. As of December 31, 2021, approximately 32.9% of our outstanding accounts payable were denominated in currencies other than the U.S. dollar and were subject to exchange rate risk, as their value fluctuates with changes in exchange rates.

A hypothetical 10.0% immediate and uniform adverse move in all currency exchange rates from the rates in effect as of December 31, 2021, would have increased our vessel operating expenses by approximately \$2.0 million, our management fees to our Managers by approximately \$1.9 million and the fair value of our outstanding accounts payable by approximately \$0.3 million.

As of December 31, 2021, the majority of our outstanding contractual obligations to our Managers were denominated in Euros, equivalent to \$50.9 million. A hypothetical 10% immediate adverse move in the Euro exchange rate from the rate in effect as of December 31, 2021, would have increased our outstanding contractual obligations to our Managers by approximately \$4.4 million. While, from time to time, we have in the past used financial derivatives in the form of foreign exchange forward agreements to mitigate the risk associated with exchange rate fluctuations, currently, no such instruments are in place, although we may enter into foreign exchange forward agreements in the future in relation to the expenditures denominated in Euros.

ITEM 12. DESCRIPTION OF SECURITIES OTHER THAN EQUITY SECURITIES

Not applicable.

ITEM 13.

DEFAULTS, DIVIDEND ARREARAGES AND DELINQUENCIES

None.

ITEM 14. MATERIAL MODIFICATIONS TO THE RIGHTS OF SECURITY HOLDERS AND USE OF PROCEEDS

A. Material Modifications to the Rights of Security Holders

We adopted a shareholder rights plan on August 6, 2020, that authorizes the issuance to our existing shareholders of preferred share rights and additional shares of Common Stock if any third party seeks to acquire control of a substantial block of our Common Stock. See *"Item 10. Additional Information—B. Articles of Incorporation and Bylaws—Shareholder Rights Plan"* included in this annual report for a description of the shareholders rights plan.

ITEM 15. CONTROLS AND PROCEDURES

A. Disclosure Controls and Procedures

Our management, with the participation of our chief executive officer and chief financial officer, has evaluated the effectiveness of the design and operation of our disclosure controls and procedures, as defined in Rules 13a-15(e) and 15d-15(e) under the Exchange Act as of December 31, 2O21. Disclosure controls and procedures are defined under SEC rules as controls and other procedures that are designed to ensure that information required to be disclosed by a company in the reports that it files or submits under the Exchange Act is recorded, processed, summarized and reported within required time periods. Disclosure controls and procedures include without limitation controls and procedures designed to ensure that information required to be disclosed by an issuer in the reports that it files or submits under the Exchange Act is accumulated and communicated to the issuer's management, including its principal executive and principal financial officers, or persons performing similar functions, as appropriate, to allow timely decisions regarding required disclosure. There are inherent limitations to the effectiveness of any system of disclosure controls and procedures, including the possibility of human error and the circumvention or overriding of the controls and procedures. Accordingly, even effective disclosure controls and procedures can only provide reasonable assurance of achieving their control objectives. Based on our evaluation, the chief executive officer and the chief financial officer have concluded that our disclosure controls and procedures were effective as of December 31, 2021.

B. Management's Annual Report on Internal Control Over Financial Reporting

Our management is responsible for establishing and maintaining adequate internal control over financial reporting, as defined in Rules 13a-15(f) and 15d-15(f) under the Exchange Act and for the assessment of the effectiveness of internal control over financial reporting. Our internal control over financial reporting is a process designed by, or under the supervision of, the Company's principal executive and principal financial officers, or persons performing similar functions, and effected by the Company's board of directors, management and other personnel, to provide reasonable assurance regarding the reliability of financial reporting and the preparation of financial statements for external purposes in accordance with U.S. GAAP.

A company's internal control over financial reporting includes those policies and procedures that (i) pertain to the maintenance of records that, in reasonable detail, accurately and fairly reflect the transactions and dispositions of the assets of the company; (ii) provide reasonable assurance that transactions are recorded as necessary to permit the preparation of financial statements in accordance with U.S. GAAP, and that receipts and expenditures of the company are being made only in accordance with authorizations of management and directors of the company; and (iii) provide reasonable assurance regarding prevention or timely detection of unauthorized acquisition, use, or disposition of the company's assets that could have a material effect on the financial statements. Because of its inherent limitations, internal control over financial reporting may not prevent or detect misstatements. Also, projections of any evaluation of effectiveness to future periods are subject to the risk that controls may become inadequate because of changes in conditions, or that the degree of compliance with the policies or procedures may deteriorate.

In making its assessment of our internal control over financial reporting as of December 31, 2021, management, including the chief executive officer and chief financial officer, used the criteria set forth in Internal Control—Integrated Framework issued by the Committee of Sponsoring Organizations of the Treadway Commission of 2013 ("COSO").

Management concluded that, as of December 31, 2021, our internal control over financial reporting was effective. Deloitte Certified Public Accountants S.A. ("Deloitte"), our independent registered public accounting firm, has audited the financial statements included herein and our internal control over financial reporting and has issued an attestation report on the effectiveness of our internal control over financial reporting as of December 31, 2021 which is reproduced in its entirety in Item 15(c) below.

C. Attestation Report of the Registered Public Accounting Firm

The effectiveness of the Company's internal control over financial reporting as of December 31, 2021 has been audited by Deloitte Certified Public Accountants S.A., an independent registered public accounting firm, as stated in their report which appears below.

REPORT OF INDEPENDENT REGISTERED PUBLIC ACCOUNTING FIRM

To the Shareholders and the Board of Directors of Safe Bulkers, Inc. Majuro, Republic of the Marshall Islands

Opinion on Internal Control over Financial Reporting

We have audited the internal control over financial reporting of Safe Bulkers, Inc. and subsidiaries (the "Company") as of December 31, 2021, based on criteria established in Internal Control — Integrated Framework (2013) issued by the Committee of

89

Sponsoring Organizations of the Treadway Commission (COSO). In our opinion, the Company maintained, in all material respects, effective internal control over financial reporting as of December 31, 2021, based on criteria established in Internal Control — Integrated Framework (2013) issued by COSO.

We have also audited, in accordance with the standards of the Public Company Accounting Oversight Board (United States) (PCAOB), the consolidated financial statements as of and for the year ended December 31, 2021, of the Company and our report dated March 30, 2022, expressed an unqualified opinion on those financial statements.

Basis for Opinion

The Company's management is responsible for maintaining effective internal control over financial reporting and for its assessment of the effectiveness of internal control over financial reporting, included in the accompanying "Management's Annual Report on Internal Control Over Financial Reporting." Our responsibility is to express an opinion on the Company's internal control over financial reporting based on our audit. We are a public accounting firm registered with the PCAOB and are required to be independent with respect to the Company in accordance with the U.S. federal securities laws and the applicable rules and regulations of the Securities and Exchange Commission and the PCAOB.

We conducted our audit in accordance with the standards of the PCAOB. Those standards require that we plan and perform the audit to obtain reasonable assurance about whether effective internal control over financial reporting was maintained in all material respects. Our audit included obtaining an understanding of internal control over financial reporting, assessing the risk that a material weakness exists, testing and evaluating the design and operating effectiveness of internal control based on the assessed risk, and performing such other procedures as we considered necessary in the circumstances. We believe that our audit provides a reasonable basis for our opinion.

Definition and Limitations of Internal Control over Financial Reporting

A company's internal control over financial reporting is a process designed to provide reasonable assurance regarding the reliability of financial reporting and the preparation of financial statements for external purposes in accordance with generally accepted accounting principles. A company's internal control over financial reporting includes those policies and procedures that (1) pertain to the maintenance of records that, in reasonable detail, accurately and fairly reflect the transactions and dispositions of the assets of the company; (2) provide reasonable assurance that transactions are recorded as necessary to permit preparation of financial statements in accordance with generally accepted accounting principles, and that receipts and expenditures of the company are being made only in accordance with authorizations of management and directors of the company; and (3) provide reasonable assurance regarding prevention or timely detection of unauthorized acquisition, use, or disposition of the company's assets that could have a material effect on the financial statements.

Because of its inherent limitations, internal control over financial reporting may not prevent or detect misstatements. Also, projections of any evaluation of effectiveness to future periods are subject to the risk that controls may become inadequate because of changes in conditions, or that the degree of compliance with the policies or procedures may deteriorate.

/s/ Deloitte Certified Public Accountants S.A. Athens. Greece March 30, 2022

D. Changes in Internal Control over Financial Reporting

During the period covered by this annual report, we have made no changes to our internal control over financial reporting that have materially affected or are reasonably likely to materially affect our internal control over financial reporting.

> **ITEM 16**. [RESERVED]

ITEM 16A. AUDIT COMMITTEE FINANCIAL EXPERT

Our Audit Committee consists of three independent directors, Ole Wikborg, Christos Megalou and Frank Sica, who is the chairman of the committee. Our board of directors has determined that Frank Sica, whose biographical details are included in "Item 6. Directors, Senior Management and Employees—A. Directors and Senior Management," qualifies as an audit committee "financial expert," as such term is defined in Regulation S-K promulgated by the SEC.

ITEM 16B. CODE OF ETHICS

We have adopted a Code of Business Conduct and Ethics for all officers and employees of our company, which incorporates a Code of Ethics for directors and a Code of Conduct for corporate officers, a copy of which is posted on our website, and may be viewed at http://www.safebulkers.com/corp_ethics.htm. We will also provide a paper copy of this document free of charge upon written request by our shareholders. shareholders may direct their requests to the attention of Dr. Loukas Barmparis, Secretary, Safe Bulkers, Inc., e-mail: directors@safebulkers.com, telephone: +30 2111 888 400, +357 25 887 200. No waivers of the Code of Business Conduct and Ethics have been granted to any person during the fiscal year ended December 31, 2021.

PRINCIPAL ACCOUNTANT FEES AND SERVICES

Aggregate fees billed to the Company for the fiscal years ended December 31, 2021 and 2020 by the Company's principal accounting firm, Deloitte Certified Public Accountants S.A., (PCAOB number 1163), an independent registered public accounting firm and member of Deloitte Touche Tohmatsu, Limited, by the category of service, were as follows:

	2020		2021
	(in thou	usands)	
Audit fees	\$ 378	\$	455
Audit related fees	\$ _	\$	84
All other fees	19		6
Total fees	\$ 397	\$	545

Audit fees represent compensation for professional services rendered for the integrated audit of the consolidated financial statements of the Company and for the review of the guarterly financial information as well as in connection with the review of the Annual Report, review of registration statements and related consents and comfort letters and any other audit services required for SEC or other regulatory fillings. Audit related fees represent compensation for professional services rendered relating to the review of the prospectus and related services for the public offering and listing on the Athens Stock Exchange of unsecured bond by a subsidiary of Safe Bulkers, and subscription services. There were no fees relating to Tax fees. Other fees represent fee for professional services rendered in connection with assistance provided with the Company's cyber security assessment, including cyber awareness training.

Pre-approval Policies and Procedures

The audit committee charter sets forth our policy regarding retention of the independent auditors, giving the audit committee responsibility for the appointment, compensation, retention and oversight of the work of the independent auditors. The audit committee charter provides that the committee is responsible for reviewing and approving in advance the retention of the independent auditors for the performance of all audit and lawfully permitted non-audit services. The chairman of the audit committee or in the absence of the chairman, any member of the audit committee designated by the chairman, has authority to approve in advance any lawfully permitted non-audit services and fees. The audit committee is authorized to establish other policies and procedures for the pre-approval of such services and fees. Where non-audit services and fees are approved under delegated authority, the action must be reported to the full audit committee at its next regularly scheduled meeting.

EXEMPTIONS FROM THE LISTING STANDARDS

ITEM 16E. PURCHASES OF EQUITY SECURITIES BY THE ISSUER AND AFFILIATED PURCHASERS

The Company did not purchase any of the Company's equity securities during calendar year 2021.

ITEM 16F. CHANGE IN REGISTRANT'S CERTIFYING ACCOUNTANT

ITEM 16G. CORPORATE GOVERNANCE

Statement of Significant Differences Between our Corporate Governance Practices and the NYSE Corporate Governance Standards for U.S. Non-Controlled Issuers

Overview

Pursuant to certain exceptions for foreign private issuers, we are not required to comply with certain of the corporate governance practices followed by U.S. companies under the NYSE listing standards. However, pursuant to Section 303.A.11 of the NYSE Listed Company Manual and the requirements of Form 20-F, we are required to state any significant differences between our corporate governance practices and the practices required by the NYSE. We believe that our established practices in the area of

ITEM 16C.

ITEM 16D. FOR AUDIT COMMITTEES

Not Applicable.

Not Applicable

corporate governance are in line with the spirit of the NYSE standards and provide adequate protection to our shareholders. For example, our audit committee consists solely of independent directors. The significant differences between our corporate governance practices and the NYSE standards applicable to listed U.S. companies are set forth below.

Independent Directors

The NYSE requires that listed companies have a majority of independent directors. As permitted under Marshall Islands law and our bylaws, our board of directors consists of a majority of non-independent directors.

Executive Sessions

The NYSE requires that non-management directors meet regularly in executive sessions without management. The NYSE also requires that all independent directors meet in an executive session at least once a year. As permitted under Marshall Islands law and our bylaws, our non-management directors do not regularly hold executive sessions without management and we do not expect them to do so.

Corporate Governance, Nominating and Compensation Committee

The NYSE requires that a listed U.S. company have a nominating/corporate governance committee and a compensation committee, each composed of independent directors. As permitted under Marshall Islands law and our bylaws, we have a combined corporate governance, nominating and compensation committee, which at present is comprised solely of independent directors.

Shareholder Approval Requirements

The NYSE requires that a listed U.S. company obtain prior shareholder approval for certain issuances of authorized stock or the approval of, and material revisions to, equity compensation plans. However, as permitted under Marshall Islands law, we do not need to obtain prior shareholder approval in connection with such issuances or equity compensation plans.

ITEM 16H. MINE SAFETY DISCLOSURE

Not Applicable.

ITEM 16I. DISCLOSURE REGARDING FOREIGN JURISDICTIONS THAT PREVENT INSPECTIONS

Not Applicable.

ITEM 17. FINANCIAL STATEMENTS

Not Applicable.

ITEM 18. FINANCIAL STATEMENTS

Reference is made to pages F-1 through F-36 incorporated herein by reference.

ITEM 19. EXHIBITS

Exhibit	Description
1.1	First Amended and Restated Articles of Incorporation (Incorporated by reference to Exhibit 3.1 on the Com- pany's Registration Statement on Form F-1 (Reg. No. 333-150995))
1.2	Articles of Amendment of First Amended and Restated Articles of Incorporation (Incorporated by reference to Exhibit 99.1 on the Company's Form 6-K, filed on October 8, 2009)
1.3	First Amended and Restated Bylaws (Incorporated by reference to Exhibit 3.2 on the Company's Registration Statement on Form F-1 (Reg. No. 333-150995))
2.1	Form of Registration Rights Agreement between Safe Bulkers, Inc. and Vorini Holdings Inc. (Incorporated by reference to Exhibit 4.2 on the Company's Registration Statement on Form F-1 (Reg. No. 333-150995))
2.2	Shareholders Rights Agreement, dated August 5, 2020, between Safe Bulkers, Inc. and American Stock Transfer & Trust Company (Incorporated by reference to Exhibit 4.1 on the Company's Form 6-K, filed on August 6, 2021)

Exhibit	Description				
2.3	Specimen Share Certificate (Incorporated by reference) ment on Form F-1 (Reg. No. 333-150995))				
2.4	Statement of Designation of the 8.00% Series C Value \$0.01 Per Share) (Incorporated by reference May 7, 2014)				
2.5	Statement of Designation of the 8.00% Series D Value \$0.01 Per Share) (Incorporated by reference June 30, 2014)				
2.6	Statement of Designation of Rights, Preferences a corporated by reference to Exhibit 3.1 on the Cor				
2.7	Description of Securities				
4.1	Management Agreement, dated May 29, 2018, bet				
4.2	Management Agreement, dated May 29, 2018, bet				
4.3	Second Amended and Restated Restrictive Coven Inc., Polys Hajioannou, Vorini Holdings Inc. and M Exhibit 4.3 on the Company's Form 20-F, filed on				
4.4	Second Amended and Restated Restrictive Coven ers, Inc. and Polys Hajioannou (Incorporated by re March 2, 2018)				
4.5	Amended and Restated Loan Agreement, dated O ASA, as Mandated Lead Arranger, DNB Bank ASA ASA, as Security Agent				
4.6	Amended and Restated Loan Agreement, dated M ASA, as Mandated Lead Arranger, DNB Bank ASA ASA, as Security Agent				
4.7	At-The-Market Equity Offering Sales Agreement t rated by reference to Exhibit 1.1 on the Company				
4.8	Amendment No. 1 to the At-the-Market Equity Of between Safe Bulkers, Inc. and DNB Markets, Inc. Form 6-K, filed on May 27, 2021)				
4.9	Amended and Restated Loan Agreement, dated S Bank ASA, as Mandated Lead Arranger,DNB Bank Bank ASA, as Security Agent				
4.10	Indenture dated February 11, 2022, with respect with semi-annual coupon of 2.95% p.a., with Safe				
8.1	List of Subsidiaries				
12.1	Certification of principal executive officer pursual change Act of 1934, as amended				
12.2	Certification of principal financial officer pursuant change Act of 1934, as amended				
13.1	Certification of principal executive officer pursual the Sarbanes-Oxley Act of 2002				
13.2	Certification of principal financial officer pursuant Sarbanes-Oxley Act of 2002				
15.1	Consent of Deloitte Certified Public Accountants				

erence to Exhibit 4.1 on the Company's Registration State-

C Cumulative Redeemable Perpetual Preferred Shares (Par nce to Exhibit 3.4 on the Company's Form 8-A12B filed on

Cumulative Redeemable Perpetual Preferred Shares (Par nce to Exhibit 3.4 on the Company's Form 8-A12B filed on

and Privileges of Series A Participating Preferred Stock (Inompany's Form 6-K, filed on August 6, 2021)

tween Safety Management Overseas S.A. and Safe Bulkers, Inc.

tween Safe Bulkers Management Limited and Safe Bulkers, Inc.

nant Agreement, dated August 2, 2017, among Safe Bulkers, Machairiotissa Holdings Inc. (Incorporated by reference to n March 2, 2018)

nant Agreement, dated August 2, 2017, between Safe Bulkreference to Exhibit 4.4 on the Company's Form 20-F, filed on

October 3, 2018, by and among Safe Bulkers, Inc., DNB Bank A, as Agent, DNB Bank ASA, as Swap Provider, and DNB Bank

March 28, 2019, by and among Safe Bulkers, Inc., DNB Bank A, as Agent, DNB Bank ASA, as Swap Provider, and DNB Bank

between Safe Bulkers, Inc. and DNB Markets, Inc. (Incorpoy's Form 6-K, filed on August 7, 2020)

Offering Sales Agreement, dated as of May 26, 2021, by and c. (Incorporated by reference to Exhibit 1.1 on the Company's

September 27, 2021, by and among Safe Bulkers, Inc., DNB Ik ASA, as Agent, DNB Bank ASA, as Swap Provider, and DNB

ct to Safe Bulkers Participations Plc €100mm bond due 2027 ife Bulkers, Inc. as guarantor

ant to Rule 13a-14(a) and 15d-14(a) of the Securities Ex-

nt to Rule 13a-14(a) and 15d-14(a) of the Securities Ex-

ant to 18 U.S.C. Section 1350 as added by Section 906 of

nt to 18 U.S.C. Section 1350 as added by Section 906 of the

5 S.A.

Exhibit Description

The following materials from the Company's Annual Report on Form 20-F for the fiscal year ended December 31, 2021, formatted in Inline eXtensible Business Reporting Language (iXBRL): (i) Consolidated Balance
 Sheets as of December 31, 2020 and 2021; (ii) Consolidated Statements of Operations for the years ended December 31, 2019, 2020 and 2021; (iii) Consolidated Statements of Shareholders' Equity for the years ended December 31, 2019, 2020 and 2021; (iv) Consolidated Statements of Cash Flows for the years ended December 31, 2019, 2020 and 2021; and (v) Notes to Consolidated Financial Statements

SIGNATURES

The registrant hereby certifies that it meets all of the requirements for filing on Form 20-F and that it has duly caused and authorized the undersigned to sign this annual report on its behalf.

March 30, 2022 By: /s/ KONSTANTINOS ADAMOPOULOS Name: Konstantinos Adamopoulos Title: Chief Financial Officer and Director

Index to financial statements

Report of Independent Registered Public Accounting Firm (PCAC

Consolidated Balance Sheets as of December 31, 2020 and 202

Consolidated Statements of Operations for the Years Ended December 31, 2019, 2020 and 2021

Consolidated Statements of Shareholders' Equity for the Years December 31, 2019, 2020 and 2021

Consolidated Statements of Cash Flows for the Years Ended December 31, 2019, 2020 and 2021

Notes to Consolidated Financial Statements

- 21

OB ID No. 1163)	F-2
021	F-4
	F-5
Ended	F-6
	F-7
	F-9

REPORT OF INDEPENDENT REGISTERED PUBLIC ACCOUNTING FIRM

To the Shareholders and the Board of Directors of Safe Bulkers, Inc. Majuro, Republic of the Marshall Islands.

Opinion on the Financial Statements

We have audited the accompanying consolidated balance sheets of Safe Bulkers Inc. and subsidiaries (the "Company") as of December 31, 2021 and 2020, the related consolidated statements of operations, shareholders' equity, and cash flows, for each of the three years in the period ended December 31, 2021, and the related notes (collectively referred to as the "financial statements"). In our opinion, the financial statements present fairly, in all material respects, the financial position of the Company as of December 31, 2021 and 2020, and the results of its operations and its cash flows for each of the three years in the period ended December 31, 2021, in conformity with accounting principles generally accepted in the United States of America.

We have also audited, in accordance with the standards of the Public Company Accounting Oversight Board (United States) (PCAOB), the Company's internal control over financial reporting as of December 31, 2021, based on criteria established in Internal Control — Integrated Framework (2013) issued by the Committee of Sponsoring Organizations of the Treadway Commission and our report dated March 30, 2022, expressed an ungualified opinion on the Company's internal control over financial reporting.

Basis for Opinion

These financial statements are the responsibility of the Company's management. Our responsibility is to express an opinion on the Company's financial statements based on our audits. We are a public accounting firm registered with the PCAOB and are reguired to be independent with respect to the Company in accordance with the U.S. federal securities laws and the applicable rules and regulations of the Securities and Exchange Commission and the PCAOB.

We conducted our audits in accordance with the standards of the PCAOB. Those standards require that we plan and perform the audit to obtain reasonable assurance about whether the financial statements are free of material misstatement, whether due to error or fraud. Our audits included performing procedures to assess the risks of material misstatement of the financial statements, whether due to error or fraud, and performing procedures that respond to those risks. Such procedures included examining, on a test basis, evidence regarding the amounts and disclosures in the financial statements. Our audits also included evaluating the accounting principles used and significant estimates made by management, as well as evaluating the overall presentation of the financial statements. We believe that our audits provide a reasonable basis for our opinion.

Critical Audit Matter

The critical audit matter communicated below is a matter arising from the current-period audit of the consolidated financial statements that was communicated or required to be communicated to the audit committee and that (1) relates to accounts or disclosures that are material to the consolidated financial statements and (2) involved our especially challenging, subjective, or complex judgments. The communication of critical audit matters does not alter in any way our opinion on the consolidated financial statements, taken as a whole, and we are not, by communicating the critical audit matter below, providing a separate opinion on the critical audit matter or on the accounts or disclosures to which it relates.

Long lived Assets - Future Charter Rates - Refer to Note 2 of the consolidated financial statements.

Critical Audit Matter Description

The Company's evaluation of its vessels, including the vessel acquired through a finance lease for which the Company has recorded a right of use asset, for impairment involves an initial assessment of each vessel to determine whether events or changes in circumstances exist that may indicate that the carrying amount of the vessel is greater than its fair value and may no longer be recoverable. Total vessels carrying value as of December 31, 2021 were \$864.4 million. The right of use asset was \$31.9 million. Reference to vessels below refers to the Company's vessels and the vessel for which it has recorded a right of use, unless otherwise stated

If indicators of impairment exist for a vessel, the Company determines the recoverable amount by estimating the undiscounted future cash flows associated with the vessel. If the carrying value of the vessel exceeds its undiscounted future net cash flows, the carrying value is reduced to its fair value. The undiscounted future cash flows incorporate various factors and significant assumptions, including estimated future charter rates. Future charter rates reflect the rates currently in effect for the duration of the vessel's current contracted charters, and an estimated daily time charter equivalent for the unchartered period using the twelve month budgeted rate for the vessel class for the first year; the Forward Freight Agreement charter rate for the vessel class for the second year; and thereafter, the most recent ten-year historical time charter average for the vessel class adding an estimated premium for vessels with installed scrubbers.

We identified future charter rates used in the undiscounted future cash flows analysis as a critical audit matter because of the complex judgements made by management to estimate future charter rates and the significant impact they have on undiscounted cash flows expected to be generated over the remaining useful life of the vessel.

This required a high degree of auditor judgment and an increased extent of effort when performing audit procedures to evaluate the reasonableness of management's projected charter rates.

How the Critical Audit Matter was Addressed in the Audit

Our audit procedures related to the future charter rates utilized in the undiscounted future cash flows included the following among others:

- rates used within the undiscounted future cash flows analysis.
- ~ We evaluated the reasonableness of the Company's estimate of future charter rates by:
- information, such as communications to the board of directors.

/s/ Deloitte Certified Public Accountants S.A. Athens, Greece March 30, 2022 We have served as the Company's auditor since 2007.

~ We tested the effectiveness of controls over management's review of the impairment analysis, including the future charter

~ Evaluating the Company's methodology for estimating the future charter rates by using our industry experience.

~ Comparing the future charter rates utilized in the undiscounted future cash flow analysis to 1) historical rate information by vessel class published by third parties, 2) the Company's historical rates, 3) the Company's budget and 4) other external market sources, including analysts' reports, market reports on spreads on marine fuel (for determination of premium for scrubber fitted vessels), reports on prospective market outlook and 5) other internal

SAFE BULKERS, INC.

CONSOLIDATED BALANCE SHEETS DECEMBER 31, 2020 AND 2021 (In thousands of U.S. Dollars, except for share and per share data)

		December 31,		
	Notes	2020	2021	
ASSETS				
CURRENT ASSETS:				
Cash and cash equivalents		\$ 90,038	\$ 101,004	
Time deposits		11,780	1,080	
Accounts receivable		4,884	8,082	
Assets held for sale	6	8,057	—	
Due from Manager	3	48	—	
Inventories		12,036	8,653	
Derivative assets current	14	99	1,148	
Accrued revenue	18	557	665	
Restricted cash		3,400	—	
Prepaid expenses and other current assets		3,835	3,484	
Total current assets		134,734	124,116	
FIXED ASSETS:				
Vessels, net	4	942,164	864,391	
Right-of-use asset	7	—	31,938	
Advances for vessels	5	9,126	56,484	
Total fixed assets		951,290	952,813	
OTHER NON CURRENT ASSETS:				
Deferred financing costs		160	884	
Restricted cash		18,754	10,250	
Derivative assets long-term	14	54	5,879	
Accrued revenue	18	75	282	
Other non current assets		562	96	
Total assets		1,105,629	1,094,320	
LIABILITIES AND SHAREHOLDERS' EQUITY				
CURRENT LIABILITIES:				
Current portion of long-term debt, net	8	75,784	39,912	
Liability directly associated with assets held for sale	6,8	3,983	_	
Unearned revenue	18	6,223	11,014	
Trade accounts payable		13,480	9,985	
Accrued liabilities	15	4,663	5,371	
Derivative liabilities current	14	582	414	
Lease Liability	7		21,945	
Due to Manager	3	_	51	
Total current liabilities		104,715	88,692	
Long-term debt, net	8	531,883	315,796	
Unearned revenue Long-term	18	3,536	7,989	
Derivative liabilities long-term	14	1,396	_	
Other liabilities		1,240	2,603	
Total liabilities		642,770	415,080	
COMMITMENTS AND CONTINGENCIES	11			
MEZZANINE EQUITY - Redeemable non-controlling interest	10	18,112	_	
SHAREHOLDERS' EQUITY:				
Common stock, \$0.001 par value; 200,000,000 authorized, 102,174,594				
and 121,640,839 issued and outstanding at December 31, 2020 and 2021,	9	102	122	
respectively Preferred stock, \$0.01 par value; 20,000,000 authorized, 2,297,504 and				
2,297,504 Series C Preferred Shares, 3,195,050 and 3,195,050 Series D	-			
Preferred Shares, issued and outstanding at December 31, 2020 and 2021,	9	55	55	
respectively				
Additional paid in capital		354,284	425,202	
Retained earnings		90,306	253,861	
Total shareholders' equity		444,747	679,240	
Total liabilities, mezzanine equity and shareholders' equity		1,105,629	1,094,320	

The accompanying notes are an integral part of these consolidated statements.

CONSOLIDATED STATEMENTS OF OPERATIONS

FOR THE YEARS ENDED December 31, 2019, 2020 AND 2021 (In thousands of U.S. Dollars, except for share and per share data)

		 Years Er	nded	December 31,		
	Notes	2019		2020		2021
REVENUES:						
Revenues	12	\$ 206,682	\$	206,035	\$	343,475
Commissions		(8,921)		(7,877)		(14,444)
Net revenues		 197,761	_	198,158	_	329,031
EXPENSES:						
Voyage expenses		(13,715)		(41,582)		(9,753)
Vessel operating expenses	13	(68,569)		(70,086)		(72,049)
Depreciation and amortization	4,7	(50,310)		(54,269)		(52,364)
General and administrative expenses						
- Management fee to related parties	3,17	(18,050)		(18,884)		(19,221)
- Company administration expenses	17	(2,589)		(2,618)		(3,277)
Early redelivery (cost)/income, net	20	(63)		_		7,470
Other operating expense		(414)		(241)		
Gain on sale of assets	19	_		_		11,579
Operating income		44,051		10,478		191,416
OTHER (EXPENSE)/INCOME:						
Interest expense	8	(26,815)		(21,233)		(14,719)
Other finance cost		(714)		(641)		(798)
Interest income		1,558		604		69
(Loss)/gain on derivatives	14	(121)		(1,303)		2,188
Foreign currency (loss)/gain		(76)		916		(910)
Amortization and write-off of deferred finance charges		(1,845)		(1,726)		(2,898)
Net income/(loss)		16,038		(12,905)		174,348
Less preferred dividend attributable		11 /00		11 500		11.064
to preferred shareholders		 11,498		11,500		11,064
Less Mezzanine equity measurement		199		908		(271)
Net income/(loss) available to common shareholders		\$ 4,341	\$	(25,313)	\$	163,555
Earnings/(loss) per share in U.S. Dollars, basic and diluted	22	\$ 0.04	\$	(0.25)	\$	1.44
Weighted average number of shares, basic and diluted		101,686,312		102.617.944		113,716,354

The accompanying notes are an integral part of these consolidated statements.

SAFE BULKERS, INC.

F5

SAFE BULKERS, INC.

CONSOLIDATED STATEMENTS OF SHAREHOLDERS' EQUITY FOR THE YEARS ENDED December 31, 2019, 2020 AND 2021 (In thousands of U.S. Dollars)

	C	Common Stock	Treasury Stock	Preferred Stock	Additional Paid in Capital	Retained Earnings	Total
Balance as of January 1, 2019	\$	103 \$	(737) \$	\$ 55	\$ 355,134	\$ 111,279	\$465,834
Net income			_			16,038	16,038
Issuance of common stock		4	_		6,596	_	6,600
Repurchase and cancellation of common stock		(2)	_	_	(4,151)	_	(4,153)
Cancellation of common treasury stock		(1)	737	—	(736)	—	—
Share based compensation		—	—	—	120	—	120
Mezzanine equity measurement		—	—	—	—	(199)	(199)
Preferred share dividends declared		—	—	—	—	(11,498)	(11,498)
Balance at December 31, 2019	\$	104	— \$	55	\$ 356,963	\$ 115,620	\$ 472,742
Net loss			_			(12,905)	(12,905)
Issuance of common stock		3	_	_	3,297	_	3,300
Repurchase and cancellation of pre- ferred treasury stock		_	_	_	(89)	_	(89)
Repurchase and cancellation of com- mon stock		(5)	—	_	(6,007)	_	(6,012)
Share based compensation		_	_	_	120	_	120
Mezzanine equity measurement		_	_	_	_	(908)	(908)
Preferred share dividends declared		—	—	_	_	(11,501)	(11,501)
Balance at December 31, 2020	\$	102 \$	— \$	55	\$ 354,284	\$ 90,306	\$ 444,747
Net income		_	_	_	_	174,348	174,348
Issuance of common stock		20	—	_	71,517	_	71,537
Offering expenses of "at-the-market" common stock equity offering		—	—	—	(719)	—	(719)
Share based compensation			—		120	—	120
Mezzanine equity measurement		_	—	_	_	271	271
Preferred share dividends declared			_		_	(11,064)	(11,064)
Balance at December 31, 2021	\$	122 \$	- \$	\$ 55	\$ 425,202	\$ 253,861	\$ 679,240

The accompanying notes are an integral part of these consolidated statements.

CONSOLIDATED STATEMENTS OF CASH FLOWS FOR THE YEARS ENDED DECEMBER 31, 2019, 2020 AND 2021

		December 31,	
	2019	2020	202
Cash Flows from Operating Activities:			
Net income/(loss)	16,038	(12,905)	174,348
Adjustments to reconcile net income/(loss) to net cash provided by operating activities:			
Depreciation and amortization	50,310	54,269	52,36
Gain on sale of assets	_	_	(11,579
Other non cash items	279	241	_
Amortization and write-off of deferred finance charges	1,845	1,726	2,89
Unrealized loss/(gain) on derivatives	121	1,704	(8,438
Unrealized foreign exchange (gain)/loss	(10)	(254)	7
Share based compensation	120	120	12
Change in:			
Accounts receivable	(4,217)	10,475	(3,198
Due from Manager	41	510	4
Inventories	(5,540)	(3,531)	3,90
Accrued revenue	476	(19)	(315
Prepaid expenses and other current assets	(1,448)	436	35
Due to Manager	(14)	(9)	5
Trade accounts payable	5,045	2,455	(3,988
Accrued liabilities	(2,892)	1,049	(829
Non current assets / Other liabilities	104	1,049	1,43
Unearned revenue		6,071	9,24
	(1,974)	-	
Net Cash Provided by Operating Activities	58,284	63,376	217,20
Cash Flows from Investing Activities: Vessel advances	(39,240)	(50,444)	(109,230
Proceeds from sale of assets	(39,240)	(30,444)	107,08
Increase in bank time deposits	(84,969)	(93,793)	(2,310
,	87,424		
Maturity of bank time deposits Net Cash (Used in)/Provided by Investing Activities		109,453	13,01
	(36,785)	(34,784)	8,55
Cash Flows from Financing Activities:	177 575	02 400	170.00
Proceeds from long-term debt	177,575	92,400	178,80
Principal payments of long-term debt	(151,335)	(81,995)	(434,746
Dividends paid	(11,495)	(11,497)	(11,198
Payment of deferred financing costs	(2,052)	(1,762)	(2,425
Finance lease payments			(9,786
Payment of common stock offering expenses		(338)	(38
Repurchase of common stock	(4,153)	(6,012)	-
Repurchase of preferred stock		(89)	-
Redemption of preferred stock			(17,70
Proceeds on issuance of common stock			71,53
Net Cash Provided by/(Used in) Financing Activities	8,540	(9,293)	(225,906
Net increase/(decrease) in cash, cash equivalents and restricted cash	30,039	19,299	(144
Effect of exchange rate changes on cash, cash equivalents and restricted cash	10	254	(794
Cash, cash equivalents and restricted cash at beginning of year	62,590	92,639	112,19
Cash, cash equivalents and restricted cash at end of year	92,639	112,192	111,25
Supplemental cash flow information:			
Cash paid for interest (excluding capitalized interest):	29,348	20,943	13,69

SAFE BULKERS, INC.

(In thousands of U.S. Dollars)

Annual Report

F7

		December 31,	
Non Cash Investing and Financing Activities:			
Unpaid financing fees	440	111	1,303
Part payment of vessel advances through issuance of common stock and pre- ferred stock	6,600	3,300	_
Unpaid dividend on preferred stock	128	134	_
Unpaid common stock offering expenses	—	56	_
Unpaid capital expenditure	5,611	964	1,482
Right of use asset recognized	—	—	32,107
Unpaid Lease liability on initial recognition	—	_	22,757
Reconciliation of Cash, Cash Equivalents and Restricted Cash:			
Cash and cash equivalents	78,938	90,038	101,004
Restricted cash – Current assets	_	3,400	_
Restricted cash – Non current assets	13,701	18,754	10,250
Cash, cash equivalents and restricted cash shown in the statement of cash flows	92,639	112,192	111,254

The accompanying notes are an integral part of these consolidated statements.

NOTES TO CONSOLIDATED FINANCIAL STATEMENTS

(In thousands of United States Dollars-except for share and per share data, unless otherwise stated)

1.Basis of Presentation and General Information

Safe Bulkers, Inc., ("Safe Bulkers") was formed on December 11, 2007, under the laws of the Republic of the Marshall Islands. Safe Bulkers' common stock trades on the New York Stock Exchange ("NYSE") under the symbol "SB."

Polys Hajioannou, by virtue of shares owned indirectly through various private entities, owns or controls 39.77% of our outstanding common stock and is the largest shareholder of Safe Bulkers and as a result has significant influence on the outcome of matters on which shareholders are entitled to vote, including the election of the entire board of directors and other significant corporate actions.

Since Safe Bulkers' initial public offering in 2008. Safe Bulkers has successfully completed five additional public common stock offerings, three preferred stock offerings and an ongoing "at-the-market" common stock equity offering program (the "ATM Program").

As of December 31, 2021, Safe Bulkers held 58 wholly owned companies (which are referred to herein as "Subsidiaries") which together owned and operated a fleet of 39 drybulk vessels and were scheduled to acquire nine additional newbuild vessels (the "Newbuilds").

Safe Bulkers and its Subsidiaries are collectively referred to in the notes to the consolidated financial statements as the "Company."

The Company's principal business is the ownership and operation of drybulk vessels. The Company's vessels operate worldwide, carrying drybulk cargo for the world's largest consumers of marine drybulk transportation services. Safety Management Overseas S.A., a company incorporated under the laws of the Republic of Panama ("Safety Management") and Safe Bulkers Management Limited, a company incorporated under the laws of the Republic of Cyprus ("Safe Bulkers Management," and, together with Safety Management, the "Managers," and either of them "the Manager"), related parties both controlled by Polys Hajioannou, provide technical, commercial and administrative management services to the Company.

The accompanying consolidated financial statements include the operations, assets and liabilities of the Company, and of its Subsidiaries listed below.

Subsidiary

Kerasies Shipping Corporation ("Kerasies")⁽¹⁾ Marathassa Shipping Corporation ("Marathassa")⁽¹⁾ Kyotofriendo One Shipping Corporation ("Kyotofriendo One")⁽²⁾⁽¹³⁾ Maxeikositessera Shipping Corporation ("Maxeikositessera")⁽²⁾ Glovertwo Shipping Corporation ("Glovertwo")⁽²⁾ Kyotofriendo Two Shipping Corporation ("Kyotofriendo Two")⁽²⁾⁽¹⁴⁾ Shikokutessera Shipping Inc. ("Shikokutessera")⁽²⁾ Shikokupente Shipping Inc. ("Shikokupente")⁽²⁾ Gloverfour Shipping Corporation ("Gloverfour")⁽²⁾ Shikokuokto Shipping Corporation ("Shikokuokto")⁽²⁾ Gloverfive Shipping Corporation ("Gloverfive")⁽²⁾ Gloversix Shipping Corporation ("Gloversix")⁽²⁾ Pemer Shipping Ltd. ("Pemer")⁽²⁾ Petra Shipping Ltd. ("Petra")⁽²⁾ Pelea Shipping Ltd. ("Pelea")⁽²⁾ Vassone Shipping Corporation ("Vassone")⁽²⁾ Youngone Shipping Corporation ("Youngone")⁽²⁾ Youngtwo Shipping Corporation ("Youngtwo")⁽²⁾ Pinewood Shipping Corporation ("Pinewood")⁽²⁾⁽⁵⁾ Marinouki Shipping Corporation ("Marinouki")⁽¹⁾ Soffive Shipping Corporation ("Soffive")⁽¹⁾ Vasstwo Shipping Corporation ("Vasstwo")⁽¹⁾ Eniaprohi Shipping Corporation ("Eniaprohi")⁽¹⁾ Eniadefhi Shipping Corporation ("Eniadefhi")(1) Maxdodeka Shipping Corporation ("Maxdodeka")⁽¹⁾ Pentakomo Shipping Corporation ("Pentakomo")⁽²⁾ Maxdekatria Shipping Corporation ("Maxdekatria")⁽¹⁾ Maxdeka Shipping Corporation ("Maxdeka")⁽²⁾

SAFE BULKERS, INC.

· · · · · · · · · · · · · · · · · · ·	_	
Vessel Name	Туре	Built
Katerina	Panamax	May 2004
Maritsa	Panamax	January 2005
Paraskevi 2	Panamax	April 2011
Efrossini	Panamax	February 2012
Zoe	Panamax	July 2013
Koulitsa 2	Panamax	February 2013
Kypros Land	Panamax	January 2014
Kypros Sea	Panamax	March 2014
Kypros Bravery	Panamax	January 2015
Kypros Sky	Panamax	March 2015
Kypros Loyalty	Panamax	June 2015
Kypros Spirit	Panamax	July 2016
Pedhoulas Merchant	Kamsarmax	March 2006
Pedhoulas Trader	Kamsarmax	May 2006
Pedhoulas Leader	Kamsarmax	March 2007
Pedhoulas Commander	Kamsarmax	May 2008
Pedhoulas Cherry	Kamsarmax	July 2015
Pedhoulas Rose	Kamsarmax	January 2017
Pedhoulas Cedrus	Kamsarmax	June 2018
Marina	Post-Panamax	January 2006
Sophia	Post-Panamax	June 2007
Xenia	Post-Panamax	August 2006
Eleni	Post-Panamax	November 2008
Martine	Post-Panamax	February 2009
Andreas K	Post-Panamax	September 2009
Agios Spyridonas	Post-Panamax	January 2010
Panayiota K	Post-Panamax	April 2010
Venus Heritage	Post-Panamax	December 2010

Subsidiary	Vessel Name	Туре	Built
Shikoku Friendship Shipping Company ("Shikoku") ⁽²⁾	Venus History	Post-Panamax	September 2011
Maxenteka Shipping Corporation ("Maxenteka") ⁽²⁾	Venus Horizon	Post-Panamax	February 2012
Armonikos Shipping Corporation ("Armonikos") ⁽²⁾⁽¹⁵⁾	Venus Harmony	Post-Panamax	November 2013
Shikokuepta Shipping Inc. ("Shikokuepta") ⁽²⁾	Troodos Sun	Post-Panamax	January 2016
Shikokuexi Shipping Inc. ("Shikokuexi") ⁽²⁾	Troodos Air	Post-Panamax	March 2016
Monagrouli Shipping Corporation ("Monagrouli") ⁽²⁾	Troodos Oak	Post-Panamax	April 2020
Maxpente Shipping Corporation ("Maxpente") ⁽¹⁾	Kanaris	Capesize	March 2010
Eptaprohi Shipping Corporation ("Eptaprohi") ⁽¹⁾	Pelopidas	Capesize	November 2011
Maxtessera Shipping Corporation ("Maxtessera") ⁽²⁾	Lake Despina	Capesize	January 2014
Shikokuennia Shipping Corporation ("Shikokuennia") ⁽²⁾	Mount Troodos	Capesize	November 2009
Metamou Shipping Corporation ("Metamou") ⁽²⁾⁽¹⁶⁾	Stelios Y	Capesize	March 2012
Staloudi Shipping Corporation ("Staloudi") ⁽¹⁾⁽¹⁷⁾	Maria	Capesize	January 2014
Agros Shipping Corporation ("Agros") ⁽²⁾⁽⁴⁾	TBN - H 1381	Kamsarmax	Q2 2022
Lofou Shipping Corporation ("Lofou") ⁽²⁾⁽⁴⁾	TBN -H 11013	Post-Panamax	Q3 2022
Gloverthree Shipping Corporation ("Gloverthree") ⁽²⁾⁽⁴⁾	TBN - H 11042	Post-Panamax	Q1 2023
Gloverseven Shipping Corporation ("Gloverseven") ⁽²⁾⁽⁴⁾	TBN - H 11043	Post-Panamax	Q2 2023
Shimafive Shipping Corporation ("Shimafive") ⁽²⁾⁽⁴⁾	TBN - H 11064	Kamsarmax	Q4 2023
Shimasix Shipping Corporation ("Shimasix") ⁽²⁾⁽⁴⁾	TBN - H 11065	Kamsarmax	Q1 2024
Shimaseven Shipping Corporation ("Shimaseven") ⁽²⁾⁽⁴⁾	TBN - H 11067	Kamsarmax	Q1 2024
Shimaeight Shipping Corporation ("Shimaeight") ⁽²⁾⁽⁴⁾	TBN - H 11081	Kamsarmax	Q4 2023
Yasudyo Shipping Corporation ("Yasudyo") ⁽²⁾⁽⁴⁾	TBN - H 1392	Kamsarmax	Q4 2023
Safe Bulkers Participations Plc. ⁽³⁾	—	—	—
Maxeikosipente Shipping Corporation	—	—	—
("Maxeikosipente") ⁽¹⁾	—	—	—
Maxeikosiepta Shipping Corporation ("Maxeikosiepta") ⁽¹⁾⁽⁶⁾	_	_	—
Marindou Shipping Corporation ("Marindou") ⁽¹⁾⁽¹⁰⁾	_	_	_
Maxeikosiexi Shipping Corporation ("Maxeikosiexi") ⁽¹⁾⁽¹¹⁾	_	_	_
Avstes Shipping Corporation ("Avstes") ⁽¹⁾⁽⁷⁾	_	—	_
Maxeikosi Shipping Corporation ("Maxeikosi") ⁽¹⁾⁽⁸⁾	_	_	_
Maxeikositria Shipping Corporation ("Maxeikositria") ⁽¹⁾⁽¹²⁾	_	_	_
Maxeikosiena Shipping Corporation ("Maxeikosiena") ⁽¹⁾⁽⁹⁾	_	—	_

(1) Incorporated under the laws of the Republic of Liberia.

(2) Incorporated under the laws of the Republic of the Marshall Islands.

(3) Incorporated under the laws of the Republic of Cyprus.

(4) Estimated completion date for newbuild vessels as of December 31, 2021.

(5) In July 2016, the Shipsales Contract relating to Hull No. 1552, initially contracted by Kyotofriendo Two, was novated to Pinewood. Under an agreement with an unaffiliated third party, upon delivery of the vessel, named Pedhoulas Cedrus, to Pinewood in June 2018, 100 shares of Series A Preferred Stock of Pinewood were issued to the unaffiliated third party for proceeds in the equivalent of \$16,875 at the time of issuance, which were used to finance part of the cost of such vessel. All Series A Preferred Stock were redeemed by Pinewood in February 2021.

(6) The Company owned the Panamax class vessel Paraskevi, built 2003, which was sold in January 2021 and delivered to her new owners in April 2021.

(7) The Company owned the Panamax class vessel Vassos, built 2004, which was sold in January 2021 and delivered to her new owners in May 2021.

(8) The Company owned the Kamsarmax class vessel Pedhoulas Builder, built 2012, which was sold in May 2021 and delivered to her new owners in June 2021

(9) The Company owned the Kamsarmax class vessel Pedhoulas Farmer, built 2012, which was sold in May 2021 and delivered to her new owners in September 2021.

(10) The Company owned the Panamax class vessel Maria, built 2003, which was sold in May 2021 and delivered to her new owners in September 2021.

(11) The Company owned the Panamax class vessel Koulitsa, built 2003, which was sold in June 2021 and delivered to her new owners in November 2021. (12) The Company owned the Kamsarmax class vessel Pedhoulas Fighter, built 2012, which was sold in September 2021 and delivered to her new owners in November 2021.

(13) Vessel acquired in March 2021.

(14) Vessel acquired in July 2021.

(15) Vessel acquired in October 2021.

(16) In July 2021, the Company entered into an agreement for the period bareboat charter of a 2012-built Japanese Capesize class vessel named Stelios Y.

which is accounted for as a finance lease. The vessel was delivered to the Company in November 2021. Refer to Note 7.

(17) The Company acquired the vessel as second-hand in February 2022. See subsequent events Note 23.

For the years ended December 31, 2019, 2020 and 2021 the following charterers individually accounted for more than 10% of the Company's revenues as follows:

	December 31,			
	2019	2020	2021	
Viterra B.V. (ex-Glencore Agriculture B.V.)	21.03 %	15.01 %	16.08 %	
Cargill International S.A.	— %	11.13 %	14.62 %	
Bunge S.A.	10.37 %	— %	— %	

Coronavirus Outbreak: On March 11, 2020, the World Health Organization declared the 2019 Novel Coronavirus (the "2019nCoV") outbreak a pandemic. In response to the outbreak, many countries, ports and organizations, including those where we conduct a large part of our operations, have implemented measures to combat the outbreak, such as guarantines and travel restrictions, which may continue to cause trade disruptions and volatility in the commodity markets. Although to date there has not been any significant effect on our operating activities due to 2019-nCoV other than the decrease in market rates in 2020, which have recovered in 2021 and increased crew cost, the extent to which a new wave of the 2019-nCoV will impact the Company's results of operations and financial condition will depend on future developments, which are uncertain and cannot be predicted. Accordingly, an estimate of the future impact cannot be made at this time.

2.Significant Accounting Policies

Principles of Consolidation: The accompanying consolidated financial statements have been prepared in accordance with accounting principles generally accepted in the United States of America ("U.S. GAAP") and include all accounts of the Company. All intercompany balances and transactions have been eliminated upon consolidation.

Use of Estimates: The preparation of the consolidated financial statements in conformity with U.S. GAAP requires management to make estimates and assumptions that affect the reported amounts of assets and liabilities, the disclosure of contingent assets and liabilities at the date of the consolidated financial statements and the reported amounts of revenues and expenses during the reporting period. Significant estimates may include recoverability of long lived assets, the valuation of amounts due from charterers, residual value of vessels and the useful life of vessels. Actual results may differ from these estimates.

Other Comprehensive Income/(Loss): The Company follows the accounting guidance relating to Statement of Comprehensive Income, which requires separate presentation of certain transactions that are recorded directly as components of shareholders' equity. The Company has no other comprehensive income/(loss) and accordingly comprehensive income/(loss) equals net income/(loss) for the periods presented.

Foreign Currency Translation: The reporting and functional currency of the Company is the U.S. dollar ("USD"). Transactions incurred in other currencies are translated into USD using the exchange rates in effect at the time of the transaction. On the balance sheet date, monetary assets and liabilities that are denominated in other currencies are translated into USD to reflect the end-of-period exchange rates. Resulting gains or losses from foreign currency transactions are recorded within foreign currency gain/(loss) in the accompanying consolidated statements of operations in the period in which they arise.

Cash and Cash Equivalents: Cash and cash equivalents consist of current, call, time deposits and certificates of deposit with original maturities of three months or less and which are not restricted for use or withdrawal.

Time Deposits: Time deposits are held with banks with original maturities longer than three months. In the event remaining maturities are shorter than 12 months, such deposits are classified as current assets; if original maturities are longer than 12 months, such deposits are classified as non-current assets.

Restricted Cash: Restricted cash represents minimum cash deposits or cash collateral deposits required to be maintained with certain banks under the Company's borrowing arrangements or in relation to bank guarantees issued on behalf of the Company. In the event that the obligation relating to such deposits is expected to be terminated within the next 12 months, these deposits are classified as current assets; otherwise they are classified as non-current assets.

Accounts Receivable: Accounts receivable reflect trade receivables from time or voyage charters and other receivables from operational activities, net of an allowance for doubtful accounts. On each balance sheet date, all potentially uncollectible accounts are assessed individually for purposes of determining the appropriate provision for doubtful accounts. No allowance for doubtful accounts was recorded for any of the periods presented.

Inventories: Inventories consist of bunkers and lubricants owned by the Company remaining on board the vessels at the end of each reporting period, which are stated at the lower of cost and net realizable value. Cost is determined using the first-in, firstout method. Inventories consist of \$8,346 and \$3,863 of bunkers and of \$3,690 and \$4,790 of lubricants as of December 31, 2020 and 2021, respectively.

Vessels, Net: Vessels are stated at their cost, which consists of the contracted purchase price and any direct material expenses incurred upon acquisition (including improvements, on-site supervision expenses and financing costs incurred during the construction period for vessels under construction, commissions paid, delivery expenses and other expenditures to prepare the vessel for her initial voyage), less accumulated depreciation and impairment, if any. Certain subsequent expenditures for conversions, major improvements and regulatory requirements are also capitalized if it is determined that they appreciably extend the life, increase the earning capacity or improve the efficiency or safety of the vessels. Vessels' Depreciation: Depreciation is computed using the straight-line method over the estimated useful life of the vessels, after

considering the estimated residual value. The Company estimates the useful life of its vessels to be 25 years from the date of initial delivery from the shipyard. Second-hand vessels are depreciated from the date they become available for use through their remaining estimated useful life.

Accounting for Special Survey and Drydocking Costs: Special survey and drydocking costs are expensed in the period incurred and are included in vessel operating expenses in the accompanying consolidated statements of operations.

Repairs and Maintenance: Repair and maintenance expenses, including overhauling and underwater inspection expenses, are expensed when incurred and are included in vessel operating expenses in the accompanying consolidated statements of operations.

Impairment of Vessels: The Company follows the Accounting Standards Codification ("ASC") Subtopic 360-10, "Property, Plant and Equipment" ("ASC 360-10"), which requires impairment losses to be recorded on long-lived assets used in operations when indicators of impairment are present and the undiscounted cash flows estimated to be generated by those assets are less than their carrying amounts. If indicators of impairment are present, the Company performs an analysis of the anticipated undiscounted future net cash flows of the related long-lived vessels. Various factors including anticipated future charter rates, estimated scrap values, future drydocking costs and estimated voyage and vessel operating costs are included in this analysis. If the carrying value of the related vessel exceeds the undiscounted cash flows, the carrying value is reduced to its estimated fair value and the difference is recorded as an impairment loss in the consolidated statements of operations.

Assets Held for Sale: The Company may dispose of certain of its vessels when suitable opportunities occur, including prior to the end of their useful lives. The Company classifies assets as being held for sale when the following criteria are met: (i) management is committed to sell the asset; (ii) the asset is available for immediate sale in its present condition; (iii) an active program to locate a buyer and other actions required to complete the plan to sell the asset have been initiated; (iv) the sale of the asset is probable, and transfer of the asset is expected to qualify for recognition as a completed sale within one year; (v) the asset is being actively marketed for sale at a price that is reasonable in relation to its current fair value; and (vi) actions required to complete the plan indicate that it is unlikely that significant changes to the plan will be made or that the plan will be withdrawn.

Long-lived assets classified as held for sale are measured at the lower of their carrying amount or fair value less the cost to sell the asset. These assets are no longer depreciated once they meet the criteria of being held for sale.

Right-of-Use Asset - Finance Leases: The Company assesses whether a contract is, or contains, a lease, at inception of the contract. A right-of-use asset and a corresponding lease liability is recognized with respect to all lease arrangements in which the Company is the lessee, except for short-term leases (defined as leases with a lease term of 12 months or less). For these leases, the lease payments are recognized as an operating expense on a straight-line basis over the term of the lease. The Company does not have any significant operating leases.

A lease is classified as a finance lease when the lease meets any of the following criteria at lease commencement a)the lease transfers ownership of the underlying asset to the lessee by the end of the lease term, b) the lease grants the lessee an option to purchase the underlying asset that the lessee is reasonably certain to exercise c) the lease term is for the major part of the remaining economic life of the underlying asset, d) the present value of the sum of the lease payments and any residual value guaranteed by the lessee that is not already reflected in the lease payments equals or exceeds substantially all of the fair value of the underlying asset or e) the underlying asset is of such a specialized nature that it is expected to have no alternative use to the lessor at the end of the lease term. When none of these criteria are met, the lease is classified as an operating lease.

Finance leases are accounted for as the acquisition of a finance right-of-use asset and the incurrence of an obligation by the lessee. At the commencement date of the finance lease, a lessee initially measures the lease liability at the present value, using the discount rate determined on the commencement of the lease payments to be made over the lease term. Subsequently, the lease liability is increased by the interest on the lease liability and decreased by the lease payments during the period. The interest on the lease liability is determined in each period during the lease term as the amount that produces a constant periodic discount rate on the remaining balance of the liability, taking into consideration the reassessment requirements.

A lessee initially measures the finance right-of-use asset at cost which consists of: the amount of the initial measurement of the lease liability; any lease payments made to the lessor at or before the commencement date, less any lease incentives received; and any initial direct costs incurred by the lessee. Subsequently, the finance right-of-use asset is measured at cost less any accumulated amortization and any accumulated impairment losses, taking into consideration the reassessment requirements. The finance right-of-use asset is amortized on a straight-line basis from the commencement date to the end of the useful life of the finance right-of-use asset where the lease transfers ownership of the underlying asset to the lessee or the lessee is reasonably certain to exercise an option to purchase the underlying asset.

Deferred Financing Costs: Financing fees incurred for obtaining new loans and credit facilities are deferred and amortized over the term of the respective loan or credit facility using the effective interest rate method. The unamortized deferred financing costs are presented as a direct deduction from the carrying amount of the related loan and credit facility in the consolidated balance sheet. Deferred financing costs relating to undrawn facilities are presented under non-current assets in the consolidated balance sheet. Any unamortized balance of costs relating to loans repaid or refinanced is expensed in the period in which the repayment or refinancing is made, subject to the guidance regarding Debt Extinguishment. Any unamortized balance of costs related to credit facilities repaid and terminated is expensed in the same period. Any unamortized balance of costs relating to the credit facilities refinanced is deferred and amortized over the term of the respective refinanced credit facility in the period in which the refinancing occurs, subject to the provisions of the accounting guidance relating to changes in Line-of-Credit or Revolving-Debt Arrangements.

Derivative Instruments: The Company may enter into foreign exchange forward contracts, interest rate derivatives, bunker fuel price derivatives and forward freight contracts to create economic hedges for its exposure to foreign currency movement, interest rates of its loan obligations, bunker fuel consumed by its vessels and freight rates relating to the fluctuation of the vessel charter markets and on certain other obligations. When such derivatives do not gualify for hedge accounting the Company records these financial instruments in the consolidated balance sheet at their fair value as either a derivative asset or a liability, and recognizes the fair value changes thereto in the consolidated statements of operations. When the derivatives do qualify for hedge accounting, depending upon the nature of the hedge, changes in fair value of the derivatives are either offset against the fair value of assets, liabilities or firm commitments through income, or recognized in other comprehensive income/(loss) (effective portion) until the hedged item is recognized in the consolidated statements of operations. For the years ended December 31, 2019, December 31, 2020 and December 31, 2021, no derivatives were accounted for as accounting hedges.

Financial Instruments:

- Level 1: Quoted market prices in active markets for identical assets or liabilities.
- Level 3: Unobservable inputs that are not corroborated by market data.

Treasury stock: The Company records the repurchase of its shares at cost based on the settlement dates of repurchase transactions. These shares are classified as treasury stock, as a reduction to shareholders' equity. Treasury shares are included in authorized and issued shares but excluded from outstanding shares.

Accounting for Revenues and Related Expenses: The Company generates its revenues from charterers for the charter hire of its vessels. Vessels are chartered under time charter or infrequently under voyage contracts.

A time charter is a contract for the use of a vessel for a specific period of time and a specified daily fixed charter hire rate, or a rate linked to either the Baltic Exchange Panamax Index ("BPI") or to the Baltic Exchange Capesize Index ("BCI"). The charter hire is generally payable in advance. The Company's time charter agreements are classified as operating leases pursuant to Accounting Standards Codification ("ASC") 842 - Leases, because (i) the vessel is an identifiable asset, (ii) the Company does not have substantive substitution rights and (iii) the charterer has the right to control the use of the vessel, during the term of the contract, and derives the economic benefits from such use. Time charter revenue is recognized when a charter agreement exists, the vessel is made available to the charterer and collection of the related revenue is reasonably assured. Time charter revenues are recognized as earned on a straight-line basis over the term of the charter as service is provided. Revenues from time charter may also include ballast bonus, which is an amount paid by the charterer for repositioning the vessel at the charterer's disposal (delivery point), which is recognized as revenue over the term of the charter, and other miscellaneous revenues from vessel operations. Time charter hire is typically payable 15 or 30 days in advance as determined in the charter party agreement. On implementation of ASC 842 on January 1, 2019, the Company elected to apply a package of practical expedients under ASC 842, which allowed the Company not to reassess (i) whether any existing contracts, on the date of adoption, contained a lease, (ii) lease classification of existing leases classified as operating leases in accordance with ASC 840 and (iii) initial direct costs for any existing leases. ASC 842 also provides a practical expedient to lessors by class of underlying asset, to not separate non-lease components from the associated lease component when the following criteria are met: (i) the timing and pattern of transfer for the lease component is the same as those for the non-lease component associated with that lease component and (ii) the lease component, if accounted for separately, would be classified as an operating lease. The Company, making use of this practical expedient for lessors, has elected not to separate the lease and non-lease components included in the time charter revenue but rather to recognize operating lease revenue as a combined single lease component for all time charter contracts as the related lease component, the hire of a vessel, and non-lease component, the fees for operating and maintaining the vessel, have the same timing and pattern of transfer (both the lease and non-lease components are earned by passage of time) and the predominant component is the lease.

Expenses relating to the Company's time charters are vessel operating expenses and certain voyage expenses, which are paid by the Company and recognized as incurred. Vessel operating expenses that are paid by the Company include costs for crewing, insurance, lubricants, spare parts, provisions, stores, repairs, maintenance, statutory and classification expense, drydocking, intermediate and special surveys and other minor miscellaneous expenses. Voyage expenses which are also recognized as incurred by the Company include costs for draft surveys, hold cleaning, postage, extra war risk insurance and other minor miscellaneous expenses related to the voyage. Voyage expenses relating to bunkers consumption during the ballast period are considered contract fulfillment costs and are capitalized and amortized over the term of the charter when they meet the following criteria according to ASC 340-40-25-5: (i) the costs relate directly to a contract or to an anticipated contract that the entity can specifically identify, (ii) the costs generate or enhance resources of the entity that will be used in satisfying, or in continuing to satisfy, performance obligations in the future and (iii) the costs are expected to be recovered. Under a time charter, the charterer is responsible for paying the cost of bunkers and other voyage expenses (e.g., port expenses, agents' fees, canal dues, extra war risks insurance and any other expenses related to the cargo). Certain voyage expenses paid by the Company such as extra war risk insurance may be recovered from the charterer; such amounts recovered are recorded as Other Income within Revenues.

(a) Interest rate risk: The Company's interest rates and long-term loan repayment terms are described in Note 8. The Company manages its interest rate risk by entering into interest rate derivative instruments which are described in Note 14. (b) Concentration of credit risk: Financial instruments, which potentially subject the Company to significant concentrations of credit risk, consist principally of trade accounts receivable, cash and cash equivalents, time deposits and derivative instruments. The Company limits its credit risk with accounts receivable by performing ongoing credit evaluations of its customers' financial condition and generally does not require collateral for its trade accounts receivable as charter hire is usually collected in advance. The Company places its cash and cash equivalents, time deposits and other investments with high credit quality financial institutions. The Company performs periodic evaluations of the relative credit standing of financial institutions it transacts with. The Company may be exposed to credit risk in the event of non-performance by its counterparties to derivative instruments; however, the Company limits its exposure by transacting with counterparties with high credit ratings. (c) Fair value measurement: In accordance with the requirements of accounting guidance relating to Fair Value Measurement, the Company classifies and discloses assets and liabilities carried at fair value in one of the following three categories:

Level 2: Observable market-based inputs or unobservable inputs that are corroborated by market data.

F13

Annual Report

21

Vessels are also chartered under voyage charters, where a contract is made for the use of a vessel under which the Company is paid freight on the basis of moving cargo from a loading port to a discharge port. The Company accounts for a voyage charter when all the following criteria are met: (i) the parties to the contract have approved the contract in the form of a written charter agreement or fixture recap and are committed to perform their respective obligations, (ii) the Company can identify each party's rights regarding the services to be transferred, (iii) the Company can identify the payment terms for the services to be transferred, (iv) the charter agreement has commercial substance (that is, the risk, timing, or amount of the future cash flows is expected to change as a result of the contract) and (v) it is probable that the Company will collect substantially all of the consideration to which it will be entitled in exchange for the services that will be transferred to the charterer. The voyage contracts are considered service contracts which fall under the provisions of ASC 606 because the Company as the ship-owner retains the control over the operations of the vessel such as directing the routes taken or the vessel speed. In a voyage charter contract, the performance obligations begin to be satisfied once the vessel begins loading the cargo. The Company determined that its voyage charters consist of a single performance obligation which is met evenly as the voyage progresses and hence, the voyage revenues are recognized on a straight line basis over the duration of the voyage from commencement of the loading to completion of discharge. Probable losses on voyages are provided for in full at the time such losses can be estimated. Related expenses are operating expenses, bunkers and voyage expenses and are all paid for by the Company. Costs incurred prior to loading which are directly related to the voyage, primarily bunkers, may be deferred, as they represent setup costs, if they meet certain conditions, and are amortized on a straight-line basis as the related performance obligations are satisfied over the duration of the voyage from load port to discharge port. Such deferred costs are presented in prepaid expenses and other current assets on the Consolidated Balance Sheets. Costs incurred during the voyage are expensed as incurred.

Voyage hire is typically paid partially upon initiation of the voyage and partially upon completion of the performance obligation. During the years ended December 31, 2019, December 31, 2020 and December 31, 2021, there have been two instances in 2020 and three instances in 2021, where a vessel was employed under a voyage charter. One of the voyage charters that begun during the year ended December 31, 2020 ended in the same period, while the remaining voyage charter ended after December 31, 2020. All voyages charters during the year ended December 31, 2021, begun and ended in the same period.

Unearned revenue includes: (i) cash received prior to the balance sheet date relating to services to be rendered after the balance sheet date and (ii) deferred revenue resulting from straight-line revenue recognition in respect of charter agreements that provide for varying charter rates. Accrued revenue results from straight-line revenue recognition in respect of charter agreements that provide for varying charter rates.

Commissions (address and brokerage), regardless of charter type, are always paid by the Company, are deferred and amortized over the related charter period and are presented as a separate line item in revenues to arrive at net revenues in the accompanying consolidated statements of operations.

Taxes: Entities within the group that are incorporated under the laws of either the Republic of Liberia or the Republic of the Marshall Islands or the Republic of Cyprus are not subject to Liberian or Marshall Islands or Cyprus income taxes. However, each vessel-owning Subsidiary is subject to registration and tonnage taxes under the laws of the Republic of Cyprus or the Republic of the Marshall Islands depending on where each Company's vessel is registered. As of January 1, 2013, each vessel managed in Greece is subject to tonnage tax, under the laws of the Republic of Greece. These registration and tonnage taxes are recorded within Vessel operating expenses in the accompanying consolidated statements of operations and none are considered income taxes.

For our 2019 and 2020 taxable years, we were exempt from U.S federal tax on our U.S. source gross shipping income.

Dividends: Dividends are recorded in the period in which they are declared by the Company's board of directors.

Earnings/(Loss) Per Share: The computation of basic earnings/(loss) per share is based on the weighted average number of common stock outstanding during the year and includes the shares issuable to the audit committee chairman and the independent directors at the end of each year for services rendered. The computation of basic earnings/(loss) per share is calculated after deducting the preferred stock dividends paid and accrued (including any deemed dividend) from net income/(loss) divided by the weighted average number of shares.

Segment Reporting: The Company reports financial information and evaluates its operations by total charter revenue and not by the type of vessel or vessel employment for its customers. The Company's vessels have similar operating and economic characteristics. As a result, the board of directors of the Company, the chief operating decision makers, review operating results solely by revenue per day and operating results of the fleet, and thus the Company has determined that it operates under one reportable segment. Furthermore, when the Company charters a vessel to a charterer, the charterer is free to trade the vessel worldwide and, as a result, the disclosure of geographic information is impracticable.

Recent Accounting Pronouncements:

Reference Rate Reform: In March 2020, the Financial Accounting Standards Board issued ASU No. 2020-04, "Reference Rate Reform (Topic 848): Facilitation of the Effects of Reference Rate Reform on Financial Reporting ("ASU 2020-04")." ASU 2020-04 provides temporary optional expedients and exceptions to the guidance in U.S. GAAP on contract modifications and hedge accounting to ease the financial reporting burdens related to the expected market transition from the London Interbank Offered Rate (LIBOR) and other interbank offered rates to alternative reference rates. In January 2021, the FASB issued Accounting Standard Update ("ASU") 2021-01 (Topic 848), which amends and clarifies the existing accounting standard issued in March 2020 ("ASU") 2020-04 for Reference Rate Reform. Reference rates such as LIBOR, are widely used in a broad range of financial instruments and other agreements. The ASU permits entities to elect certain optional expedients and exceptions when accounting for derivative contracts and certain hedging relationships affected by changes in the interest rates used for discounting cash flows, for computing variation margin settlements, and for calculating price alignment interest in connection with reference rate reform activities under way in global financial markets (the "discounting transition"). The ASU 2020-04 is effective for adoption at any time between March 12, 2020 and December 31, 2022,

for all entities and the ASU 2021-01 is effective for all entities as of January 7, 2021 through December 31, 2022. As of December 31, 2021, the Company has not made any contract modifications to replace the reference rate in any of its agreements and has not yet evaluated the effects of this standard on its consolidated financial position, results of operations, and cash flows.

21

3.Transactions with Related Parties

A. The Managers

The Company enters from time to time into management agreements with the Managers for the provision of executive officers and management services to vessel-owning Subsidiaries. Pursuant to the management agreements, the vessel-owning Subsidiaries enter into separate ship management agreements with either one of the Managers under which chartering, operations, technical and accounting services are provided to the vessels. Pursuant to the management agreements, the Subsidiaries that have entered into agreements to acquire newbuild vessels are required to enter into supervision agreements with either one of the Managers. The Managers under these agreements receive fees (the "Fees"), comprised of ship management fees (the "Ship Management Fees"), supervision fees (the "Supervision Fees") and sale and purchase commissions (the "Commissions"). The Managers are both related parties that are controlled by Polys Hajioannou.

On May 29, 2018, following the expiration of the old management agreements, Safe Bulkers signed new management agreements with the Managers (the "Management Agreements"). The Management Agreements had an initial term of three years expiring on May 28, 2021 and could be extended for two additional terms of three years each. The fees provided by the Management Agreements were fixed until May 29, 2021 and could be adjusted for a subsequent term of three years each time on May 29, 2021 and May 29, 2024 upon mutual agreement with the Managers. On May 29, 2021, the Company and the Managers agreed to extend the term of the Management Agreements until May 28, 2024.

In accordance with the Management Agreements, the Managers receive:

- upon successful completion of the sea trials of each newbuild.
- the relevant purchaser. No commissions are charged on sale and lease back transactions.

The Ship Management Fees are recorded in Management Fees to Related Parties within General and Administrative Expenses (refer to Note 17). The Commissions on purchase of newbuilds or second-hand vessels and the Supervision Fees are recorded initially in Advances for vessels (refer to Note 5). The Commissions on sale are recorded in Gain or Loss on sale of assets, as the case may be.

Amounts due from/to the Manager under the management agreements were \$48 receivable as of December 31, 2020 and \$51 payable as of December 31, 2021.

The Fees charged by our Managers comprised the following:

	Year Ended December 31,				
	2019		2020		2021
Ship Management Fees	\$ 18,050	\$	18,884	\$	19,221
Supervision Fees	275		275		550
Commissions	—		330		1,689

B. Credit Facilities and Interest Rate Swap Facility

During 2020, Lofou entered into a credit facility (refer to Note 8) with a financial institution for an amount up to \$20,000, which will be available for drawing in 2022 upon delivery to Lofou of the newbuild vessel that will secure such credit facility. The Company agreed with the same financial institution to the increase of the available amount by \$10,000 and to the extension of the tenor by up to two years of an existing revolving credit facility that had been signed in 2019 for an original amount of \$20,000.

During 2020, the Company entered into an interest rate swap facility with the same financial institution, for a notional amount of up to \$80,000. One of the independent members of the board of directors of the Company currently serves as the Chief Executive Officer of this financial institution. The transactions were evaluated and approved by the board of directors of the Company excluding that independent member of the board of directors of the Company.

During 2021, Eptaprohi, Soffive, Marinouki, Marathassa, Kerasies, Pemer and Petra entered into a credit facility (refer to Note 8) with a financial institution for an amount up to \$70,000, secured by the vessels owned by the respective subsidiaries. One of the independent members of the board of directors of the Company currently serves as the Chief Executive Officer of this financial institution. The transaction was evaluated and approved by the board of directors of the Company excluding that independent member of the board of directors of the Company.

C. Principal Executive Office Lease

The Company leases office space from a company controlled by Polys Hajioannou, at Apt. D11, Les Acanthes, 6, Avenue des Citronniers, MC98000 Monaco, where our principal executive office is established. The office space lease contract is for the period

~ Ship Management Fees comprised of a daily ship management fee of €875 per vessel, payable monthly in arrears to the respective Manager and an annual ship management fee of €3,500,000 payable guarterly in arrears to only one of the Managers. For the three year period from May 29, 2018 to May 28, 2021 the annual ship management fee was €3,000,000. ~ Supervision Fees of \$550 with respect to each newbuild for the services rendered by one of the Managers under the supervision agreement of which 50% is payable upon the signing of the relevant supervision agreement, and 50% is payable

Commissions equal to 1.00% calculated on the price set forth in the memorandum of agreement or other sale and purchase newbuild contract, or any other vessel bought or sold by the Company, payable upon final delivery of such vessel to until February 2023 with an annual lease payment in the amount of EUR 63,000 equivalent to \$71 as of December 31, 2021, and is recorded in "General and administrative expenses" in the Consolidated Statements of Operations.

D. Bond issuance

In February 2022, Safe Bulkers Participations successfully completed a public offer in Greece of €100,000,000 of an unsecured bond (the "Bond"), that was admitted for trading on the Athens Exchange under the ticker symbol SBB1 (refer to Note 23). One of the independent members of the board of directors of the Company currently serves as the Chief Executive Officer of the financial institution that was the adviser and one of the lead underwriters in the public offer of the Bond. The transaction was evaluated and approved by the board of directors of the Company excluding that independent member of the board of directors of the Company.

4.Vessels. Net

Vessels, net are comprised of the following:

	Vessel Cost	Accumulated Depreciation	Net Book Value
Balance, January 1, 2020	\$ 1,312,076	\$ (367,370)	\$ 944,706
Transfer from Advances for vessels	59,265	—	59,265
Transfer to Assets held for sale	(13,881)	6,343	(7,538)
Depreciation	_	(54,269)	(54,269)
Balance, December 31, 2020	\$ 1,357,460	\$ (415,296)	\$ 942,164
Transfer from Advances for vessels	62,336	_	62,336
Vessels sale	(152,174)	64,207	(87,967)
Depreciation	_	(52,142)	(52,142)
Balance, December 31, 2021	\$ 1,267,622	\$ (403,231)	\$ 864,391

Transfer from Advances for vessels represents advances paid for vessels under construction and vessels acquisitions which were delivered to the Company, completed vessel improvements in respect of ballast water treatment systems ("BWTS") and sulfur oxide exhaust gas cleaning systems ("Scrubbers"), and vessel improvements in respect of second-hand vessels acquired and comprised:

- ~ During the year ended December 31, 2020: Delivery to the Company of Troodos Oak and BWTS and Scrubbers retrofitting on several vessels; and
- ~ During the year ended December 31, 2021: Delivery to the Company of the vessels Paraskevi 2, Koulitsa 2, Venus Harmony and BWTS and vessel improvements on several vessels.

Transfer to Assets held for sale during the year ended December 31, 2020 relates to the vessel Paraskevi; refer to Note 6 below. Vessels sale represents the carrying value of vessels sold during the year ended December 31, 2021 and it relates to the sale of the vessels Paraskevi, Vassos, Pedhoulas Builder, Maria, Pedhoulas Farmer, Koulitsa and Pedhoulas Fighter, which were sold during

2021 taking advantage of the significant market improvement. No vessels were sold during the year ended December 31, 2020. Consistent with prior practices, we reviewed all our vessels for impairment and none were found to be impaired at December 31, 2020 and December 31, 2021.

As of December 31, 2021, 23 vessels owned by the Company with a carrying value of \$502,615 had first priority mortgages registered as security for certain of the Company's loans and credit facilities, while title of ownership is held by the relevant lender for another 11 vessels with a carrying value of \$274,565 to secure the relevant sale and lease back financing transactions. See further Note 8.

5.Advances for Vessels

Advances for vessels are comprised of the following:

Balance, January 1, 2020	\$ 19,294
Additions for advances, including capitalized expenses and interest	49,097
Transferred to vessel cost (refer to Note 4)	(59,265)
Balance, December 31, 2020	9,126
Additions for advances, including capitalized expenses and interest	109,694
Transferred to vessel cost (refer to Note 4)	(62,336)
Balance, December 31, 2021	\$ 56,484

Advances paid for vessels represent advances paid for vessel acquisitions, vessels under construction and vessel improvements and comprise payments of instalments that were due to the respective shipvard or third-party sellers, capitalized interest, certain capitalized expenses and expenditures for major improvements and regulatory compliance. During the years ended December 31, 2020 and December 31, 2021, such payments were made for the following vessels:

~ During the year ended December 31, 2020: advances for Troodos Oak, Hull 1381, Hull 11013, BWTS and Scrubbers retrofitting and improvements for several vessels; and

6. Assets Held for Sale

Assets held for sale of \$8,057 as of December 31, 2020, represent the carrying value of the vessel Paraskevi of \$7,538 plus the value of bunkers and lubricants onboard on the same date. A Memorandum of Agreement ("MoA") was entered into with an unrelated third party on January 21, 2021, for her sale at a price of \$7,300, which was consummated in April 2021 on delivery of the vessel to her new buyers. The independent brokers' valuation of the vessel Paraskevi as of December 31, 2020, was \$8,000 and hence there was no impairment indicator. The Company, in the context of its plan to gradually renew its fleet by selling certain of its older vessels, in November 2020, determined to dispose of this vessel and commenced seeking interested buyers. At that time, the Company concluded that the vessel met all the criteria for an asset held for sale classification, and ceased her depreciation.

There were no assets held for sale as of December 31, 2021

7. Right-of-use asset/Lease Liability

In July 2021, Metamou entered into a 12 month period bareboat charter with the owners of the vessel Stelios Y. The charter included an option for Metamou to purchase the vessel at the end of the bareboat charter period, which Metamou has exercised. The vessel was delivered to Metamou in November 2021. Pursuant to the charter, Metamou paid to the owners an advance of \$9,000 as security for its correct fulfillment and a daily charter hire of \$14,500 is payable from lease commencement until the end of the lease period. At the end of the bareboat charter, Metamou will pay an additional \$18,000, whereupon ownership of the vessel will pass to Metamou. In view of the transfer of the ownership at the end of the bareboat charter, the Company has accounted for this transaction as a finance lease.

Right-of-use asset in the amount of \$31,938 as of December 31, 2021 represents the advance payments and the initial direct costs paid for the vessel Stelios Y and the present value of the future lease payments due under this bareboat charter entered for the vessel during the year ended December 31, 2021, amounting to \$32,160 net of amortization of \$222.

Lease liability in the amount of \$21,945 as of December 31, 2021, represents the outstanding balance of the present value of the future lease payments under the above mentioned bareboat charter. The Company determined that the bareboat charter does not contain an implicit borrowing rate. Therefore, the discount rate that was used for the recognition of this lease was the estimated annual incremental borrowing rate for this type of asset which was estimated at 2.69%. The lease liability is scheduled to expire in November 2022, as remaining lease term of the bareboat charter as of December 31, 2021 is 0.9 years.

The table below presents the components of the Company's finance lease expense for the year ended December 31, 2021 and 2020:

December 31,			
Description	Location in Statement of Operations	2020	2021
Finance lease cost:			
Amortization of Right-of-use asset	Depreciation and amortization	\$ —	\$ 222
Interest on Lease liability	Interest expense	—	73
Total		\$ —	\$ 295
Maturity of the Company's finance lease liabi	lity as of December 31, 2021 was as follows:		
To December 31, 2022			\$ 22,408
Total undiscounted lease payments			22,408
Less: imputed interest			(463)
Corruing value of loose lisbility			21.045

	1,			
Description	Location in Statement of Operations	2020		2021
Finance lease cost:				
Amortization of Right-of-use asset	Depreciation and amortization	\$ —		\$ 222
Interest on Lease liability	Interest expense	—		73
Total		\$ —		\$ 295
Maturity of the Company's finance lease liabili	ty as of December 31, 2021 was as follows:		ć	
				22 408
Total undiscounted lease payments			\$	22,408 22,408
Total undiscounted lease payments Less: imputed interest			Ş	,

8. Long Term Debt

Long term debt is comprised of the following borrowings:

		December 31,			
Borrower	Commencement	Maturity	2020	2021	
Maxeikosiepta	December 2018	February 2021	4,000	—	
Maxtessera	November 2018	April 2021	22,000	—	
Avstes	June 2019	April 2021	5,985	_	
Maxeikosi	September 2017	May 2021	10,893	_	
Safe Bulkers	April 2019	June 2021	8,000	_	
Petra	November 2018	June 2021	6,135	_	
Pemer	November 2018	June 2021	6,135	_	
Maxeikosiexi	September 2015	June 2021	4,432	_	

~ During the year ended December 31, 2021: advances for Hull 1381, Hull 11013, Hull 11042, Hull 11043, Hull 11064, Hull 11065, Hull 11067, Hull 11081, Hull 1392, Paraskevi 2, Koulitsa 2, and Venus Harmony and BWTS and Scrubbers

· · · · · · · · · · · · · · · · · · ·		December 31,		
Marathacca	Sontombor 2015		4.820	
Marathassa Marinauki	September 2015	June 2021	4,820	
Marinouki	September 2015	June 2021	7,263	
Kerasies	September 2015	June 2021	5,097	
Soffive	September 2015	June 2021	7,853	
Eptaprohi	September 2015	June 2021	37,053	
Shikokuepta	February 2016	August 2021	17,150	
Safe Bulkers	November 2014	September 2021	79,758	
Maxeikositria	September 2017	November 2021	10,893	
Maxpente	September 2017	November 2021	16,100	
Maxeikositessera	September 2017	November 2021	11,310	
Maxenteka	September 2017	November 2021	13,536	
Safe Bulkers	November 2018	November 2021	22,250	
Shikokupente - Shikokuennia - Pemer - Petra	July 2019	December 2021	8,510	
Shikokupente	August 2018	December 2021	12,927	
Shikokuennia	October 2018	December 2021	14,385	
Pelea - Vasstwo - Eniaprohi - Vassone	December 2018	December 2024	43,250	26,250
Eptaprohi - Soffive - Marinouki - Marathassa - Kerasies - Pemer - Petra	June 2021	June 2026	_	21,375
Safe Bulkers	September 2021	September 2026		28,500
Safe Bulkers	December 2021	December 2026	—	50,000
Monagrouli	April 2020	April 2027	25,520	23,760
Sub Total Credit facility			405,255	149,885
Eptaprohi - Soffive - Marinouki - Marathassa -	June 2021	June 2026	_	10,000
Kerasies - Pemer - Petra				,
Safe Bulkers	December 2019	June 2021	29,000	
Sub Total Revolving credit facility			29,000	10,000
Maxeikosiena	September 2015	August 2021	18,058	
Youngtwo	January 2017	December 2021	21,203	
Maxdeka	November 2019	August 2025	19,076	17,063
Shikoku	November 2019	August 2025	20,066	17,948
Shikokutessera	November 2019	August 2025	19,502	17,478
Glovertwo	November 2019	August 2025	18,344	16,412
Pentakomo	January 2020	January 2026	14,500	12,500
Maxdekatria	January 2020	January 2026	14,500	12,500
Maxtessera	April 2021	October 2026		28,117
Shikokuokto	December 2019	December 2027	18,000	16,000
Gloversix	December 2019	December 2027	18,720	16,640
Pinewood	February 2021	February 2031	_	22,567
Shikokuepta	August 2021	August 2031		23,167
Sub Total Sale and leaseback financing Total			181,969 616,224	200,392 360,277
Current portion of long-term debt			77,284	41,202
Liability directly associated with assets held for sale			4,000	_
Long-term debt			534,940	319,075
Total debt			616,224	360,277
Current portion of deferred financing costs			1,500	1,290
Deferred financing costs directly associated with assets held for sale			1,500	
			2 057	2 2 2 2 0
Deferred financing costs non-current			3,057	3,279
			3,057 4,574 616,224	3,279 4,569 360,277

Less: Total deferred financing costs
Total debt, net of deferred financing costs
Less: Current portion of long-term debt, net of current portion of deferred financing costs
Less: Liability directly associated with assets held for sale
Long-term debt, net of deferred financing costs, non-current

Sale and leaseback financing represents financing obtained from concluding an agreement to sell the vessel and then lease her back under a bareboat charter for a pre-determined period with either an obligation or an option to purchase (that is reasonably certain, at inception, will be exercised) the vessel back at the end of the respective charter period or an option to purchase the respective vessel during the charter period at predetermined purchase prices. Transactions which involve a purchase obligation (or a purchase option that is reasonably certain, at inception, that will be exercised) are treated as a failed sale and hence represent merely a financing arrangement. The above table includes eleven such facilities outstanding as of December 31, 2021, whereby the relevant vessels were formerly owned by our respective subsidiaries and ownership will revert back to the Company on settlement of the outstanding amounts. Details of these facilities are as follows:

Each of Shikokutessera, Maxdeka, Shikoku and Glovertwo entered into a sale and leaseback agreement in November 2019, with third party companies, subsidiaries of a financial institution, regarding the respective vessel owned by the relevant subsidiary. The proceeds from each of these agreements were used to fully prepay the amount outstanding under previous credit facilities secured by the respective vessels and for general corporate purposes. Under these agreements, the respective vessel was sold and leased back on a bareboat charter basis, in the case of the vessel owned by Shikokutessera for a period of 8 years, and in the case of the other three vessels for seven and a half years. Each respective bareboat charter. The sale and leaseback agreements include onerous provisions for the relevant subsidiaries in the event that such options are not exercised. The Company has verbally committed to exercise this purchase option for all four vessels. In view of this commitment and the onerous provisions if the options are not exercised, the Company has assessed that these transactions be recorded as financing transactions.

Each of Shikokuokto and Gloversix entered into a sale and leaseback agreement in December 2019, with third party companies, subsidiaries of a financial institution, regarding the respective vessel owned by the relevant subsidiary. The proceeds from each of these agreements were used to fully prepay the amount outstanding under previous credit facilities secured by the respective vessels and for general corporate purposes. Under these agreements, each vessel was sold and leased back on a bareboat charter basis for a period of 8 years, with a purchase obligation at the end of the 8th year. Furthermore, each respective subsidiary holds an option to purchase back its respective vessel after the third year of the bareboat charter, at predetermined purchase prices. In view of the obligation of the subsidiaries to purchase the respective vessels at the end of the bareboat charter, the Company has assessed that these transactions be recorded as financing transactions.

Each of Pentakomo and Maxdekatria entered into a sale and leaseback agreement in January 2020, with third party companies, subsidiaries of a financial institution, regarding the respective vessel owned by the relevant subsidiary. The proceeds from each of these agreements were used to fully prepay the amount outstanding under previous credit facilities secured by the respective vessels and for general corporate purposes. Under these agreements, each vessel was sold and leased back on a bareboat charter basis for a period of 6 years, with a purchase obligation at the end of the 6th year. Furthermore, each respective subsidiary holds an option to purchase back its respective vessel after the third year of the bareboat charter, at predetermined purchase prices. In view of the obligation of the subsidiaries to purchase the respective vessels at the end of the bareboat charter, the Company has assessed that these transactions be recorded as financing transactions.

Pinewood entered into a sale and leaseback agreement in January 2021, consummated in February 2021, with an unrelated third party, regarding the vessel owned by Pinewood. The proceeds were used for the redemption of all issued and outstanding shares of Pinewood's series A cumulative redeemable perpetual preferred stock that had been previously issued to a third party investor and for general corporate purposes. Under the agreement, the vessel was sold and leased back on a bareboat charter basis for a period of 10 years, with a purchase obligation at the end of the 10th year. Furthermore, Pinewood holds an option to purchase back the vessel after the third year of the bareboat charter, at predetermined purchase prices. In view of the obligation of Pinewood to purchase the vessel at the end of the bareboat charter, the Company has assessed that this transaction be recorded as financing transaction.

Maxtessera entered into a sale and leaseback agreement in March 2021, consummated in April 2021, with a third party company, subsidiary of a financial institution, regarding the vessel owned by Maxtessera. The proceeds from this agreement were used to fully prepay the amount outstanding under a previous credit facility secured by the vessel and for general corporate purposes. Under this agreement, the vessel was sold and leased back on a bareboat charter basis for a period of 7 years. Maxtessera holds an option to purchase back its vessel five years and six months after the commencement of the bareboat charter. The sale and leaseback agreement includes onerous provisions for the subsidiary in the event that such option is not exercised. The Company has verbally committed to exercise this purchase option. In view of this commitment and the onerous provisions where the option was not exercised, the Company has assessed that this transaction be recorded as a financing transaction.

Shikokuepta entered into a sale and leaseback agreement in July 2021, consummated in August 2021, with an unrelated third party, regarding the vessel owned by Shikokuepta. The proceeds were used for general corporate purposes. Under the agreement,

December 31	,	
	4,574	4,569
	611,650	355,708
	75,784	39,912
	3,983	
	531,883	315,796

21

the vessel was sold and leased back on a bareboat charter basis for a period of 10 years, with a purchase obligation at the end of the 10th year. Furthermore, Shikokuepta holds an option to purchase back the vessel after the third year of the bareboat charter, at predetermined purchase prices. In view of the obligation of Shikokuepta to purchase the vessel at the end of the bareboat charter, the Company has assessed that this transaction be recorded as financing transaction.

Two other similar facilities were fully repaid during the year ended December 31, 2021. Each of Maxeikosiena and Youngtwo had entered into a sale and leaseback agreement in 2015 and 2017, respectively, with third party companies, subsidiaries of a financial institution, regarding the respective vessel owned by the relevant subsidiary. The proceeds from the agreement entered by Maxeikosiena were used to fully prepay the amount outstanding under a previous credit facility secured by the respective vessel, and the proceeds from the agreement entered into by Youngtwo were used for general corporate purposes. Under these agreements, each vessel was sold and leased back on a bareboat charter basis for a period of 10 years, with a purchase obligation at the end of the 10th year. Furthermore, each subsidiary held an option to purchase back the respective vessel after the second year of the bareboat charter, at annual intervals and predetermined purchase prices. In view of the obligation of the subsidiaries to purchase the respective vessels at the end of the bareboat charter, the Company had assessed that these transactions be recorded as financing transactions. Both Maxeikosiena and Youngtwo exercised the options and bought back the vessels during the year ended December 31.2021.

During 2020, Agros entered into a sale and leaseback agreement, with an unrelated third party for \$26,200, regarding the newbuild vessel Agros has agreed to acquire. The transaction will be consummated in 2022 upon delivery of the vessel to Agros. Under the agreement, the vessel will be sold and leased back on a bareboat charter basis for a period of 10 years, with a purchase obligation at the end of the 10th year. Furthermore, Agros holds an option to purchase back the vessel after the third year of the bareboat charter, at predetermined purchase prices. In view of the obligation of Agros to purchase the vessel at the end of the bareboat charter, the Company has assessed that this transaction be recorded as a financing transaction.

During 2018, Pelea, Vasstwo, Eniaprohi and Vassone entered into a credit facility with a financial institution for \$47,750, secured by the vessels owned by them. The credit facility was drawn down in two tranches, a tranche of \$23,075 drawn down in 2018 and a second tranche of \$24,675 drawn down in 2019.

During 2020, Monagrouli entered into a credit facility with a financial institution for \$26,400, regarding the newbuild vessel Monagrouli had agreed to acquire. The credit facility was drawn down in 2020 upon the delivery of the newbuild vessel.

During 2020, Lofou entered into a credit facility with a financial institution for \$20,000, regarding the newbuild vessel Lofou has agreed to acquire. The facility will be available for drawing upon delivery of the vessel to Lofou, which is expected in the third guarter of 2022. At the same time Safe Bulkers agreed with the same financial institution to the increase of the availability under its existing revolving credit facility from \$20,000 to \$30,000 and the extension of its maturity from December 2023 to December 2025. As of December 31, 2021 no amount was outstanding and an amount of \$30,000 was available for drawdown under this revolving credit facility.

In June 2021, Safe Bulkers entered into a credit facility of \$70,000, with the same financial institution secured by the vessels owned by Eptaprohi, Soffive, Marinouki, Marathassa, Kerasies, Pemer and Petra, comprising a term loan tranche of \$30,000 and a reducing revolving credit facility tranche providing for a draw down capacity of up to \$40,000. The proceeds from the credit facility partially refinanced loan facilities of \$64,345 secured by eight vessels, seven of which secure the new credit facility, and one that was owned by Maxeikosiexi remained debt free. As of December 31, 2021 an amount of \$10,000 was outstanding and an amount of \$27,700 was available for drawdown under the reducing revolving credit facility tranche.

In September 2021, Safe Bulkers amended one of its credit facilities and agreed to a new structure for a credit facility of \$60,000 secured by the vessels owned by Eniadefhi, Maxdodeka, Gloverfour, Gloverfive and Youngone, comprising a term loan tranche of \$30,000 and a reducing revolving credit facility tranche providing for a draw down capacity of up to \$30,000. The proceeds from the credit facility were used to partially refinance loan facilities with the same financial institution of an outstanding term loan tranche of \$71,139 and a revolving credit facility tranche with a drawdown capacity of \$7,000, secured by six vessels. Five of those vessels secured the new credit facility, and the vessel owned by Shikokuexi remained debt free. As of December 31, 2021 no amount was outstanding and an amount of \$30,000 was available for drawdown under the reducing revolving credit facility tranche.

In December 2021, Safe Bulkers entered into a credit facility of \$100,000 secured by the vessels owned by Youngtwo, Shikokupente, Maxeikositessera, Maxenteka, Maxpente and Shikokuennia, comprising a term loan tranche of \$50,000 and a reducing revolving credit facility tranche providing for a draw down capacity of up to \$50,000. The proceeds were used to refinance loan facilities in the amount of \$50,000 secured by five of these vessels, and the repurchase of the vessel owned by Youngtwo under a sale and leaseback agreement. As of December 31, 2021 no amount was outstanding and an amount of \$50,000 was available for drawdown under the reducing revolving credit facility tranche.

Our credit and loan facilities bear interest at LIBOR plus a margin, except for a portion of each of Shikokutessera, Maxdeka, Shikoku, Glovertwo and Maxtessera loan facilities. A portion of each of the Shikokutessera, Maxdeka, Shikoku, Glovertwo and Maxtessera loan facilities are deemed to incur interest at a fixed rate calculated so that the initial facility amount be amortized to maturity down to the purchase option price of each vessel.

Our loans and credit facilities are generally repayable by monthly or quarterly principal instalments and a balloon payment due on maturity. The fair value of debt outstanding on December 31, 2021 amounted to \$362,427 when valuing the Shikokutessera, Maxdeka, Shikoku, Glovertwo and Maxtessera loan facilities on the basis of the deemed equivalent fixed rate, as applicable on December 31, 2021, which are considered to be Level 2 items in accordance with the fair value hierarchy.

In addition to the Agros and Lofou financings noted above, which will be available upon delivery of the respective vessels, as of December 31, 2021, a total amount of \$137,700 was available for drawdown under the revolving credit facility and reducing revolving credit facility tranches. The estimated minimum annual principal payments required to be made after December 31, 2021, based on the loan and credit facility agreements as amended, are as follows:

21

To December 31,	
2022	\$ 41,202
2023	41,574
2024	71,654
2025	76,019
2026	76,254
2027 and thereafter	53,574
Total	\$ 360,277

Total interest incurred on long-term debt for the years ended December 31, 2019, December 31, 2020 and December 31, 2021 amounted to \$26,929, \$21,417 and \$14,776, respectively, which includes interest capitalized of \$114, \$184 and \$57 for the years ended December 31, 2019, December 31, 2020 and December 31, 2021, respectively. The average interest rate (including the margin) for all bank loan and credit facilities during the years December 31, 2019, December 31, 2020 and December 31, 2021 was 4.624% p.a., 3.382% p.a. and 2.642% p.a., respectively.

Our loan and credit facilities were secured as follows:

- back finance arrangements;
- ~ First priority assignment of all insurances and earnings of the relevant vessels;
- ~ With respect to the Safe Bulkers revolving credit facility of \$30,000, second priority mortgages and second priority as-Pemer and Petra, and
- ~ Guarantee from Safe Bulkers in respect of facilities entered into by the Subsidiaries.

The loan and credit facility agreements contain debt covenants including restrictions as to changes in management and ownership of the vessels, entering into certain long-term charters, additional indebtedness and mortgaging of vessels without the respective lender's prior consent, minimum vessel insurance cover ratio requirements, as well as minimum fair vessel value ratio to outstanding loan principal requirements (the "Minimum Value Covenant"). The Minimum Value Covenant must not fall below 105%, 115%, 120% or 135% as the case may be. The borrowers are permitted to pay dividends to their owners as long as no event of default under the respective loan has occurred or has not been remedied or would occur as a result of the payment of such dividends.

Certain of the loan and credit facility agreements require the respective borrowers to maintain at all times a minimum balance in each vessel operating account, from \$200 to \$500.

The Safe Bulkers facilities and the corporate guarantees of the Company include the following financial covenants: ~ total consolidated liabilities divided by total consolidated assets (based on the market value of all vessels owned or leased on a finance lease taking into account their employment, and the book value of all other assets), must not exceed 85%

- (the "Consolidated Leverage Covenant");
- ~ total consolidated assets (based on the market value of all vessels owned or leased on a finance lease taking into ac-\$150,000 (the "Net Worth Covenant"):
- ~ the ratio of EBITDA over consolidated interest expense must not be less than 2.0:1, on a trailing 12 months' basis (the "EBITDA Covenant");
- ~ a minimum of 30% or 35%, as per the relevant agreement, of its voting and ownership rights shall remain directly or indi-
- payment of such dividends.

The Minimum Value Covenant, Consolidated Leverage Covenant, EBITDA Covenant, Net Worth Covenant and Control Covenant do not apply to the Pinewood and Shikokuepta financing agreements. The EBITDA Covenant does not apply to the Shikokuokto, Gloversix, Pentakomo and Maxdekatria financing agreements and to the Monagrouli Ioan facility. The Minimum Value Covenant does not apply to the Maxdeka, Shikoku, Shikokutessera, Glovertwo and Maxtessera financing agreements. As of December 31, 2021, the Company was in compliance with all debt covenants in effect, with respect to its loans and credit facilities.

9. Share Capital

As of December 31, 2020 and December 31, 2021, the Company had 200,000,000 shares of authorized common stock of \$0.001 par value, of which 102,174,594 and 121,640,839 were issued and outstanding respectively.

~ First priority mortgages over the vessels owned by the Company or title of ownership for the vessels under sale and lease

signment of all insurances and earnings of the vessels owned by Eptaprohi, Soffive, Marinouki, Marathassa, Kerasies,

count their employment, and the book value of all other assets) less its total consolidated liabilities must not be less than

rectly beneficially owned by the Hajioannou family for the duration of the relevant credit facilities and in the case of one facility Polys Hajioannou beneficially holds a minimum of 20% of the voting and ownership rights (the "Control Covenant"); and ~ payment of dividends is subject to no event of default having occurred and be continuing or would occur as a result of the



Each outstanding share of common stock entitles the holder to one vote on all matters submitted to a vote of shareholders. Subject to preferences that may be applicable to any outstanding shares of preferred stock, holders of shares of common stock are entitled to receive ratably all dividends, if any, declared by the Company's board of directors out of funds legally available for dividends. Upon the Company's dissolution or liquidation or the sale of all or substantially all of the Company's assets, after payment in full of all amounts required to be paid to creditors and to the holders of preferred stock having liquidation preferences, if any, the holders of the common stock will be entitled to receive pro rata the remaining assets available for distribution. Holders of common stock do not have conversion, redemption or preemptive rights to subscribe to any of the Company's securities. All outstanding shares of common stock are fully paid and non-assessable. The rights, preferences and privileges of holders of common stock are subject to the rights of the holders of any shares of preferred stock which may be issued. The Company's common stock is not subject to any sinking fund provisions and no holder of any shares will be required to make additional contributions of capital with respect to the Company's shares in the future. There are no provisions in the Company's articles of incorporation or bylaws discriminating against a shareholder because of his or her ownership of a particular number of shares.

As of December 31, 2020 and December 31, 2021, the Company had 20,000,000 shares of authorized preferred stock of \$0.01 par value, of which 2,297,504 and 2,297,504 Series C Cumulative Redeemable Perpetual Preferred Shares (the "Series C Preferred Shares"), respectively, and 3, 195,050 and 3, 195,050 Series D Cumulative Redeemable Perpetual Preferred Shares (the "Series D Preferred Shares" and, together with the Series C Preferred Shares, the "Preferred Shares"), respectively, were issued and outstanding, respectively. In addition, 1,000,000 shares have been designated Series A Participating Preferred Stock in connection with our adoption of a shareholder rights plan.

Holders of Preferred Shares have no voting rights other than the ability (voting together as a class with all other classes or series of preferred stock upon which like voting rights have been conferred and are exercisable, including all of the Preferred Shares), subject to certain exceptions, to elect one director if dividends for six guarterly dividend periods (whether or not consecutive) payable on the Company's Preferred Shares are in arrears and certain other limited protective voting rights. The Company's Preferred Shares are subordinate to all of existing and future indebtedness.

Common stock

In November 2019, and April 2020 the Company issued to an unaffiliated third party 3,963,964, and 2,951,699 shares of common stock to pay the second and fourth instalment of \$6,600, and \$3,300, respectively, of the purchase price of the Troodos Oak.

In December 2019, the Company implemented a new program for the repurchase of an amount of up to 1,500,000 shares of its common stock. In March 2020, the Company terminated the program, having repurchased and canceled an amount of 1,500,000 shares of common stock during the first guarter of 2020.

In March 2020, the Company implemented a new program for the repurchase of an amount of up to 2,000,000 shares of its common stock, which was expanded for an additional 2.000.000 shares of its common stock. In June 2020, the Company terminated the program, having repurchased and canceled an amount of 3,624,283 shares of common stock.

In August 2020, the Company filed a prospectus supplement with the Securities and Exchange Commission, under which it may offer and sell shares of its common stock from time to time up to aggregate net offering proceeds of \$23,500 through an "atthe-market" equity offering program (the "ATM Program"). In May 2021, the Company filed an addendum to the August 2020 prospectus supplement and increased its net offering proceeds to \$100,000. As of December 31, 2021, the Company had offered to sell and had sold 19,417,280 shares and had received aggregate net offering proceeds of \$71,537 under the ATM Program. As of March 18, 2022, the Company had not offered to sell and had not sold any additional common shares under the ATM Program.

Pursuant to arrangements approved by the Company's shareholders and the nominating and compensation committee, effective July 1, 2008, in respect of the audit committee chairman and effective January 1, 2010, in respect of the other independent directors of the Company, every guarter the audit committee chairman receives the equivalent of \$15 and the other independent directors each receive the equivalent of \$7.50, all payable in arrears in the form of newly issued Company common stock as part compensation for services rendered as audit committee chairman and independent directors, respectively. The number of shares to be issued is determined based on the closing price of the Company's common stock on the last trading day prior to the end of each quarter in which services were provided and the shares are issued as soon as practicable following the end of the quarter. During the years ended December 31, 2019, December 31, 2020 and December 31, 2021, 36,937 shares, 48,079 shares and 24,483 shares, respectively, were issued to the audit committee chairman and 36,937 shares, 48,079 shares and 24,482 shares, respectively, were issued in aggregate to the two other independent directors of the Company.

Preferred stock

In May 2014, the Company successfully completed a public offering, whereby 2,300,000 shares of Series C Preferred shares were issued and sold at a price of \$25.00 per share. The net proceeds of the public offering and the private placement were \$55,504, net of underwriting discount of \$1,744 and offering expenses of \$252. The Series C Preferred Shares were issued for cash and pay cumulative quarterly dividends at a rate of 8% per annum from their date of issuance, i.e. \$2.00 per preferred share. The declaration of such dividend is subject to the discretion of the Company's board of directors. At any time on or after May 31, 2019, the Series C Preferred Shares may be redeemed, at the option of the Company, in whole or in part at a redemption price of \$25.00 per share plus unpaid dividends. The Series C Preferred Shares are not convertible into common stock and are not redeemable at the option of the holder.

In June 2014, the Company successfully completed a public offering, whereby 3,200,000 shares of Series D Preferred Shares were issued and sold at a price of \$25.00 per share. The net proceeds of the public offering and the private placement were \$77,420 net of underwriting discount of \$2,369 and offering expenses of \$211. The Series D Preferred Shares were issued for cash and pay cumulative quarterly dividends at a rate of 8% per annum from their date of issuance, i.e., \$2.00 per preferred

In March 2020, the Company implemented a program for the repurchase of up to 100,000 Series C Preferred Shares and up to 100,000 Series D Preferred Shares on the open market. Under the statement of designation of the respective series of preferred shares, any such shares repurchased by the Company were canceled. As of December 31, 2021, 2,496 Series C Preferred Shares and 4,950 Series D Preferred Shares had been repurchased and canceled under this repurchase program.

The payment due upon liquidation to holders of any series of the Company's preferred shares is fixed at the redemption preference of \$25.00 per share plus accumulated and unpaid dividends to the date of liquidation. The liquidation price of the Series C Preferred Shares and Series D Preferred Shares as of December 31, 2021 was \$58,242 and \$80,995, respectively.

10. Mezzanine equity

Mezzanine equity represents the USD equivalent of 100 shares of Series A Cumulative Redeemable Perpetual Preferred Stock (the "Series A Preferred Shares") of our subsidiary Pinewood issued in June 2018 to an unaffiliated third party investor (the "Investor") in the amount of JPY1,854,900,000 plus accrued dividend. These shares were issued as partial payment for the cost of the vessel Pedhoulas Cedrus owned by Pinewood. The Investor was entitled to a dividend of 2.95% p.a. from these shares. As of December 31, 2020, the USD equivalent amounted to \$17,978, plus accrued dividend of \$134. In February 2021, Pinewood, after giving due notification, exercised its option and redeemed all Series A Preferred Shares, paying at the time to the Investor a liquidation price of JPY1,854,900,000, equivalent to \$17,707 and accumulated dividends of JPY8,395,328 equiva-

lent to \$79 up to the date of liquidation.

11.Commitments and Contingencies

(a) Capital expenditure commitments relating to our vessels and vessels under construction are as follows:

Year Ended December 31,	Due to Shipyards/Sellers	Due to Manager	Other Commitments	Total
2022	\$ 56,684	\$ 1,691	\$ 311 \$	\$ 58,686
2023	137,150	4,421	—	141,571
2024	46,200	1,210	—	47,410
Total	240,034	7,322	311	247,667

Other commitments represent contracted costs related to the purchase of BWTS and Scrubbers to be installed on certain of the fleet vessels.

(b) Other contingent liabilities

The Company and its Subsidiaries have not been involved in any legal proceedings, that may have, or have had, a significant effect on their business, financial position, results of operations or liquidity, nor is the Company aware of any proceedings that are pending or threatened that may have a significant effect on its business, financial position, results of operations or liquidity. From time to time various claims, suits and complaints, including those involving government regulations and product liability, arise in the ordinary course of the shipping business. In addition, losses may arise from disputes with charterers, agents, shipyards, insurance providers and other claims relating to the operation of the Company's vessels. Management is not aware of any material claims or contingent liabilities which should be disclosed, or for which a provision should be established in the accompanying consolidated financial statements.

The Company accrues for the cost of environmental liabilities when management becomes aware that a liability is probable and is able to reasonably estimate the probable exposure. Management is not aware of any such claims or contingent liabilities which should be disclosed, or for which a provision should be established in the accompanying consolidated financial statements. A maximum of \$1,000,000 of the liabilities associated with the individual vessel actions, mainly for sea pollution, is covered by P&I Club insurance.

12.Revenues

Revenues are comprised of the following:



The Company generates its revenues from time charters or infrequently under voyage contracts.

share. The declaration of such dividend is subject to the discretion of the Company's board of directors. At any time on or after

Y	'ear		
2019		2020	2021
202,400	\$	198,382	\$ 328,905
—		2,603	5,578
4,282		5,050	8,992
206,682		206,035	343,475

-23

Time charter agreements may have renewal options for one to 12 months. The time charter party generally provides typical warranties regarding the speed and the performance of the vessel as well as some owner protective restrictions such that the vessel is sent only to safe ports by the charterer, subject always to compliance with applicable sanction laws, and carry only lawful and non-hazardous cargo. The Company typically enters into time charters ranging from one month to five years and in isolated cases on longer terms depending on market conditions. The charterer has the full discretion over the ports visited, shipping routes and vessel speed, subject only to the owner protective restrictions discussed above.

Vessels may also be chartered under voyage charters, where a contract is made for the use of a vessel under which the Company is paid freight on the basis of moving cargo from a loading port to a discharge port. A significant portion of the voyage hire is typically paid upon initiation of the voyage and the remainder upon completion of the performance obligation.

During the years ended December 31, 2019, 2020 and 2021, the Company generated revenue from its time charters of \$202,400, \$198,382 and \$328,905, respectively. Scrubber fitted vessels are able to earn a premium attributable to the use of the scrubbers installed on board the vessels, to reduce the sulfur content of fuels due to new legislation effective January 1, 2020. This premium can be fixed as part of the daily charter rate or can vary based on actual consumption, such variable consideration amounted to \$16,331 and \$13,710 and is included in time charter revenue for the year ended December 31, 2020 and December 31, 2021, respectively.

As of December 31, 2021, the time charters under which the Company vessels were employed had remaining term ranging from less than one month to fifteen months based on the minimum duration of the contracts, excluding nine vessels, two of which were employed under time charters for an original duration of three years, six of which were employed under time charters for an original duration of three years, six of which were employed under time charters for an original duration of three years for a period of twenty years, with a remaining tenor ranging between 2 to 10 years.

As of December 31, 2021, no vessel was employed under a voyage charter. As of December 31, 2020, one of the voyage charters that began during the year was in progress and ended after December 31, 2020, and one voyage charter entered in December 2020, had not initiated the performance obligation, i.e., the relevant vessel had not arrived at the loading port. As of December 31, 2020, contract assets representing voyage costs of \$38, incurred between the contract date and the date of the vessel's arrival at the loading port were included in prepaid expenses and other current assets which were expensed in 2021. As of December 31, 2020, the aggregate amount of the transaction price allocated to the remaining performance obligation was \$222, all of which had been collected as of December 31, 2020, and the entity recognized this revenue over the time of the voyage until its completion in the first quarter of 2021.

13.Vessel Operating Expenses

Vessel operating expenses are comprised of the following:

	Year Ended December 31,					
		2019		2020		2021
Crew wages and related costs	\$	33,655	\$	34,364	\$	36,821
Insurance		3,409		3,380		3,601
Repairs, maintenance and drydocking costs		8,922		10,097		8,797
Spares, stores and provisions		14,776		14,921		15,473
Lubricants		4,565		4,059		3,846
Taxes		608		642		690
Miscellaneous		2,634		2,623		2,821
Total	\$	68,569	\$	70,086	\$	72,049

14.Fair Value of Financial Instruments and Derivatives Instruments

Cash and cash equivalents and restricted cash and interest rate, bunker price and freight derivatives are recorded at fair value. The carrying values of the current financial assets and current financial liabilities are reasonable estimates of their fair value due to the short-term nature of these financial instruments. Cash and cash equivalents and restricted cash are considered Level 1 items as they represent liquid assets with short-term maturities. The fair values of the variable interest long-term debt approximate the recorded values, due to their variable interest rates. The fair value of the fixed interest long-term debt is estimated using prevailing market rates as of the period end. The Company believes the terms of its loans are similar to those that could be procured as of December 31, 2021. The fair value of the long-term debt is disclosed in Note 8.

Derivative instruments

Interest rate swaps:

The Company from time to time enters into interest rate derivative contracts to manage interest costs and risk associated with changing interest rates with respect to its variable interest loans and credit facilities. Details of interest rate swap transactions entered into as of December 31, 2021 are presented in the table below:

				Notion	al amount
Counterparty (1)	Inception	Expiry	Fixed Rate	December 31, 2020	December 31, 2021
SHIKOKUPENTE (2)	August 3, 2020	August 1, 2023	0.2750 %	12,927	—
SHIKOKUENNIA (2)	July 20, 2020	October 20, 2023	0.3500 %	14,385	_
MAXPENTE	September 21, 2020	August 27, 2024	0.3220 %	10,150	_
MAXENTEKA	September 21, 2020	August 27, 2024	0.3220 %	9,500	_
MAXEIKOSITESSERA	September 21, 2020	August 27, 2024	0.3220 %	7,350	_
SAFE BULKERS	March 4, 2020	September 30, 2024	0.9900 %	10,000	10,000
SAFE BULKERS	March 4, 2020	September 30, 2024	0.9000 %	10,000	10,000
SAFE BULKERS	March 9, 2020	September 30, 2024	0.8000 %	10,000	10,000
SAFE BULKERS	March 10, 2020	September 30, 2024	0.6500 %	20,000	20,000
SAFE BULKERS (2)	March 30, 2020	September 30, 2024	0.6000 %	10,000	10,000
SAFE BULKERS	May 5, 2020	May 5, 2025	0.4000 %	10,000	10,000
SAFE BULKERS	July 10, 2020	May 5, 2025	0.4000 %	10,000	10,000
SAFE BULKERS	July 10, 2020	May 5, 2025	0.3800 %	10,000	10,000
SAFE BULKERS	July 14, 2020	May 5, 2025	0.3800 %	10,000	10,000
SAFE BULKERS	June 4, 2020	June 4, 2025	0.5000 %	10,000	10,000
SAFE BULKERS	June 11, 2020	June 11, 2025	0.4500 %	10,000	10,000
SAFE BULKERS	June 15, 2020	June 15, 2025	0.4000 %	10,000	10,000
SAFE BULKERS	June 30, 2020	June 30, 2025	0.4250 %	10,000	10,000
SAFE BULKERS	July 1, 2020	July 1, 2025	0.3800 %	10,000	10,000
SAFE BULKERS	July 9, 2020	July 9, 2025	0.3600 %	10,000	10,000
SAFE BULKERS	July 16, 2020	July 16, 2025	0.3500 %	10,000	10,000
SAFE BULKERS	July 30, 2020	July 30, 2025	0.3300 %	10,000	10,000
SAFE BULKERS	August 3, 2020	August 3, 2025	0.3700 %	10,000	10,000
SAFE BULKERS	February 22, 2021	December 31, 2025	0.7450 %	_	30,000
SAFE BULKERS	May 10, 2021	May 11, 2026	0.9500 %	_	50,000
SAFE BULKERS	July 21, 2021	July 21, 2026	0.8290 %		10,000
SAFE BULKERS	July 22, 2021	July 22, 2026	0.7700 %		20,000
Total				244,312	\$ 300,000

(1) Under all above swap transactions, the counterparty bank effects quarterly floating-rate payments to the Company for the relevant amount based on the three-month USD LIBOR, and the Company effects quarterly payments to the bank on the relevant amount at the respective fixed rates.
 (2) The notional amounts of the above transactions are reduced during the term of the swap transactions based on the expected principal outstanding under the respective facility.

Foreign Exchange Forward Contracts

The Company from time to time may also enter into foreign exchange forward contracts to create economic hedges for its exposure to currency exchange risk on payments relating to capital expenditure obligations or for trading purposes. Foreign exchange forward contracts are agreements entered into with a bank to exchange, at a specified future date, currencies of different countries at a specific rate. As of December 31, 2020, the Company had one outstanding derivative instrument relating to currency exchange contracts for JPY500 million or \$4,800, entered into in November 2020 with maturity in January 2021. As of December 31, 2021 there were no outstanding derivative instruments relating to currency exchange contracts.

Bunker Price Swaps:

During the year ended December 31, 2020, the Company entered into one bunker fuel contract, for the period January 2020 to December 2020 and for 12,000 tonnes per annum or 1,000 tonnes per month, to buy the spread differential between the price per ton of the 0.5% and 3.5% sulfur content fuel respectively, and into five bunker fuel contracts, three for an aggregate of 36,000 tonnes per annum or for each contract 1,000 tonnes per month for the period January 2021 to December 2021 and two for an aggregate of 24,000 tonnes per annum or for each contract 1,000 tonnes per month for the period January 2022 to December 2022, to sell the spread differential between the price per ton of the 0.5% and 3.5% sulfur content fuel respectively, with the objective of reducing the risk arising from lower spread differential, which affects the additional revenue from the operation of Scrubbers in scrubber-fitted vessels.

During the year ended December 31, 2021, the Company entered into one bunker fuel contract for 12,000 tonnes per annum or 1,000 tonnes per month for the period January 2022 to December 2022 to sell the spread differential between the price per ton of the 0.5% and 3.5% sulfur content fuel respectively.

_	2	1



Forward Freight Agreements ("FFAs"):

During the years ended December 31, 2020 and December 31, 2021, the Company entered into a certain number of FFA on the Panamax index maturing in 2021 and 2022 with the objective of reducing the risk arising from the volatility in the vessel charter rates. The Company's interest rate agreements, foreign exchange forward contracts, bunker fuel contracts and FFA do not qualify for hedge accounting. The Company determines the fair market value of such derivative contracts at the end of every period and accordingly records the resulting unrealized loss/gain during the period in the consolidated statement of operations.

Information on the location and amounts of derivative fair values in the consolidated balance sheets and derivative gains/losses in the consolidated statements of operations are shown below:

Derivatives not designated as hedging instruments

		Asset Derivatives Fair Values			Liability Derivatives Fair Values		
Type of Contract	Balance sheet location	December 31, 2020		December 31, 2021	December 31, 2020	December 31, 2021	
Foreign Currency	Derivative assets / Current assets	\$ 99	\$	_	\$ —	\$ —	
Bunker Fuel	Derivative assets/ Current assets	—		9	_	—	
Forward Freight	Derivative assets/ Current assets	—		1,139	_	—	
Interest Rate	Derivative assets / Non-current assets	54		5,879	_	_	
Bunker Fuel	Derivative liabilities / Current liabilities	_		_	408	258	
Forward Freight	Derivative liabilities / Current liabilities	_		_	174	156	
Bunker Fuel	Derivative liabilities / Non-current liabilities	_		_	116	_	
Interest Rate	Derivative liabilities / Non-current liabilities	_		_	1,280	_	
	Total Derivatives	\$ 153	\$	7,027	\$ 1,978	\$ 414	

	Amount of Gain/(Loss) Recognized on Derivatives Year ended December 31,					
	2019		2020		2021	
Forward Freight	\$ —	\$	(174)	\$	(3,227)	
Foreign Currency	_		99		(99)	
Interest Rate Contracts	_		(1,379)		6,474	
Bunker Fuel Contracts	(121)		151		(960)	
Net Gain/(Loss) Recognized	\$ (121)	\$	(1,303)	\$	2,188	

The gain or loss is recognized in the consolidated statement of operations and is presented in Other (Expense)/Income – Gain/ (Loss) on derivatives.

The Company's interest rate derivative instruments are pay-fixed, receive-variable interest rate swaps based on the USD LIBOR swap rate. The fair value of the interest rate swaps is determined using a discounted cash flow approach based on expected forward LIBOR swap yield curves and take into account the credit risk of the counterparty financial institutions. LIBOR swap rates are observable at commonly quoted intervals for the full terms of the swaps and therefore are considered Level 2 items in accordance with the fair value hierarchy. Differences in prices are observable at commonly quoted intervals for the swaps and therefore are considered Level 2 items of the swaps and therefore are considered Level 2 items in accordance with the fair value hierarchy.

The Company's foreign exchange forward derivative instruments are agreements entered into with a bank to exchange, at a specified future date, currencies of different countries at a specific rate. The fair value of the foreign exchange forward derivative instruments is determined using mid-rates based on available market rates at the time of the valuation and take into account the credit risk of the counterparty financial institutions. Foreign exchange prices are observable at commonly quoted intervals for the full terms of the foreign exchange forward derivative instruments and therefore are considered Level 2 items in accordance with the fair value hierarchy.

The Company's FFA derivative instruments were receive-fixed, pay-variable swaps based on the earnings of the Panamax class dry bulk vessels as published by the Baltic Exchange. The fair value of the FFA derivatives is determined using a discounted cash flow approach based on the market rate of such earnings at the time of such valuation and take into account the credit risk of the counterparty financial institutions. Differences in prices are observable at commonly quoted intervals for the full terms of the FFAs and therefore are considered Level 2 items in accordance with the fair value hierarchy.

The Company's bunker fuel derivative instruments were receive-fixed, pay-variable swaps based on the difference in price between various categories of bunker fuels. The fair value of the bunker fuel swaps is determined using a discounted cash flow approach based on the difference on the market rate of each bunker fuel price at the time of such valuation and take into account the credit risk of the counterparty financial institutions. Differences in prices are observable at commonly quoted intervals for the full terms of the swaps and therefore are considered Level 2 items in accordance with the fair value hierarchy.

The following table summarizes the valuation of the Company's financial instruments as of December 31, 2020 and December 31, 2021.

Derivative instruments – asset position Derivative instruments – liability position

15. Accrued Liabilities

Accrued liabilities are comprised of the following:

	December 31,					
		2020		2021		
Interest on long-term debt	\$	837	\$	420		
Vessels' operating and voyage expenses		3,385		2,824		
Commissions		195		315		
Interest on derivatives and other finance expenses		145		1,600		
General and administrative expenses		101		212		
Total	\$	4,663	\$	5,371		

16. Future Minimum Time Charter Revenue

The future minimum time charter revenue, net of commissions, based on vessels committed to non-cancellable time charter contracts (including fixture recaps) as of December 31, 2021, is as follows:

Dece	ember 31,	
2022	\$	142,091
2023		73,240
2024		66,564
2025		35,800
2026		9,227
Thereafter		40,524
Total	\$	367,446

Revenues from time charters are not generally received when a vessel is off-hire, including time required for normal periodic maintenance. In arriving at the minimum future charter revenues, an estimated off-hire time has been deducted, although such estimate may not be reflective of the actual off-hire in the future.

17. General and Administrative Expenses

General and administrative expenses include management fees payable to our Managers and costs in relation to the administration of our company. General and administrative expenses for the years ended December 31, 2019, December 31, 2020 and December 31, 2021 were as follows:

	December 31,					
		2019		2020		2021
Management fees – related parties	\$	18,050	\$	18,884	\$	19,221
Professional fees (legal and accounting)		720		832		854
Directors fees and expenses		468		644		759
Listing fees and expenses		97		93		101
Miscellaneous		1,304		1,049		1,563
Total	\$	20,639	\$	21,502	\$	22,498

18. Unearned Revenue /Accrued Revenue

Unearned Revenue represents cash received in advance of it being earned, whereas Accrued Revenue represents revenue earned prior to cash being received. Revenue is recognized as earned on a straight-line basis at their average rates when charter agreements provide for varying annual charter rates over their term. Total Unearned Revenue/Accrued Revenue during the periods presented is as follows:

Significant Other Observable Inputs (Level 2)						
Decer	mber 31, 2020	D	ecember 31, 2021			
\$	153	\$	7,027			
	1,978		414			



	December 31,					
		2020		2021		
Unearned Revenue						
Cash received in advance of service provided – Current liability	\$	4,687	\$	7,040		
Deferred revenue resulting from varying charter rates – Current liability		1,536		3,974		
Deferred revenue resulting from varying charter rates – Non-Current liability		3,536		7,989		
Total Unearned Revenue	\$	9,759	\$	19,003		
Accrued Revenue						
Resulting from varying charter rates – Current asset		557		665		
Resulting from varying charter rates – Non-Current asset		75		282		
Total Accrued Revenue	\$	632	\$	947		

19. Gain on Sale of Assets

Gain on Sale of Assets represents net gains from the sale of seven vessels concluded during the year ended December 31, 2021. Summary of the transactions is presented in the table below.

				Years E	Years Ended December 31,				
			2019	20	20	2021			
Gain on sale of assets			—		— \$	11,579			
Vessel name	Туре	Built	Gross sale price	Gain/(loss)	Delivery t	o new owners			
Paraskevi	Panamax	2003	7,300	(551)		April 2021			
Vassos	Panamax	2004	8,650	(1,074)		May 2021			
Pedhoulas Builder	Kamsarmax	2012	22,500	(1,775)		June 2021			
Pedhoulas Farmer	Kamsarmax	2012	22,000	189	Sep	tember 2021			
Maria	Panamax	2003	12,000	3,843	Sep	tember 2021			
Koulitsa	Panamax	2003	13,600	5,748	No	vember 2021			
Pedhoulas Fighter	Kamsarmax	2012	23,700	5,199	No	vember 2021			
Total				11,579					

No vessels were sold during the years ended December 31, 2019 and December 31, 2020.

20. Early redelivery (cost)/income

Early redelivery income of \$7,470 for the year ended December 31, 2021 mainly relates to the cash compensation of \$7,990 less accrued revenue of \$435, received by the Company for the early termination requested by the charterer of the period time charter of the vessel Lake Despina, which was contractually due to expire in January 2024.

21. Dividends

During 2019, the Company declared and paid four quarterly consecutive dividends of \$0.50 per share of Series C Preferred Shares, totaling \$4,600 and four quarterly consecutive dividends of \$0.50 per share of Series D Preferred Shares, totaling \$6,400, respectively.

During 2020, the Company declared and paid four quarterly consecutive dividends of \$0.50 per share of Series C Preferred Shares, totaling \$4,596, and four quarterly consecutive dividends of \$0.50 per share of Series D Preferred Shares, totaling \$6,393.

During 2021, the Company declared and paid four quarterly consecutive dividends of \$0.50 per share of Series C Preferred Shares, totaling \$4,595, and four quarterly consecutive dividends of \$0.50 per share of Series D Preferred Shares, totaling \$6,390.

During 2019, the Company's subsidiary Pinewood declared and paid preferred dividends totaling JPY54,719,550.00 equivalent to \$500 comprising of dividend of JPY134,924.92 per share equivalent to \$1,217.40 per share of Series A Preferred Shares for the period March 31, 2019, followed by a dividend of JPY136,424.08 per share equivalent to \$1,234.68 per share of Series A Preferred Shares for the quarter ended June 30, 2019, and followed by a dividend of JPY137,923.25 per share equivalent to \$1,281.22 per share of Series A Preferred Shares for the quarter ended September 30, 2019. In addition, during 2019, Pinewood declared a dividend of JPY137,923.25 per share equivalent of \$1,269.45 per share of Series A Preferred Shares for the quarter ended December 31, 2019, included under the caption "Mezzanine Equity" in the consolidated balance sheets, which was paid in January 2020.

During 2020, Pinewood declared and paid preferred dividends totaling JPY54,719,550.00 equivalent to \$512 comprising of a dividend of JPY136,051.34 per share equivalent to \$1,243.12 per share of Series A Preferred Shares for the quarter ended March 31, 2020, followed by a dividend of JPY136,051.34 per share equivalent to \$1,272.39 per share of Series A

Preferred Shares for the quarter ended June 30, 2020 and followed by one dividend of JPY137,546.41 per share equivalent to \$1,294.87 per share of Series A Preferred Shares for the quarter ended September 30, 2020. In addition during 2020, Pinewood declared a dividend of JPY137,546.41 per share equivalent to \$1,311.62 per share of Series A Preferred Shares for the quarter ended December 31, 2020, included under the caption "Mezzanine Equity" in the consolidated balance sheets, which was paid in January 2021.

During February 2021, Pinewood delivered a notice of redemption for all issued and outstanding Series A Preferred Shares, recorded as mezzanine equity (the "Mezzanine Equity"). Pinewood declared and paid a final preferred dividend totaling JPY8,395,328.00 equivalent to \$79 comprising of a final dividend of JPY83,953.28 per share equivalent to \$791.23 per share of Series A Preferred Shares for the period from January 1, 2021 to February 25, 2021.

22. Earnings Per Share

Diluted earnings per share are the same as basic earnings per share. There are no other potentially dilutive shares. The computation of basic earnings per share is presented as follows:

	December 31,					
		2019		2020		2021
Net income/(loss)	\$	16,038	\$	(12,905)	\$	174,348
Less preferred dividend attributable to preferred shareholders		11,498		11,500		11,064
Less Mezzanine equity measurement		199		908		(271)
Net income/(loss) available to common shareholders		4,341		(25,313)		163,555
Weighted average number of shares, basic and diluted	10	1,686,312	10	02,617,944	11	13,716,354
Earnings/(loss) per share in U.S. Dollars, basic and diluted		0.04		(0.25)		1.44

23. Subsequent Events

(a) Dividend declaration: On January 6, 2022, the board of directors declared a dividend of \$0.50 per share of all classes of preferred shares, totaling \$2,746, payable to all shareholders of record as of January 21, 2022, which was paid on February 1, 2022.

(b) Vessel purchase: In January 2022, Staloudi entered into a MoA with an unrelated third party, for the purchase of the secondhand vessel Maria at a price of \$33,800. The vessel was delivered to the Company in February 2022.

(c) Interest rate derivatives: In January 2022, the Company terminated certain interest rate derivative contracts that were due to mature in 2025 and 2026 with an aggregate notional amount of \$240,000 and received an aggregate payment of \$8,345. At the same time, the Company entered into certain pay-fixed, receive-variable interest rate derivative contracts commencing in January 2022 and February 2022 and maturing in January 2024 and February 2024 for an aggregate notional amount of \$240,000, at an average fixed rate of 1.346%. In February 2022, the Company terminated all outstanding interest rate derivative contracts with an aggregate notional amount of \$300,000 and received an aggregate payment of \$2,782.

(d) Bond issuance: In February 2022, Safe Bulkers Participations successfully completed a public offer in Greece of \in 100,000,000 of an unsecured bond that was admitted for trading in the Athens Exchange under the ticker symbol SBB1. The Bond is guaranteed by the Company, is non-amortising, matures in February 2027, carries a coupon of 2.95% payable semi-annually and contains covenants in line with our existing credit facilities. It may be redeemed early by the Company in part or in full after February 2024, subject to the payment of a premium ranging from 1.5% to 0.5% of the redeemed amount depending on the timing of the redemption. The net proceeds of the offering are intended to be used for the acquisition of vessels, redemption of preferred shares, repayment of debt and/or general corporate purposes. Refer also to Note 3D.

(e) Dividend declaration: On March 4, 2022, the board of directors declared a dividend of \$0.05 per share of common stock, totaling \$6,082 payable to all shareholders of record as of March 21, 2022, which was paid on March 28, 2022.

(f) Conflict in Ukraine: As a result of the recent conflict between Russia and Ukraine which commenced in February 2022, Switzerland, the US, the EU, the UK and others have announced unprecedented levels of sanctions and other measures against Russia and certain Russian entities and nationals. The Company intends on complying with these requirements and addressing their potential consequences. While the Company does not have any Ukrainian or Russian crew, the Company's vessels currently do not sail in the Black Sea and the Company otherwise conducts limited operations in Russia and Ukraine, the extent to which this will impact the Company's future results of operations and financial condition will depend on future developments, which are highly uncertain and cannot be predicted. Accordingly, an estimate of the impact cannot be made at this time.

(g) Redemption of Series C Preferred Shares: On March 30, 2022, the Company issued a notice of redemption of 1,492,554 of the outstanding Series C Preferred Shares. The redemption is scheduled to be completed on April 29, 2022, at a redemption price of \$25.00 per Series C Preferred Share plus all accumulated and unpaid dividends to, but excluding, the redemption date, in the aggregate amount of \$38.4 million.



Board of Directors and Management

Polys Hajioannou Chief Executive Officer, Chairman and Director

Dr. Loukas Barmparis President, Secretary and Director

Konstantinos Adamopoulos Chief Financial Officer, Treasurer and Director

Ioannis Foteinos Chief Operating Officer and Director

Frank Sica Director

Ole Wikborg Director

Christos Megalou Director

Principal Executive office

Safe Bulkers, Inc. Apt. D11, Les Acanthes 6, Avenue des Citronniers MC98000, Monaco

Contact Details

Tel: +30 2 111 888-400 +357 25 887-200 E-mail: directors@safebulkers.com

Website

Information about Safe Bulkers' fleet, as well as corporate investor information, press releases, stock quotes, and SEC filings may be obtained through our website at www.safebulkers.com

Transfer Agent and Registrar

American Stock Transfer & Trust Company 6201 15th Avenue, Brooklyn, NY 11219 Tel: +1 (718) 9218210

Legal Counsel - Capital Markets

Cadwalader, Wickersham & Taft 200 Liberty Street New York, NY 10281 Tel: +1 (212) 504 6000

Legal Counsel - Shipping

Norton Rose Fulbright LLP Building K1 1 Palea Leoforos Posidonos & 3 Moraitini street 175 64 Paleo Faliro ,Greece Tel: +30 (210) 947-5300

Independent Auditors

Deloitte Certified Public Accountants S.A. Fragoklissias 3a & Granikou str., Marousi 151 25 Athens, Greece Tel: + 30 (210) 678-1100

Investor Relations/Media Contact

Nicolas Bornozis, President Capital Link, Inc. 230 Park Avenue, Suite 1536 New York, N.Y. 10169 Tel.: (212) 661-7566 Fax: (212) 661-7526 E-Mail: safebulkers@capitallink.com

THIS PAGE INTENTIONALLY LEFT BLANK

Safebulkers

-30

Corporate directory



Stock Listing

Safe Bulkers' common stock is traded on the New York Stock Exchange under the ticker symbol "SB".



Principal Executive office Apt. D11, Les Acanthes 6, Avenue des Citronniers MC98000, Monaco

www. safebulkers.com

This annual report is printed on HOLMENBOOK paper 80gr and complies to the following certifications. SS 627750 AND EN 16001 are the Swedish and European standards for the introduction of energy management systems. FSC° – Forest Stewardship Council® is a system for the certification of forestry that is supported by several environmental organisations. PEFC – Programme for the Endorsement of Forest Certification schemes is an international system for forest certification.

